

PARTS CATALOG

Uptime Delivered 800.842.7285





💦 FLEET PARTS

At Wheeler Fleet Solutions, we are driven to deliver exceptional parts value, product knowledge and marketleading customer service. Our team members have decades of experience helping fleet managers, technicians and independent shop owners find the perfect parts solution. Wheeler actively manages over 700 parts suppliers for medium and heavy-duty vehicles. We select the best parts and buy from OEMs, Tier 1 and aftermarket manufacturers, so you buy from one source with confidence.

IN∨ENTORY MANAGEMENT

Wheeler Fleet Solutions offers a comprehensive fleet parts management system, Wheeler PLUS, that guarantees the rights parts are always on your shelf. Wheeler PLUS is an intuitive system designed to limit keystrokes for technicians and provide impactful analytics to managers. Wheeler PLUS will improve shop efficiency, lower your parts' spending, consolidate invoicing and improve vehicle uptime. Wheeler PLUS can be customized to fit your company's specific needs better than any big box solution and integrates seamlessly with dozens of accounting or fleet management systems. Invest in your business, not your inventory, with Wheeler PLUS.





Uptime Delivered

Wheeler Fleet Solutions is a solution-driven partner with a 60-year history of fleet support. Each day, over 400,000 vehicles rely on Wheeler Fleet Solutions' parts and system to keep their vehicles moving and their businesses running. From vocational vehicles to last mile delivery to our armed services, Wheeler has a solution for you, and that's Uptime, Delivered.

TABLE OF CONTENTS

SUSPENSION

FRONT SUSPENSION - STRUT AND CRADLE	1 - 2
FRONT CROSSMEMBER	3 - 4
REAR SUSPENSION COMPONENTS	5 - 6

DRIVELINE

FRONT AXLE DRIVE SHAFTS	7
INTERMEDIATE SHAFT	8

BRAKES

FRONT BRAKE ASSEMBLY	9 - 10
REAR BRAKE ASSEMBLY	11 - 12
POWER BRAKE BOOSTER ASSEMBLY	13 -14
MASTER CYLINDER	15
HYDRAULIC CONTROL UNIT [HCU] MODULE	16
FRONT BRAKE LINES AND HOSES	17
REAR BRAKE LINES AND HOSES	18
BRAKE PEDAL ASSEMBLY	19
PARKING BRAKE LEVER AND COMPONENTS	20
REAR DISK PARKING BRAKE ASSEMBLY	21 - 22
PARKING BRAKE LEVER AND CABLE ASSEMBLY	23 - 24

ENGINE COOLING

RADIATOR ASSEMBLY	25 - 26
RADIATOR SHIELD	27
RADIATOR SUPPORT	28
WATER PUMP ASSEMBLY	29
THERMOSTAT ASSEMBLY	30
ENGINE COOLANT RECOVERY BOTTLE ASSEMBLY	31 - 32
PULLEY ASSEMBLY	33
DRIVE BELT	34
TRANSMISSION OIL COOLER ASSEMBLY	35-36

ELECTRICAL

STARTER ASSEMBLY	37
ALTERNATOR ASSEMBLY	38
FRONT WIPER SYSTEM	39
FRONT WASHER SYSTEM	40
ENGINE CONTROLLER MODULE (ECM)	41
BODY CONTROL MODULE	42
BODY MODULES	43
BRAKES, SUSPENSION AND STEERING MODULES	44
RECEIVERS, KEYS, AND KEY FOBS	45 - 46
POWER DISTRIBUTION - CENTER	47 - 48
ENGINE SENSORS	49
OXYGEN SENSORS	50
BRAKE SENSORS	51
DRIVELINE SENSORS	52
BODY SENSORS	53 - 54

ELECTRICAL

INSTRUMENT PANEL SWITCHES	55
DOORS, MIRRORS AND LIFTGATE SWITCHES	55
BODY SWITCH	56
STEERING COLUMN AND WHEEL SWITCHES	57
HORNS	58
HEATER AND AIR CONDITIONING SWITCHES	58
BATTERY TRAY AND SUPPORT	59 - 60
BATTERY WIRING	61 - 62
FRONT LAMP ASSEMBLY	63 - 64
REAR LAMP ASSEMBLY	65 - 66
INTERIOR LAMP ASSEMBLY	67
ROOF MARKER LAMP ASSEMBLY	67
OUTSIDE MIRROR ASSEMBLY	68
ENGINE WIRING - 3.6L	69
GROUND STRAP	70
INSTRUMENT PANEL WIRING	70
HEADLAMP TO DASH WIRING	71 - 72
BODY WIRING	73
OPTIONAL CAB BODY WIRING	74
CHASSIS AND UNDERBODY WIRING	75
FRONT DOOR WIRING	76
REAR DOOR WIRING	76
SIDE DOOR AND LIFTGATE WIRING	77
SEAT WIRING	77
MISCELLANEOUS CLIPS, INSULATORS, PLUGS AND STRAPS	78
MISCELLANEOUS SCREWS, BOLTS, NUTS, WASHERS AND FASTENERS	79
MISCELLANEOUS DOOR FASTENERS	79
PASSENGER COMPARTMENT AND BODY HARNESS FASTENERS	80
SPARK PLUGS, IGNITION WIRES, IGNITION COIL AND CAPACITORS	81
INSTRUMENT PANEL CLUSTER	82
RADIO	83
ANTENNA	84
SPEAKERS, AMPLIFIERS AND SUB WOOFERS	85
REAR VIEW CAMERA SYSTEM	86
UCONNECT MEDIA AND CHARGING CENTERS	86

ENGINE COMPONENTS

ENGINE ASSEMBLY	87
ENGINE GASKETS/INSTALL KITS	88
CYLINDER HEAD COVERS	89 - 90
CYLINDER HEADS	91 - 92
CYLINDER BLOCK AND HARDWARE	93 - 94
CRANKSHAFT ASSEMBLY	95 - 96
CAMSHAFT AND VALVETRAIN ASSEMBLY	97 - 98
PISTON ASSEMBLY	99 - 100
TIMING CASE COVER	101 - 102

TABLE OF CONTENTS

ENGINE COMPONENTS

TIMING SYSTEM	103 - 104
ENGINE OIL PUMP	105
OIL FILTER, ADAPTER, COOLER AND SPLASHGUARD	106
OIL PAN, LEVEL INDICATOR AND COMPONENTS	107 - 108
INTAKE MANIFOLD	109
LOWER INTAKE MANIFOLD	110
CRANKCASE VENTILATION	111 - 112
LEFT SIDE ENGINE MOUNTING	113
RIGHT SIDE ENGINE MOUNTING	114
REAR ENGINE MOUNTING	115 - 116
FRONT AIR BAGS	117
AIR BAG MODULES AND IMPACT SENSORS	118

SAFETY COMPONENTS

FRONT AIR BAGS	117
AIR BAG MODULES AND IMPACT SENSORS	118
FIRST ROW SEAT BELTS	119 - 120

EXHAUST

EXHAUST SYSTEM	121 - 122
EXHAUST SYSTEM HEAT SHIELD	123 - 124
FRAME, BUMPER AND FASCIA	
FRONT FRAME ASSEMBLY	125 - 126
REAR FRAME	127 - 128
FRONT FASCIA	129 - 130
REAR FASCIA	131 - 132
UNDERBODY SHIELDS AND PLATES	133 - 134

FUEL SYSTEMS

FUEL TANK ASSEMBLY	135 - 136
FUEL TANK FILLER TUBE ASSEMBLY	137 - 138
REAR FUEL LINES/TUBES	139 - 140
FUEL RAIL AND INJECTORS	141
FUEL PUMP MODULE	142
AIR CLEANER	143 - 144
THROTTLE BODY ASSEMBLY	145
ACCELERATOR PEDAL ASSEMBLY	146

STEERING

STEERING WHEEL ASSEMBLY	147
STEERING COLUMN ASSEMBLY	148
STEERING GEAR, RACK AND PINION	149 - 150
POWER STEERING PUMP	151
POWER STEERING RESERVOIR	152
POWER STEERING HOSES	153 - 154

TRANSMISSION COMPONENTS

TRANSMISSION / TRANSAXLE ASSEMBLY	155 - 156
TRANSMISSION / TRANSAXLE CASE	157
SENSORS, SWITCHES AND VENTS	158
EXTENSIONS AND ADAPTORS	159
OIL FILL TUBE ASSEMBLY	160
OIL PAN, COVER AND COMPONENTS	161
TRANSMISSION FILTERS	162
OIL PUMP ASSEMBLY	163 - 164
GEARSHIFT CONTROLS	165
GEARSHIFT LEVER, CABLE AND BRACKET	165 - 166

WHEEL COMPONENTS

TIRE MONITORING SYSTEM	167
WHEELS, WHEEL COVERS AND HARDWARE	168

AIR CONDITIONERS AND HEATERS

HVAC ASSEMBLY	169 - 170
HEATER PLUMBING	171 - 172
A/C PLUMBING	173 - 174
A/C AND HEATER CONTROLS	175
A/C COMPRESSOR AND MOUNTING	176
FRONT AIR DUCT ASSEMBLY	177
EXHAUSTER ASSEMBLY	178
VACUUM CANISTER AND LEAK DETECTION PUMP	179
EMISSION CONTROL VACUUM HARNESS	180

GLASS

FRONT WINDSHIELD GLASS	181
REAR WINDSHIELD GLASS	182
INSIDE REARVIEW MIRROR	183
FRONT DOOR GLASS	184

TABLE OF CONTENTS

DOORS AND COMPONENTS

FRONT DOOR SHELL AND HINGES	185 - 186
FRONT DOOR AND HARDWARE	187 - 188
SLIDING DOOR SHELL AND HINGES	189 - 190
REAR CARGO DOOR SHELL AND HINGES	191 - 192
REAR LEFT CARGO DOOR AND HARDWARE	193 - 194
REAR RIGHT CARGO DOOR AND HARDWARE	195 - 196
SIDE MIRROR ASSEMBLY	197 - 198
SLIDING DOOR AND HARDWARE COMPONENTS	199
FRONT DOOR WEATHERSTRIPS	200
SLIDING DOOR WEATHERSTRIPS	201
REAR DOOR WEATHERSTRIPS	202

EXTERIOR MOLDINGS

SIDE BODY MOLDING ASSEMBLY	203 - 204
SPLASH SHIELDS	205
GRILLE ASSEMBLY	206

INTERIOR TRIM

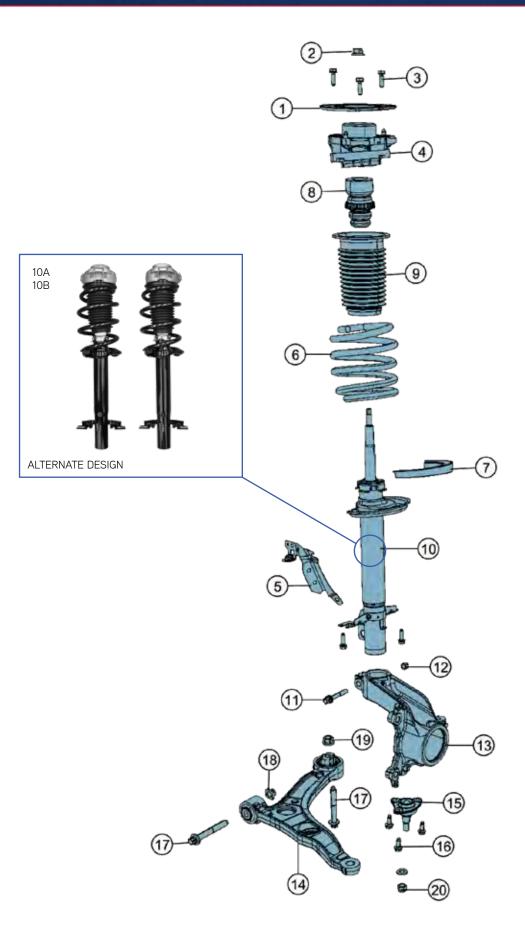
HEADLINERS AND VISORS	201 - 208
INTERIOR MOLDINGS AND PILLARS	209 - 210
D PILLAR TRIM	211
SLIDING DOOR AND HARDWARE	212
CARPET ASSEMBLY	213 - 214
UPPER FRONT DOOR TRIM PANELS	215 - 216
LOWER FRONT DOOR TRIM PANELS	217
SLIDING DOOR INTERIOR COMPONENTS	218
REAR CARGO DOOR TRIM PANELS	219
DRIVERS BUCKET SEAT ASSEMBLY	220
ADJUSTERS, RECLINERS, SHIELDS AND RISERS	221 - 222
OVERHEAD CONSOLE	223
INSTRUMENT PANEL STRUCTURE	224
UPPER INSTRUMENT PANEL	225 - 226
LOWER INSTRUMENT PANEL	227 - 228

BODY SHEET METAL

FRONT FLOOR PAN ASSEMBLY229 - 230REAR FLOOR PAN ASSEMBLY231 - 232UNDERBODY SHIELDS AND SKID PLATES233PLUGS234FRONT FENDER ASSEMBLY235 - 236HOOD ASSEMBLY237 - 238COWL AND DASH PANEL ASSEMBLY239 - 240LEFT SIDE COMPLETE APERTURE PANEL STRUCTURE243 - 244WHEEL BASE SHEET METAL245 - 246REAR CARGO OPENING247 - 248FRONT APERTURE PANEL249 - 250FUEL FILLER HOUSING AND DOOR ASSEMBLY251ROOF PANEL ASSEMBLY252		
UNDERBODY SHIELDS AND SKID PLATES233PLUGS234FRONT FENDER ASSEMBLY235 - 236HOOD ASSEMBLY237 - 238COWL AND DASH PANEL ASSEMBLY239 - 240LEFT SIDE COMPLETE APERTURE PANEL STRUCTURE241 - 242RIGHT SIDE COMPLETE APERTURE PANEL STRUCTURE243 - 244WHEEL BASE SHEET METAL245 - 246REAR CARGO OPENING247 - 248FRONT APERTURE PANEL249 - 250FUEL FILLER HOUSING AND DOOR ASSEMBLY251	FRONT FLOOR PAN ASSEMBLY	229 - 230
PLUGS234PRONT FENDER ASSEMBLY235 - 236HOOD ASSEMBLY237 - 238COWL AND DASH PANEL ASSEMBLY239 - 240LEFT SIDE COMPLETE APERTURE PANEL STRUCTURE241 - 242RIGHT SIDE COMPLETE APERTURE PANEL STRUCTURE243 - 244WHEEL BASE SHEET METAL245 - 246REAR CARGO OPENING247 - 248FRONT APERTURE PANEL249 - 250FUEL FILLER HOUSING AND DOOR ASSEMBLY251	REAR FLOOR PAN ASSEMBLY	231 - 232
FRONT FENDER ASSEMBLY235 - 236HOOD ASSEMBLY237 - 238COWL AND DASH PANEL ASSEMBLY239 - 240LEFT SIDE COMPLETE APERTURE PANEL STRUCTURE241 - 242RIGHT SIDE COMPLETE APERTURE PANEL STRUCTURE243 - 244WHEEL BASE SHEET METAL245 - 246REAR CARGO OPENING247 - 248FRONT APERTURE PANEL249 - 250FUEL FILLER HOUSING AND DOOR ASSEMBLY251	UNDERBODY SHIELDS AND SKID PLATES	233
HOOD ASSEMBLY237 - 238COWL AND DASH PANEL ASSEMBLY239 - 240LEFT SIDE COMPLETE APERTURE PANEL STRUCTURE241 - 242RIGHT SIDE COMPLETE APERTURE PANEL STRUCTURE243 - 244WHEEL BASE SHEET METAL245 - 246REAR CARGO OPENING247 - 248FRONT APERTURE PANEL249 - 250FUEL FILLER HOUSING AND DOOR ASSEMBLY251	PLUGS	234
COWL AND DASH PANEL ASSEMBLY239 - 240LEFT SIDE COMPLETE APERTURE PANEL STRUCTURE241 - 242RIGHT SIDE COMPLETE APERTURE PANEL STRUCTURE243 - 244WHEEL BASE SHEET METAL245 - 246REAR CARGO OPENING247 - 248FRONT APERTURE PANEL249 - 250FUEL FILLER HOUSING AND DOOR ASSEMBLY251	FRONT FENDER ASSEMBLY	235 - 236
LEFT SIDE COMPLETE APERTURE PANEL STRUCTURE241 - 242RIGHT SIDE COMPLETE APERTURE PANEL STRUCTURE243 - 244WHEEL BASE SHEET METAL245 - 246REAR CARGO OPENING247 - 248FRONT APERTURE PANEL249 - 250FUEL FILLER HOUSING AND DOOR ASSEMBLY251	HOOD ASSEMBLY	237 - 238
RIGHT SIDE COMPLETE APERTURE PANEL STRUCTURE243 - 244WHEEL BASE SHEET METAL245 - 246REAR CARGO OPENING247 - 248FRONT APERTURE PANEL249 - 250FUEL FILLER HOUSING AND DOOR ASSEMBLY251	COWL AND DASH PANEL ASSEMBLY	239 - 240
WHEEL BASE SHEET METAL245 - 246REAR CARGO OPENING247 - 248FRONT APERTURE PANEL249 - 250FUEL FILLER HOUSING AND DOOR ASSEMBLY251	LEFT SIDE COMPLETE APERTURE PANEL STRUCTURE	241 - 242
REAR CARGO OPENING247 - 248FRONT APERTURE PANEL249 - 250FUEL FILLER HOUSING AND DOOR ASSEMBLY251	RIGHT SIDE COMPLETE APERTURE PANEL STRUCTURE	243 - 244
FRONT APERTURE PANEL249 - 250FUEL FILLER HOUSING AND DOOR ASSEMBLY251	WHEEL BASE SHEET METAL	245 - 246
FUEL FILLER HOUSING AND DOOR ASSEMBLY 251	REAR CARGO OPENING	247 - 248
	FRONT APERTURE PANEL	249 - 250
ROOF PANEL ASSEMBLY 252	FUEL FILLER HOUSING AND DOOR ASSEMBLY	251
	ROOF PANEL ASSEMBLY	252

ACCESSORIES

ACCESSIBILITY OPTIONS	235
BACK - UP CAMERA SYSTEM	236



SUSPENSION

FRONT SUSPENSION - STRUT AND CRADLE

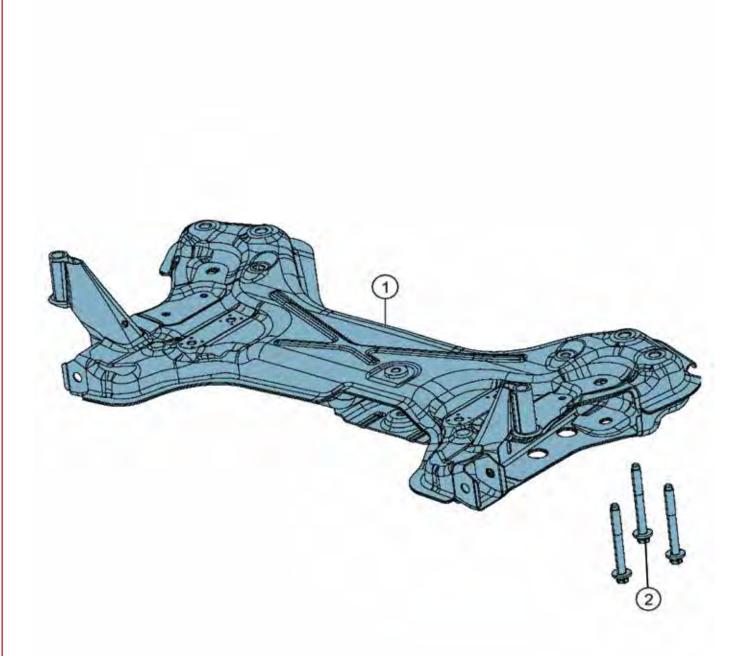
ITEM #	PRODUCT DESCRIPTION	PART NUMBER	QTY NEEDED
	PLATE, SUSPENSION, STRUT MOUNT REINFORCEMENT		
1	LEFT, UPPER	68109700AA	1
	RIGHT, UPPER	68109701AA	1
2	NUT, STRUT MOUNT TO STRUT ROD	6510539AA	2
3	BOLT AND WASHER, HEX HEAD, M10X1.25X35.00	6106109AA	6
	MOUNT, SHOCK UPPER		
4	UPPER, LEFT	68226709AA	1
	UPPER, RIGHT	68226710AA	1
	BRACKET, FENDER MOUNTING		
5	LEFT	68095784AA	1
	RIGHT	68134448AA	1
	SPRING, FRONT COIL		
6	FRONT LEFT AND RIGHT [X84], [ZNA], [ZAA]	68214924AA	1
7	SEAT, SPRING, LOWER	68167899AB	2
8	BUMPER, JOUNCE	68405340AA	2
9	SHIELD, DUST	68167901AB	2
10	STRUT, FRONT SUSPENSION, [X84], [SDB]	68185556AF	2
10A	LEFT READY MOUNT STRUT (OPTIONAL PRE-ASSEMBLED STRUT)	68185556AEL	1
10B	RIGHT READY MOUNT STRUT (OPTIONAL PRE-ASSEMBLED STRUT)	68185556AER	1
11	BOLT, STRUT MOUNTING, FRONT STRUT TO KNUCKLE	68134922AA	2
12	NUT, HEX FLANGE LOCK, M14X2.00	6509871AA	2
	KNUCKLE, FRONT		
13	FRONT, LEFT	68280708AA	1
	FRONT, RIGHT	68280709AA	1
	ARM, LOWER CONTROL, FRONT		
14	FRONT, RIGHT	68157802AB	1
	FRONT, LEFT	68157803AB	1
15	BALL JOINT, FRONT KNUCKLE, RIGHT OR LEFT	68167888AB	2
16	BOLT, HEX HEAD, M12X1.25X30.00, BALL JOINT TO KNUCKLE	6510540AA	6
17	BOLT, M18X1.50X125.00, FRONT LOWER CONTROL ARM TO CROSSMEMBER	68095782AA	4
18	NUT, FLANGE, M18X1.50, FRONT LOWER CONTROL ARM TO CROSSMEMBER (FRONT)	68134531AA	2
19	NUT, FLANGE, M18X1.50, FRONT LOWER CONTROL ARM TO CROSSMEMBER (REAR)	68134490AA	2
20	NUT, HEX LOCK, M16X1.50, FRONT LOWER CONTROL ARM TO BALL JOINT STUD	6106986AA	2

[X84] = FRONT SUSPENSION PARTS MODULE

[ZNA] = SPRING - RIGHT FRONT

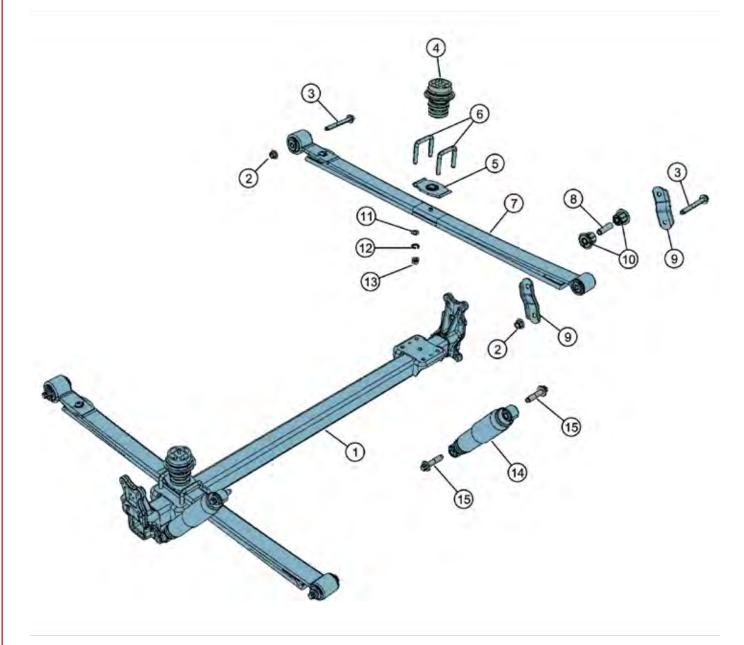
[ZAA] = SPRING - LEFT FRONT

[SDB] = SUSPENSION - HEAVY DUTY



FRONT CROSSMEMBER

ITEM #	PRODUCT DESCRIPTION	PART NUMBER	QTY NEEDED
1	CROSSMEMBER, FRONT SUSPENSION	04725969AG	1
2	BOLT, HEX HEAD, M16X1.50X142.00, FRONT CROSSMEMBER TO BODY	6510539AA	6



REAR SUSPENSION

ITEM #	PRODUCT DESCRIPTION	PART NUMBER	QTY NEEDED
1	AXLE ASSEMBLY, REAR, [Z1C] OR [Z2E] OR [Z3G] OR [Z5C] OR [Z5B], [X85], [DRC]	68293903AA	1
2	NUT, HEX FLANGE, M16X1.50	06511689AA	1
3	BOLT, HEX HEAD, M16X1.50X142.00	68095781AA	6
4	BUMPER, JOUNCE	68157773AB	2
5	PLATE, SPRING U-BOLT, UPPER	68109647AB	2
6	U-BOLT	68100645AA	4
	SPRING, REAR LEAF		
7	SPRING, REAR LEAF, [ZSR]	68188872AE	1
	SPRING, REAR LEAF, [ZDR]	68188872AE	1
	BUSHING, SPRING		
8	BUSHING, SPRING, [ZSR]	68334682AA	1
	BUSHING, SPRING, [ZDR]	68334682AA	1
9	SHACKLE, SPRING	68206756AC	4
	BUSHING, SPRING		
10	BUSHING, SPRING, [ZSR]	68239502AA	1
	BUSHING, SPRING, [ZDR]	68239502AA	1
11	WASHER, CONED, M14	06107006AA	8
12	WASHER, FLAT, M14	06107007AA	8
13	NUT, HEX, M14X1.50	68168050AA	8
14	SHOCK ABSORBER, SUSPENSION, REAR, [SDB]	68157782AF	2
15	BOLT, HEX FLANGE HEAD, M16X1.50X70.00	06511824AA	4

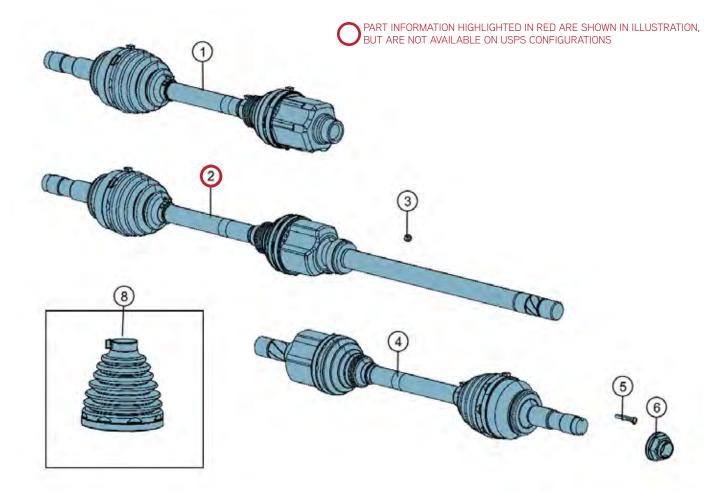
[DRC] = STANDARD WIDTH REAR AXLE

[SDB] = SUSPENSION - HEAVY DUTY

[X85] = REAR SUSPENSION PARTS MODULE

- [ZDR] = SPRING LEFT REAR
- [Z1C] = GVW RATING 8550#
- [**Z2E**] = GVW RATING 8900#
- [**Z3G**] = GVW RATING 9350#
- [**Z5C**] = GVW RATING 3750KG
- [**Z5B] =** GVW RATING 3500KG
- [ZSR] = SPRING RIGHT REAR

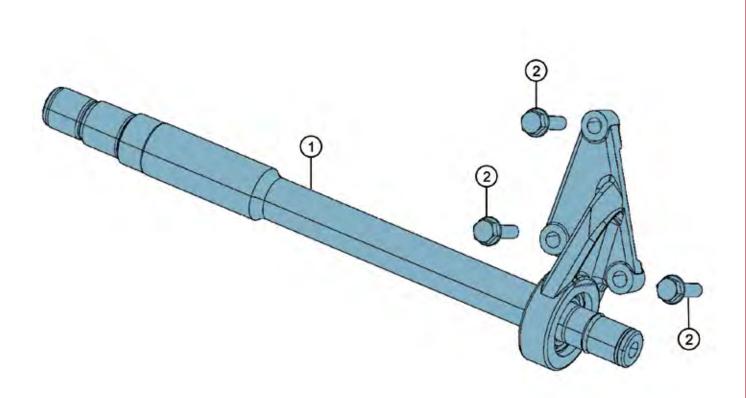
DRIVELINE



FRONT AXLE DRIVE SHAFTS

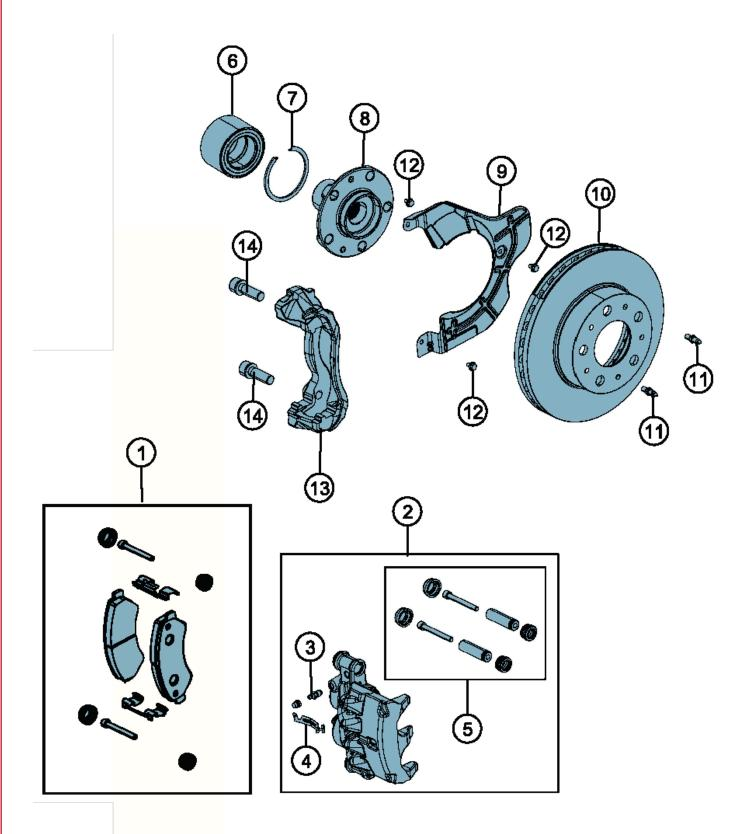
ITEM #	PRODUCT DESCRIPTION	PART NUMBER	QTY NEEDED
1	SHAFT, AXLE HALF	68159666AA	1
2	SHAFT, AXLE HALF (REFERENCE ONLY)		
3	NUT, HEX LOCK, M7X1.00, INTERMEDIATE SHAFT BRACKET TO HALFSHAFT	06510618AA	2
4	SHAFT, AXLE HALF, LEFT	68159667AA	1
5	STUD, INTERMEDIATE SHAFT BRACKET TO HALFSHAFT	68135205AA	2
6	NUT	06510636AA	2
8	BOOT KIT, HALF SHAFT, OUTER	68173890AA	1

DRIVELINE



INTERMEDIATE SHAFT

ITEM #	PRODUCT DESCRIPTION	PART NUMBER	QTY NEEDED
1	SHAFT, INTERMEDIATE	68066178AA	1
2	BOLT, HEX FLANGE HEAD, M10X1.50X40.00, MOUNTING, INTERMEDIATE SHAFT TO BLOCK	06104218AA	3



FRONT BRAKE ASSEMBLY

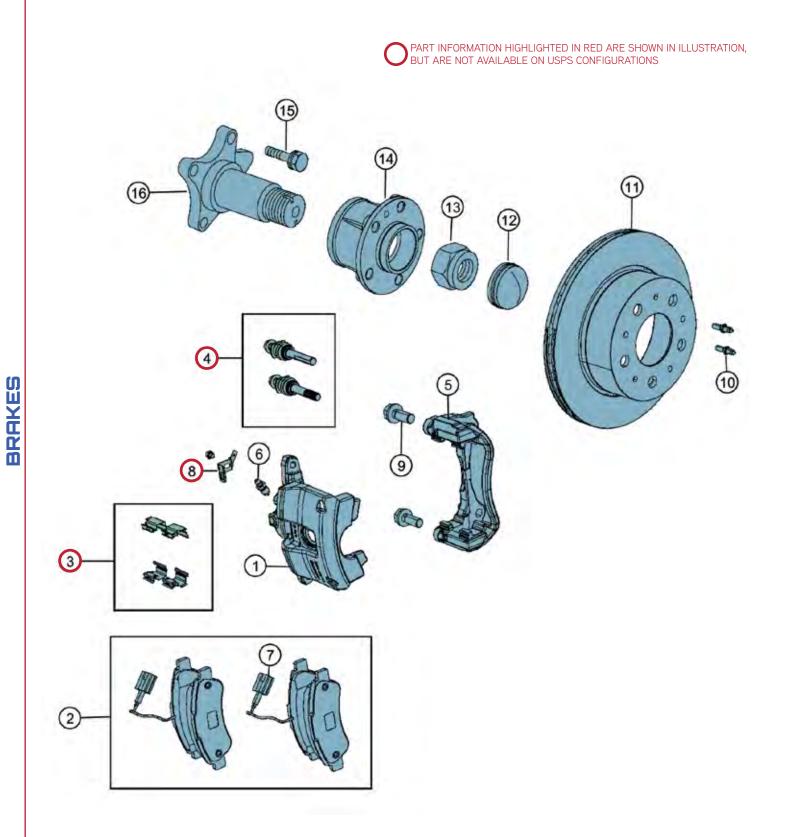
ITEM #	PRODUCT DESCRIPTION	PART NUMBER	QTY NEEDED
1	PAD KIT, FRONT DISC BRAKE, [BR6], [X8X], [BPT]	04726702AA	1
	CALIPER ASSEMBLY, DISC BRAKE, FRONT		
2	CALIPER ASSEMBLY, DISC BRAKE, FRONT, RIGHT, [BR6], [X8X], [BPT]	68167891AE	1
	CALIPER ASSEMBLY, DISC BRAKE, FRONT, LEFT, [BR6], [X8X], [BPT]	68167896AE	1
3	SCREW, BLEEDER, [BR6], [X85], [BPT]	68133196AA	1
4	RETAINER, [BR6], [X85], [BPT]	68269714AA	1
5	CLIP, RETAINING, INCLUDES CALIPER PINS	06106644AA	1
6	BEARING, WHEEL	68094813AA	2
7	RING, RETAINING	68094810AA	2
8	HUB, WHEEL	68167887AA	1
	SHIELD, SPLASH, FRONT		
10	SHIELD, SPLASH, FRONT, LEFT	68132635AA	1
	SHIELD, SPLASH, FRONT, RIGHT	68132636AA	1
11	ROTOR, BRAKE, FRONT	68195026AB	2
12	STUD, HUB, M8X1.25	06509744AA	2
13	BOLT, HEX FLANGE HEAD, M6X1.00X10.00, DUST SHIELD TO KNUCKLE, [X8X]	06106155AA	3
14	ADAPTER, DISC BRAKE CALIPER, FRONT	68133199AA	1
15	BOLT, BRAKE MOUNTING, CALIPER TO KNUCKLE	68095707AA	4

[BR6] = ANTI-LOCK 4-WHEEL DISC HD BRAKES

[BPT] = HYDRAULIC BRAKE BOOST COMPENSATION

[X8X] = BRAKE & KNUCKLE PARTS MODULE

[X85] = REAR SUSPENSION PARTS MODULE



REAR BRAKE ASSEMBLY

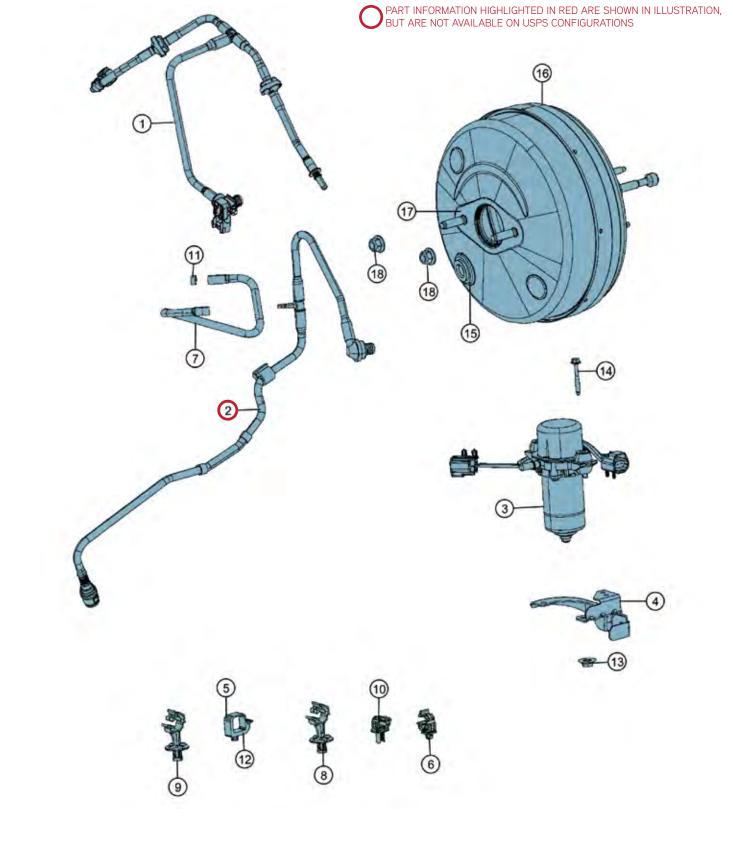
ITEM #	PRODUCT DESCRIPTION	PART NUMBER	QTY NEEDED
	CALIPER ASSEMBLY, DISC BRAKE, REAR		
1	CALIPER ASSEMBLY, DISC BRAKE, REAR, RIGHT, [BR6], [X85], [BPT]	68230092AB	1
	CALIPER ASSEMBLY, DISC BRAKE, REAR, LEFT, [BR6], [X85], [BPT]	68230093AB	1
2	PAD KIT, REAR DISC BRAKE, [BR6], [X85], [BPT]	68289463AA	1
3	SPRING KIT, DISC BRAKE PAD, [BRD], INCLUDED IN PART #68226919AA, (SERVICED IN ASSEMBLY)		
4	PIN KIT, DISC BRAKE		
5	ADAPTER, DISC BRAKE CALIPER, REAR, RIGHT & LEFT, [BR6], [X85], [BPT]	68230096AA	1
6	SCREW, BLEEDER, [BR6], [X85], [BPT]	68133196AA	1
7	RETAINER, [BR6], [X85], [BPT]	68269714AA	1
8	BRACKET, BRAKE SENSOR		
9	BOLT, BRAKE MOUNTING	68095713AA	4
10	STUD	68162648AA	4
	ROTOR, BRAKE, REAR		
11	ROTOR, BRAKE, REAR, MAGNETI MARELLI, [BR6], [X85]	2AMV5534AC	2
	ROTOR, BRAKE, REAR, [BR6], [X85]	68195534AC	2
12	CAP, HUB NUT	68095794AA	2
13	NUT	06510636AA	2
14	HUB AND BEARING, BRAKE	68094829AA	2
15	BOLT AND WASHER, HEX HEAD, M14X1.50X50.00	68095791AA	8
	KNUCKLE, SUSPENSION		
16	KNUCKLE, SUSPENSION, LEFT	68133285AA	1
	KNUCKLE, SUSPENSION, RIGHT	68133286AA	1
17	BEARING SET, DRIVE SHAFT (NOT SHOWN IN DIAGRAM), INCLUDES ITEMS 12, 13 AND 14	68133167AA	2

[BR6] = ANTI-LOCK 4-WHEEL DISC HD BRAKES

[BPT] = HYDRAULIC BRAKE BOOST COMPENSATION

[X8X] = BRAKE & KNUCKLE PARTS MODULE

[X85] = REAR SUSPENSION PARTS MODULE

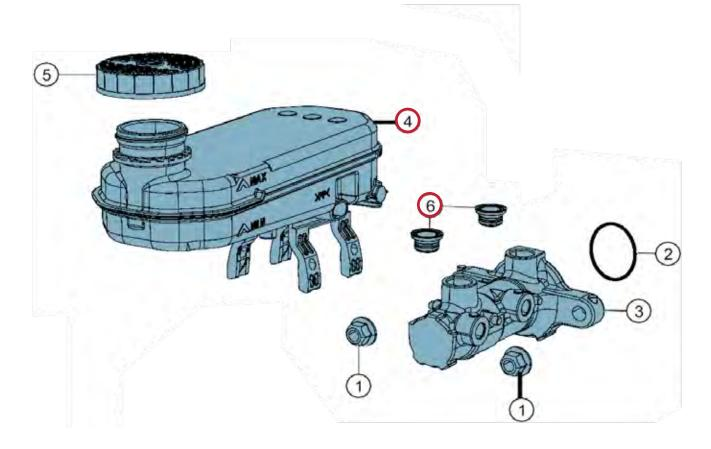


BRAKES

POWER BRAKE BOOSTER ASSEMBLY

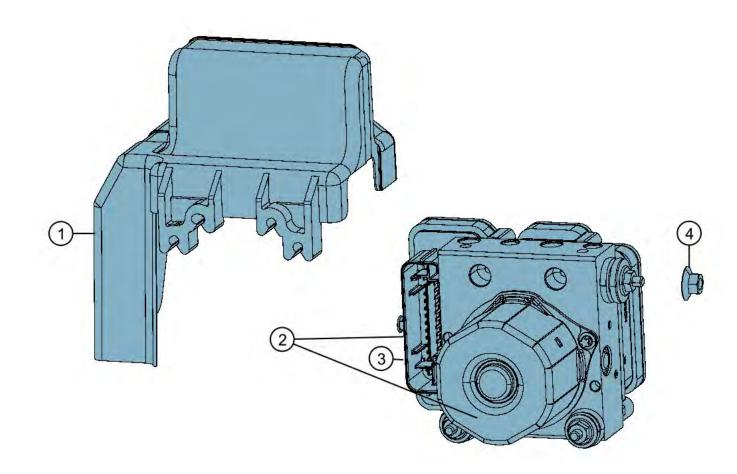
ITEM #	PRODUCT DESCRIPTION	PART NUMBER	QTY NEEDED
1	HOSE, BRAKE BOOSTER VACUUM, PUMP TO CONNECTOR	68196927AC	1
2	TUBE, VACUUM		
3	PUMP, AIR	68239633AB	1
4	BRACKET, VACUUM PUMP	68168004AB	1
5	CLIP, RETAINING	06106644AA	1
6	CLIP, FUEL LINE	68073090AA	1
7	HOSE, BRAKE BOOSTER VACUUM, CONNECTOR TO INTAKE MANIFOLD	68196932AA	1
8	CLIP, TUBE	06510628AA	1
9	CLIP, BRAKE BOOSTER VACUUM	68073514AA	1
10	CLIP, HOSE	68199595AA	1
11	CLAMP, HOSE, SPRING TYPE, BRAKE VACUUM HOSE TO ENGINE SIDE	06106141AA	1
12	CLIP, RETAINER, BOOSTER VACUUM HOSE TO DASH	52104849AA	1
13	NUT, HEX LOCK, M8X1.25	06106135AA	3
14	BOLT, HEX FLANGE HEAD, M6X1.00X48.00	06107010AA	2
15	GROMMET, BRAKE BOOSTER CHECK VALVE	05179921AA	1
16	BOOSTER, POWER BRAKE	68312265AA	1
17	SEAL, MASTER CYLINDER TO BOOSTER	05191826AA	1
18	NUT, HEX LOCK, M12X1.25X22.00	68211340AA	2

PART INFORMATION HIGHLIGHTED IN RED ARE SHOWN IN ILLUSTRATION, BUT ARE NOT AVAILABLE ON USPS CONFIGURATIONS



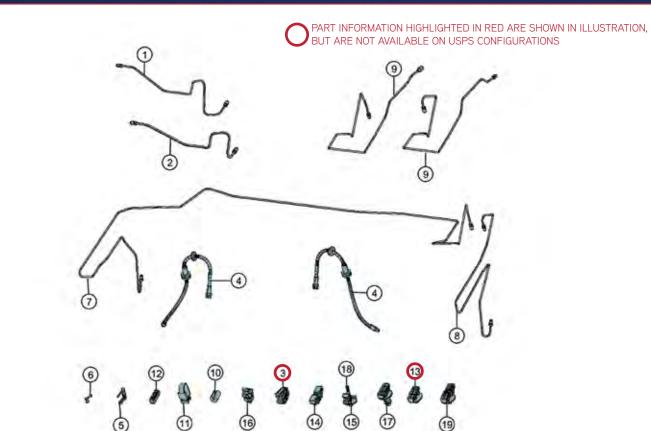
MASTER CYLINDER

ITEM #	PRODUCT DESCRIPTION	PART NUMBER	QTY NEEDED
1	NUT, HEX LOCK, M12X1.25X22.00	68211340AA	2
2	SEAL, MASTER CYLINDER TO BOOSTER	05191826AA	1
3	MASTER CYLINDER, BRAKE	68428495AA	1
4	RESERVOIR, BRAKE MASTER CYLINDER, SERVICED WITH MASTER CYLINDER (SERVICED IN ASSEMBLY)		
5	CAP, MASTER CYLINDER RESERVOIR	68211344AA	1
6	GROMMET, MASTER CYLINDER RESERVOIR		



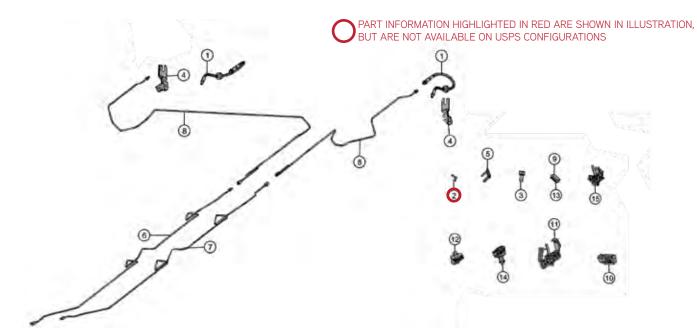
HYDRAULIC CONTROL UNIT (HCU) MODULE

ITEM #	PRODUCT DESCRIPTION	PART NUMBER	QTY NEEDED
1	COVER, ACTUATOR	68169570AA	
2	HYDRAULIC CONTROL UNIT, ANTI-LOCK BRAKE SYSTEM	68476335AA	
3	MODULE, ANTI-LOCK BRAKE SYSTEM	68476336AA	
4	NUT AND WASHER, HEX FLANGE, M8X1.25	06107002AA	



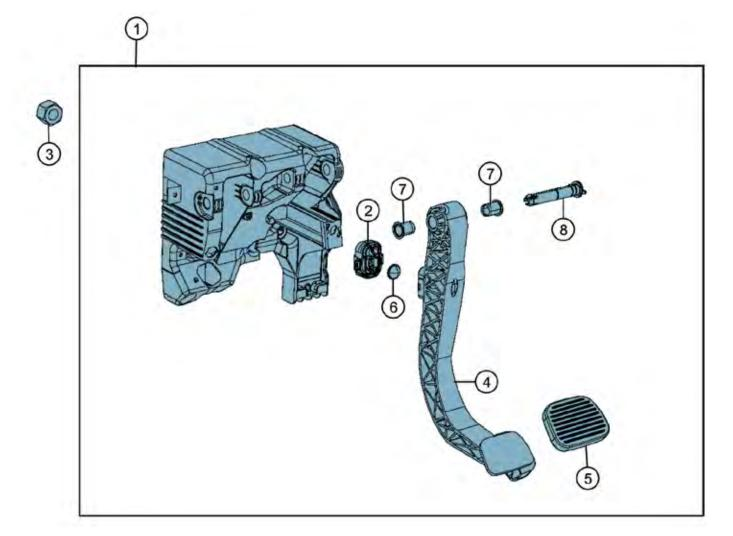
FRONT BRAKE LINES AND HOSES

ITEM #	PRODUCT DESCRIPTION	PART NUMBER	QTY NEEDED
1	TUBE, BRAKE MASTER CYLINDER TO JUNCTION BLOCK, PRIMARY	68231387AB	1
2	TUBE ASSEMBLY, BRAKE, MASTER CYLINDER TO HCU, SECONDARY	68231393AB	1
3	CLIP, BRAKE TUBE		
4	HOSE, BRAKE, FRONT	68099237AD	2
5	CLIP, BRAKE LINE	68073199AA	2
6	CLIP, WIRING	68073236AA	2
7	TUBE, BRAKE, FRONT RIGHT	68225330AA	1
8	TUBE, BRAKE, FRONT RIGHT	68169556AA	1
	TUBE, BRAKE, ECU TO JUNCTION		
9	RIGHT	68169564AA	1
	LEFT	68169565AA	1
10	ISOLATOR, FOAM	68169568AA	1
11	CLIP, RETAINING, RIGHT FRONT TUBE TO RAIL	06505051AA	1
12	CLIP, RETAINING	68132484AA	2
13	CLIP, RETAINING		
14	CLIP, BRAKE LINE	04779917AA	1
15	CLIP, RETAINING	68169569AA	3
16	CLIP, RETAINING	68162575AA	1
17	CLIP, RETAINING	68132495AA	1
18	CLIP, TUBE	68073491AA	3
19	CLIP, RETAINING	68117947AA	1
20	CLIP, BRAKE TUBE (NOT SHOWN IN DIAGRAM)	68073497AA	4
21	CLIP, RETAINING (NOT SHOWN IN DIAGRAM)	68132487AA	1



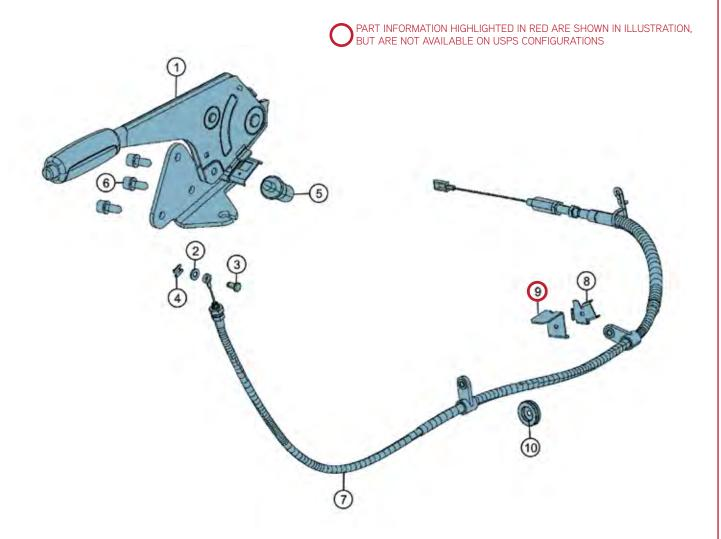
REAR BRAKE LINES AND HOSES

ITEM #	PRODUCT DESCRIPTION	PART NUMBER	QTY NEEDED
1	HOSE, BRAKE, REAR	68135180AF	1
2	CLIP, WIRING		
3	SCREW AND WASHER, HEX HEAD, M8X1.25X22.00, BRAKE HOSE BRACKET TO CALIPER	06106336AA	2
	BRACKET, BRAKE HOSE		
4	LEFT	68134341AB	1
	RIGHT	68134342AB	1
5	CLIP, BRAKE LINE	68073199AA	2
6	TUBE, BRAKE, RIGHT REAR	68134128AA	1
7	TUBE, BRAKE, LEFT REAR	68134647AA	1
	TUBE, BRAKE, HOSE TO JUNCTION		
8	LEFT, REAR	68134610AB	1
	RIGHT, REAR	68134611AB	1
9	CLIP, RETAINING	68116407AA	1
10	CLIP, RETAINING	68134021AA	1
11	CLIP, BRAKE LINE	68223657AA	17
12	CLIP, RETAINING	68073500AA	1
13	CLIP, RETAINING	68116407AA	1
14	CLIP, RETAINING	68132495AA	1
15	CLIP, BRAKE LINE	68214547AA	1
16	SCREW, HEX FLANGE HEAD	06509781AA	2
17	CLIP, RETAINING, REAR TUBE TO CROSSMEMBER (NOT SHOWN IN DIAGRAM)	68112856AA	6
18	SPRING, RETAINER, REAR TUBE TO CROSSMEMBER (NOT SHOWN IN DIAGRAM)	68366419AA	1
19	CLIP, RETAINING, REAR TUBES TO UNDERBODY SIDE RAIL (NOT SHOWN IN DIAGRAM)	68366261AB	11
20	CLIP, RETAINING (NOT SHOWN IN DIAGRAM)	68366416AC	3
21	CLIP, RETAINING, RIGHT REAR TUBE TO BODY CROSSMEMBER (NOT SHOWN IN DIAGRAM)	68366421AA	1
22	CLIP, RETAINING, REAR TUBES TO RAIL AT REAR (NOT SHOWN IN DIAGRAM)	68366424AA	1
23	CLIP, RETAINING, REAR TUBE & ABS SENSOR TO REAR RAIL (NOT SHOWN IN DIAGRAM)	68375931AC	2
24	CLIP, BRAKE TUBE, RT REAR TUBE & ABS SENSOR TO CROSSMEMBER (NOT SHOWN IN DIAGRAM)	68375955AA	3



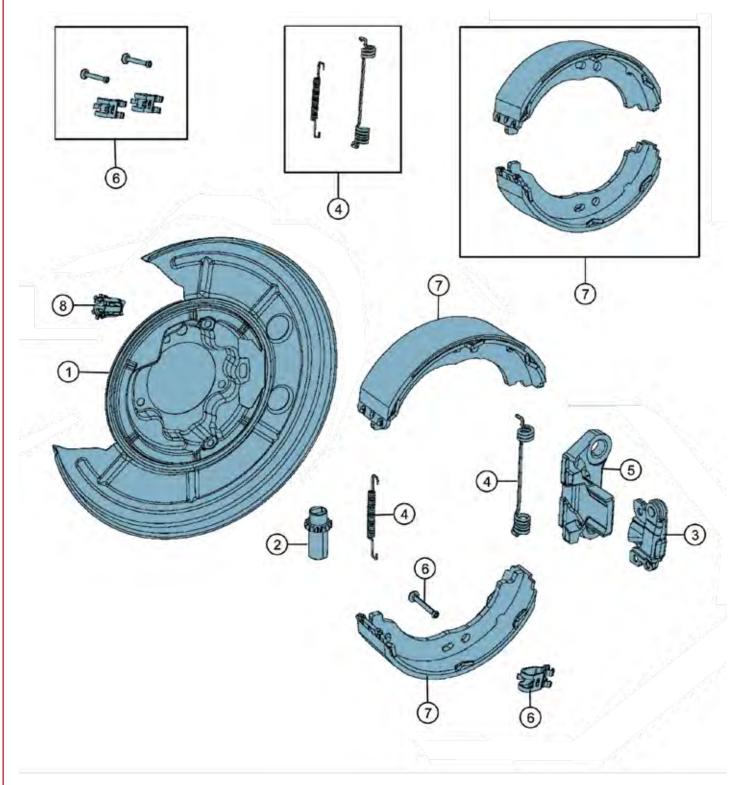
BRAKE PEDAL ASSEMBLY

ITEM #	PRODUCT DESCRIPTION	PART NUMBER	QTY NEEDED
1	PEDAL ASSEMBLY, NON ADJUSTABLE	68436946AA	1
2	CLIP, MASTER CYLINDER PUSH ROD PIN	68095301AA	1
3	NUT, HEX LOCK, M8X1.25	06106123AA	4
4	PEDAL, BRAKE	68224487AA	1
5	PAD, BRAKE AND CLUTCH PEDAL	68224488AA	1
6	CLIP, MASTER CYLINDER PUSH ROD PIN	68094672AA	1
7	BUSHING	68094674AA	2
8	PIN, CLUTCH PEDAL	68100549AA	1



PARKING BRAKE LEVER AND COMPONENTS

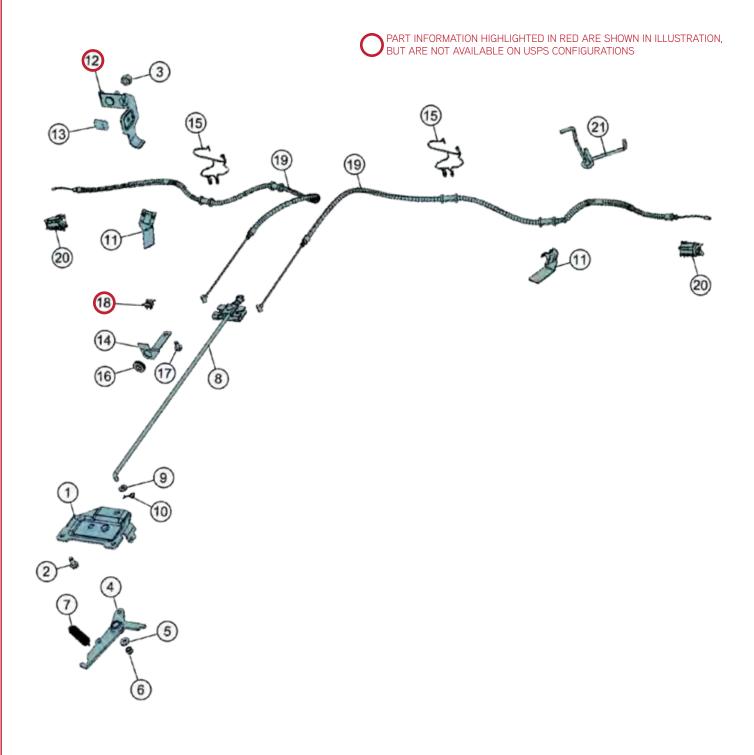
ITEM #	PRODUCT DESCRIPTION	PART NUMBER	QTY NEEDED
1	LEVER ASSEMBLY, PARKING BRAKE	1ZT85LAHAA	1
2	WASHER, FLAT, FRONT PARK BRAKE CABLE TO LEVER	06106581AA	1
3	PIN, PARKING BRAKE HANDLE, FRONT PARK BRAKE CABLE TO LEVER	68112883AA	1
4	CLIP, PARKING BRAKE CABLE, FRONT PARK BRAKE CABLE TO LEVER	06107004AA	1
5	SWITCH, PARKING BRAKE	68134026AA	1
6	SCREW, FLANGE HEAD, SWITCH MOUNTING (NOT SHOWN IN DIAGRAM)	06107063AA	1
7	SCREW AND WASHER, M8X1.25X19.00	06510622AA	3
8	CABLE, PARKING BRAKE, FRONT	68241548AE	1
9	BRACKET, PARKING BRAKE CABLE		
10	BRACKET, PARKING BRAKE CABLE	68167222AA	4
11	SEAL, PARKING BRAKE LEVER, PARKING BRAKE LEVER TO BODY	68169259AA	1
12	PIN, COTTER (NOT SHOWN IN DIAGRAM)	68100459AA	1



REAR DISK PARKING BRAKE ASSEMBLY

ITEM #	PRODUCT DESCRIPTION	PART NUMBER	QTY NEEDED
	PLATE, BRAKE BACKING		
1	PLATE, BRAKE BACKING, LEFT	68407422AA	1
	PLATE, BRAKE BACKING, RIGHT	68407423AA	1
2	ADJUSTER, PARKING BRAKE	68094319AA	1
3	LINK AND LEVER ASSEMBLY, PARKING BRAKE	68095418AA	1
4	SPRING KIT, BRAKE SHOE RETURN	68095416AA	1
5	BRACKET, PARKING BRAKE CABLE	68100562AA	1
6	SPRING KIT, BRAKE SHOE HOLD DOWN	68095417AA	1
7	SHOE AND LINING KIT, PARKING BRAKE, [X85]	68101452AA	1
8	BUSHING, PARKING BRAKE CABLE	68095406AA	2
9	BOLT AND WASHER, M8X1.00X20.00 (NOT SHOWN IN DIAGRAM)	06510580AA	6
10	BOLT, M8X1.25X29.00, INTERNAL HEX, PARKING BRAKE ASSEMBLY TO KNUCKLE (NOT SHOWN IN DIAGRAM)	68118394AA	4

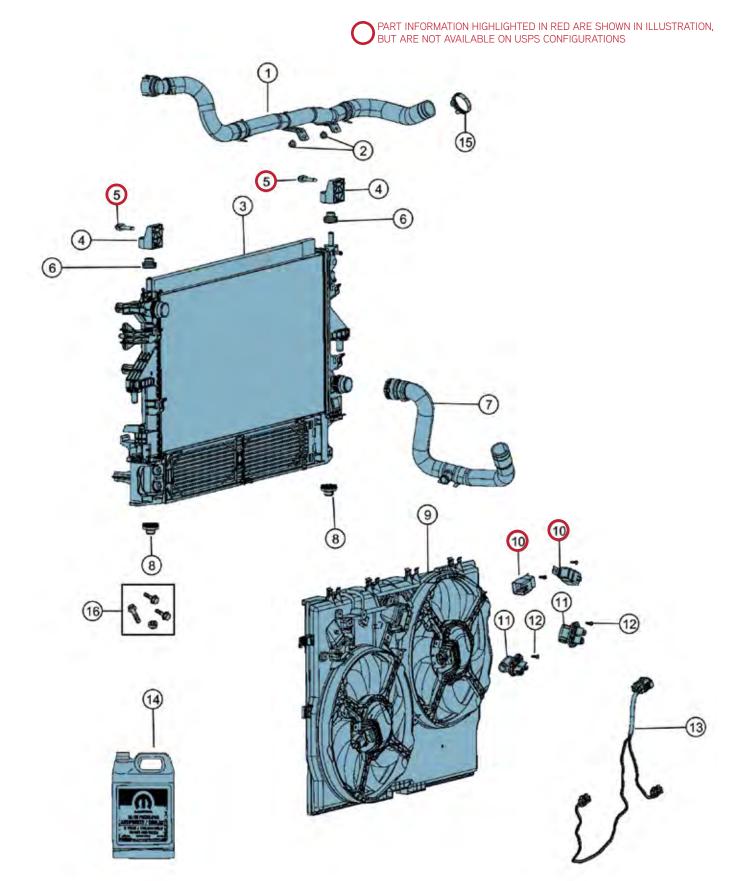
[X85] = REAR SUSPENSION PARTS MODULE



PARKING BRAKE LEVER AND CABLE ASSEMBLY

ITEM #	PRODUCT DESCRIPTION	PART NUMBER	QTY NEEDED
1	PLATE	68109638AC	1
2	SCREW, HEX FLANGE HEAD, M8X1.25X20	06106251AA	3
3	NUT, HEX, M6X1.00	06107284AA	2
4	LEVER, PARKING BRAKE	68240389AA	1
5	WASHER	06106705AA	1
6	NUT, HEX FLANGE LOCK, M6X1.00	06505316AA	1
7	SPRING	68132480AA	1
8	TENSION LINK	68240409AC	1
9	WASHER, FLAT	06106581AA	1
10	PIN, COTTER	68100459AA	1
11	BRACKET, CABLE MOUNTING		
11	RIGHT	68167010AA	1
11	LEFT	68167011AA	1
12	BRACKET, PARKING BRAKE CABLE		
13	BUSHING, PARKING BRAKE CABLE	68095406AA	2
14	BRACKET, PARKING BRAKE	68118395AA	1
15	CLIP, PARKING BRAKE CABLE	68134394AB	2
16	ISOLATOR	68113023AA	1
17	BOLT, HEX FLANGE HEAD, M6X1.00X16.00	06106050AA	2
18	NUT, SNAP IN		
19	CABLE, PARKING BRAKE, LEFT AND RIGHT, [DRC]	68307712AD	1
20	BUSHING, PARKING BRAKE CABLE	68095406AA	2
21	BRACKET, PARKING BRAKE	68241551AB	1

[DRC] = STANDARD WIDTH REAR AXLE



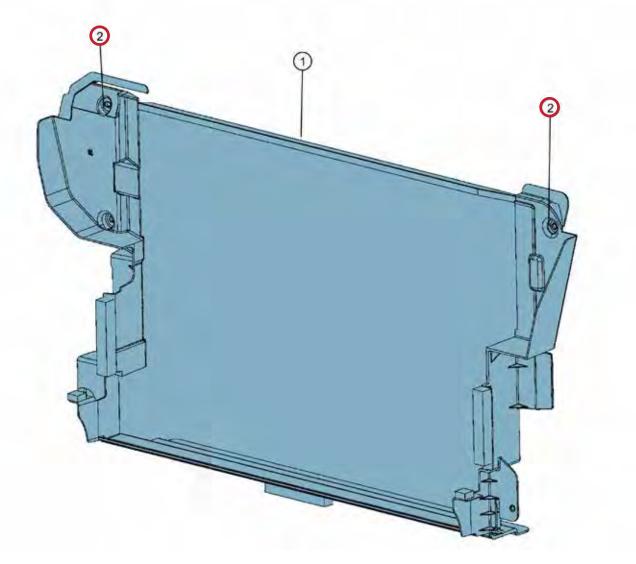
RADIATOR ASSEMBLY

ITEM #	PRODUCT DESCRIPTION	PART NUMBER	QTY NEEDED
1	HOSE, RADIATOR INLET	52014861AE	1
2	NUT, HEX, M8X1.25	06107086AA	2
3	RADIATOR, ENGINE COOLING, [HAA]	68188992AB	1
4	SUPPORT, RADIATOR, [HAA]	68134339AA	2
5	BOLT, HEX FLANGE HEAD, M8X1.25X25.00, SERVICED WITH PIN REPAIR KIT (SERVICED IN ASSEMBLY)		
6	GROMMET, INSULATOR, [HAA]	68095779AA	2
7	HOSE, RADIATOR OUTLET	52014849AB	1
8	GROMMET, INSULATOR	68095703AA	2
9	FAN MODULE, RADIATOR COOLING, [HAA]	68189000AD	1
10	RELAY, RADIATOR FAN (REFERENCE ONLY)		
11	RESISTOR, RADIATOR FAN, [HAA]	68099815AA	2
12	SCREW, PAN HEAD, M5X2.24X16	68277017AA	1
13	WIRING, RADIATOR FAN, [HAA]	68478901AA	1
14	ANTIFREEZE, COOLANT, GALLON	68163848AB	1
15	CLAMP, HOSE	68185932AA	1
16	PIN REPAIR KIT, RADIATOR MOUNTING PINS	68133094AA	1
17	CLIP, RETAINING (NOT SHOWN IN DIAGRAM)	68116241AA	4

[HAA] = AIR CONDITIONING

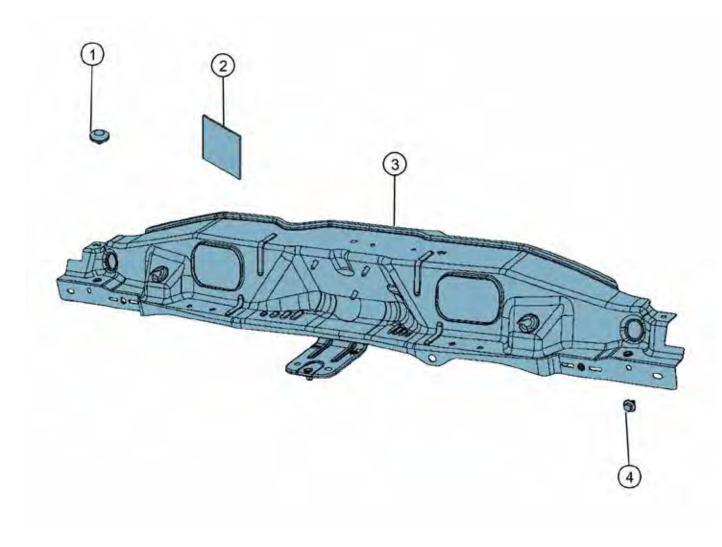


PART INFORMATION HIGHLIGHTED IN RED ARE SHOWN IN ILLUSTRATION, BUT ARE NOT AVAILABLE ON USPS CONFIGURATIONS



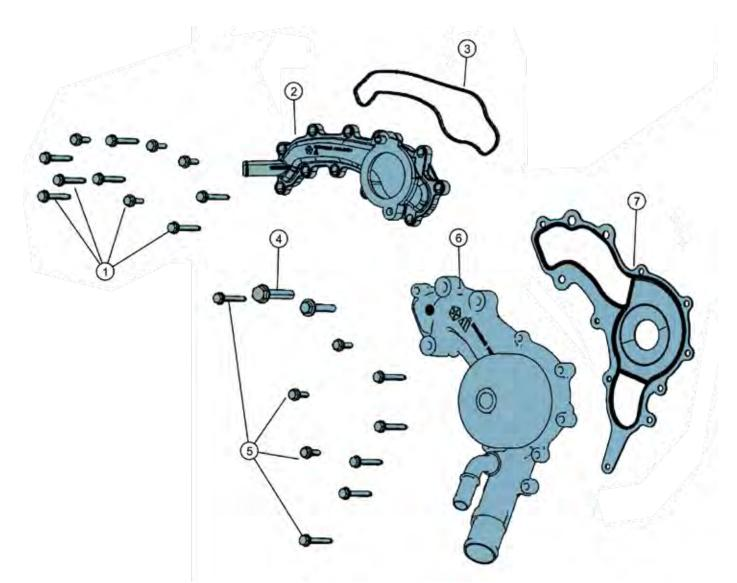
RADIATOR SHIELD

ITEM #	PRODUCT DESCRIPTION	PART NUMBER	QTY NEEDED
1	SHIELD, RADIATOR, INCLUDES FOAM SEAL	57008664AA	1
2	SCREW, M6X20		



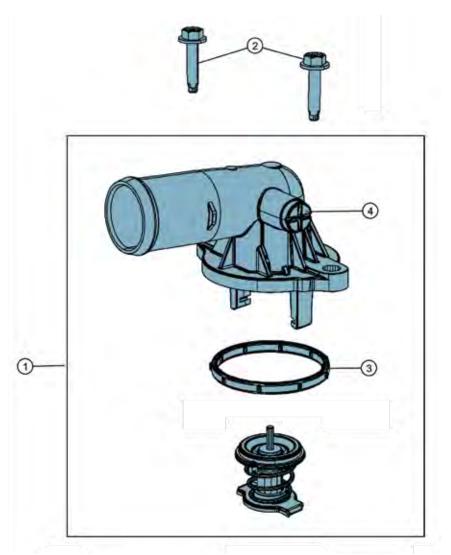
RADIATOR SUPPORT

ITEM #	PRODUCT DESCRIPTION	PART NUMBER	QTY NEEDED
1	PLUG	68169465AA	1
2	PLUG	68122664AA	1
3	CROSSMEMBER, RADIATOR	68100667AC	1
4	BOLT, HEX FLANGE HEAD	06107053AA	6



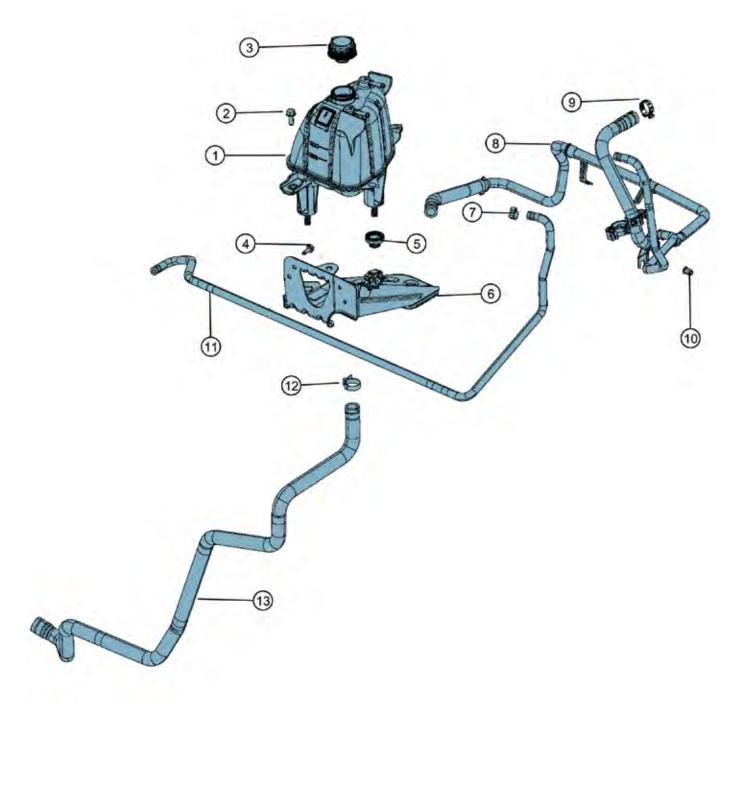
WATER PUMP ASSEMBLY

ITEM #	PRODUCT DESCRIPTION	PART NUMBER	QTY NEEDED
1	BOLT, HEX FLANGE HEAD, M6X1.00X48.00	06509392AA	22
2	CROSSOVER, COOLANT	05184653AF	1
3	GASKET, CROSSOVER WATER OUTLET	05184454AE	1
4	BOLT, HEX HEAD, M8X1.25X45.00, FRONT COVER TO CYLINDER HEAD	06105053AA	1
5	BOLT AND CONED WASHER, HEX HEAD, M6X1.00X25.00	06102429AA	4
6	PUMP, WATER	05184498AM	1
7	GASKET, WATER PUMP	68087340AA	1



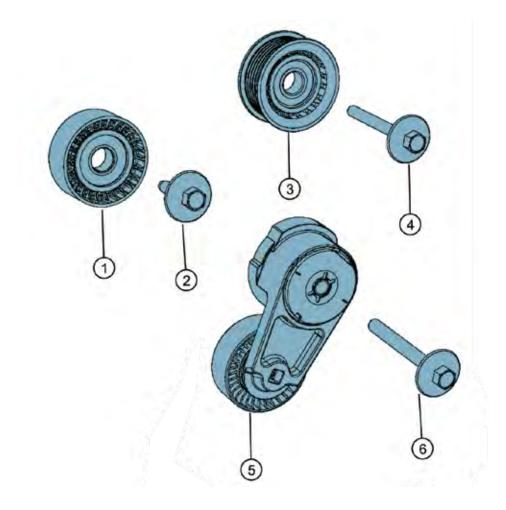
THERMOSTAT AND ASSEMBLY

ITEM #	PRODUCT DESCRIPTION	PART NUMBER	QTY NEEDED
1	SCREW AND WASHER, HEX HEAD, M6X1.00X30.00	06507610AA	2
2	HOUSING, THERMOSTAT, INCLUDES THERMOSTAT	68136754AA	1
3	SCREW, BLEEDER	04893378AA	1
4	SEAL, THERMOSTAT	04893377AA	1




ENGINE COOLANT RECOVERY BOTTLE ASSEMBLY

ITEM #	PRODUCT DESCRIPTION	PART NUMBER	QTY NEEDED
1	BOTTLE, COOLANT RECOVERY	52014880AA	1
2	BOLT	68111560AA	4
3	CAP, COOLANT RECOVERY BOTTLE	68097622AA	1
4	BOLT	68111560AA	4
5	GROMMET, COOLANT BOTTLE	68109391AA	2
6	BRACKET, COOLANT RECOVERY BOTTLE	52014850AB	1
7	CLAMP, HOSE	06106139AA	1
8	HOSE, HEATER SUPPLY	52014853AC	1
9	CLAMP, HOSE, HEATER INLET HOSE TO BOTTLE	06106139AA	1
10	NUT, HEX, M8X1.25	06107086AA	2
11	HOSE, COOLANT RECOVERY BOTTLE	68167955AA	1
12	CLAMP	68326248AA	1
13	HOSE, COOLANT RECOVERY BOTTLE	68214933AC	1
14	LABEL, ENGINE COOLANT (NOT SHOWN IN DIAGRAM)	68217344AA	1
15	CLAMP, RADIATOR HOSE (NOT SHOWN IN DIAGRAM)	68217783AA	1



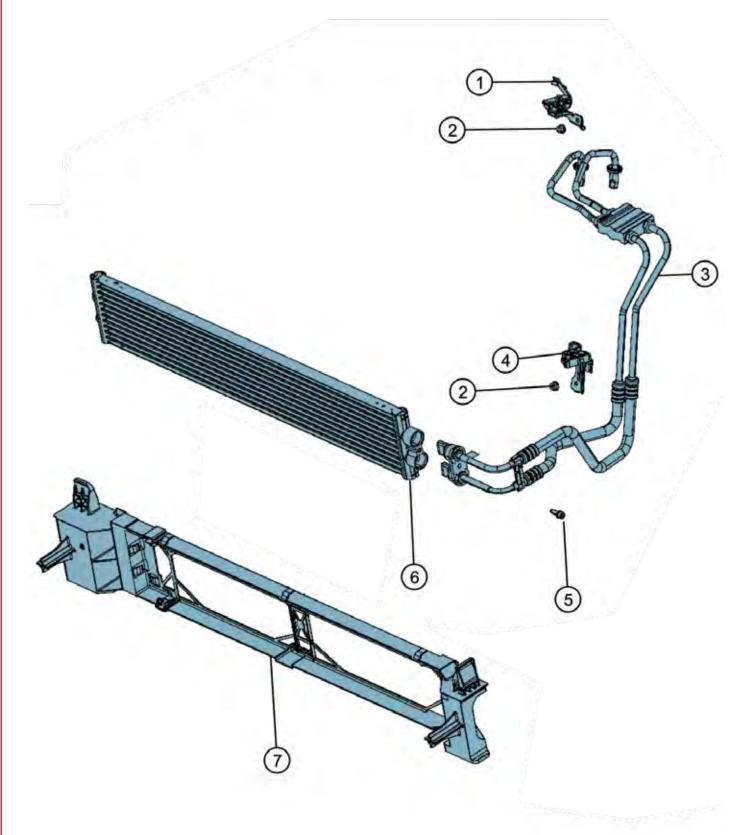
PULLEY ASSEMBLY

ITEM #	PRODUCT DESCRIPTION	PART NUMBER	QTY NEEDED
1	PULLEY, IDLER, SMOOTH	04627039AA	1
2	SCREW, HEX FLANGE HEAD, M8X1.25X34	06509487AA	1
3	PULLEY, IDLER	05281301AA	1
4	BOLT, HEX FLANGE HEAD, M8X1.25X75.00	06510429AA	1
5	TENSIONER, BELT	05184617AD	1
6	BOLT, HEX FLANGE HEAD, M10X1.50X100.00	06104227AA	1



DRIVE BELT

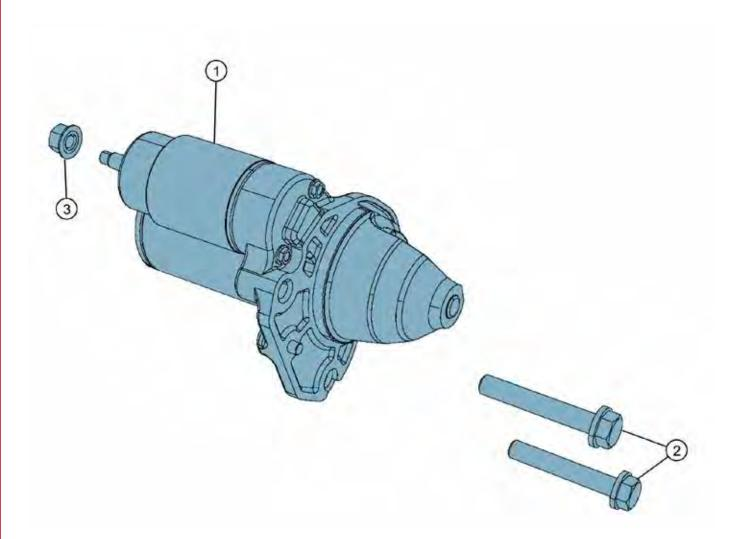
ITEM #	PRODUCT DESCRIPTION	PART NUMBER	QTY NEEDED
1	SERPENTINE BELT	04627818AA	1



TRANSMISSION OIL COOLER ASSEMBLY

ITEM #	PRODUCT DESCRIPTION	PART NUMBER	QTY NEEDED
1	BRACKET, TRANSMISSION LINE	68188681AA	1
2	NUT, HEX, M6	06107085AA	2
3	HOSE AND TUBE, OIL COOLER PRESSURE AND RETURN	52014862AD	1
4	BRACKET, TRANSMISSION LINE	68188684AA	1
5	SCREW, M6X1X20	06106103AA	1
6	COOLER, TRANSMISSION OIL, [HAA]	68188998AA	1
7	BRACKET, OIL COOLER, [HAA]	68189003AA	1

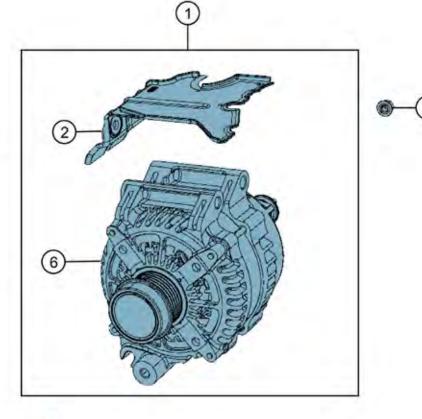
[HAA] = AIR CONDITIONING

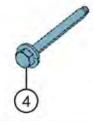


STARTER AND ASSEMBLY

ITEM #	PRODUCT DESCRIPTION	PART NUMBER	QTY NEEDED
	STARTER, ENGINE		
1	STARTER, ENGINE	04801839AD	1
	STARTER, ENGINE, REMANUFACTURED	R4801839AB	1
2	SCREW AND WASHER, HEX HEAD, M10X1.50X65.00	06101986	2
3	NUT, HEX FLANGE LOCK, M8X1.25	06506929AA	1



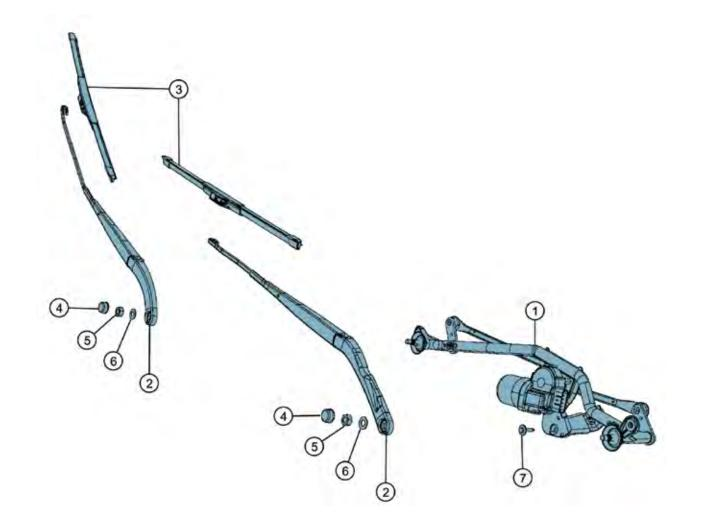




ALTERNATOR AND ASSEMBLY

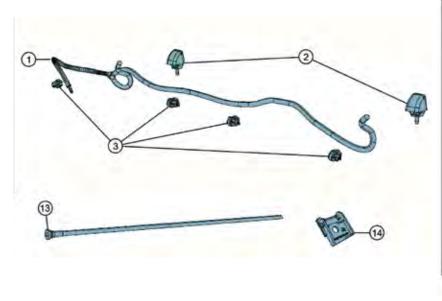
ITEM #	PRODUCT DESCRIPTION	PART NUMBER	QTY NEEDED
1	GENERATOR KIT, ENGINE [BAD]	68271769AA	1
2	SHIELD, SPLASH	56029754AA	1
3	NUT, HEX FLANGE LOCK, M8X1.25	06506929AA	1
4	SCREW AND WASHER, HEX HEAD, M8X1.25X80.00	06104406AA	1
5	SCREW, HEX HEAD, M8X1.25X110	06104209AA	2
6	GENERATOR, ENGINE, [BAD]	R8271769AA	1

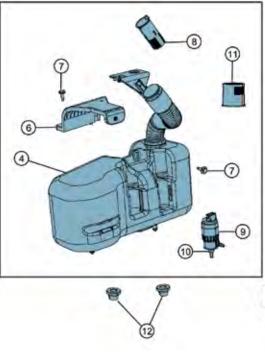
[BAD] = 180 AMP ALTERNATOR



FRONT WIPER SYSTEM

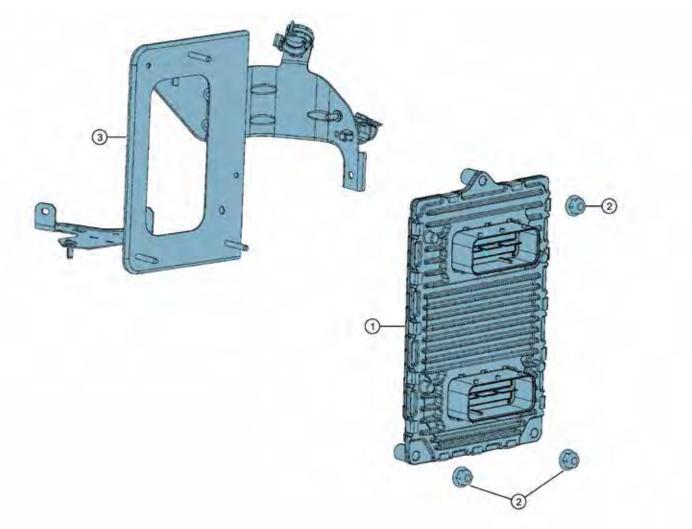
ITEM #	PRODUCT DESCRIPTION	PART NUMBER	QTY NEEDED
1	MOTOR, WINDSHIELD WIPER	04725998AE	1
	ARM, FRONT WIPER		
2	RIGHT	68159679AE	1
	LEFT	68159680AD	1
	BLADE, FRONT WIPER		
3	RIGHT	68159681AA	1
	LEFT	68159682AA	1
4	CAP, WIPER ARM	68213899AA	2
5	NUT, M10	68094503AA	2
6	WASHER, WAVE	06106344AA	2
7	SCREW, HEX HEAD, M6X1X16	06509747AA	6





FRONT WASHER SYSTEM

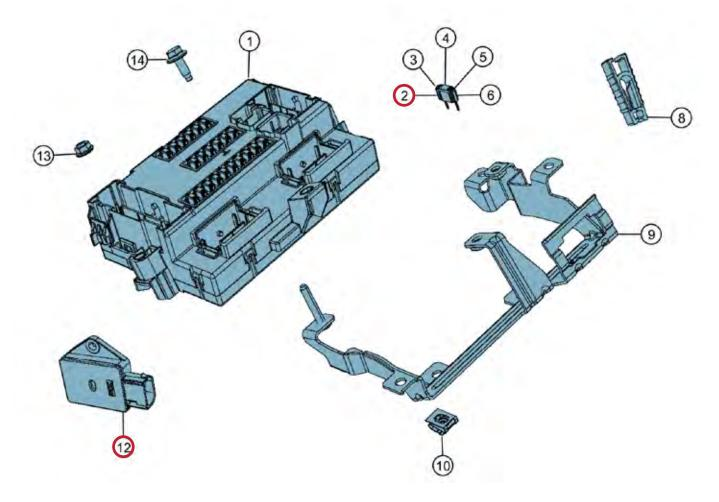
ITEM #	PRODUCT DESCRIPTION	PART NUMBER	QTY NEEDED
1	HOSE, WINDSHIELD WASHER	68134542AA	1
2	NOZZLE, WINDSHIELD WASHER	5PN18JXWAB	1
3	CLIP, ATTACHING	68134651AA	4
4	RESERVOIR, WINDSHIELD WASHER	68134379AD	1
5	CAP, WASHER RESERVOIR (NOT SHOWN IN DIAGRAM)	68399690AA	1
6	BRACKET, WASHER RESERVOIR	68134970AB	1
7	SCREW, M6X1X20	06106111AA	3
8	FILTER, WINDSHIELD WASHER	68250739AA	1
9	PUMP, WASHER, WINDSHIELD	68428899AA	1
10	GROMMET, WINDSHIELD WASHER PUMP	68100556AA	1
11	FILTER, WINDSHIELD WASHER	68134661AA	1
12	SPACER, INSULATING	68169682AA	1
13	TUBE, DRAIN	68134996AA	2
14	BRACKET, WASHER RESERVOIR	68250762AC	1



Engine Controller Module (ECM)

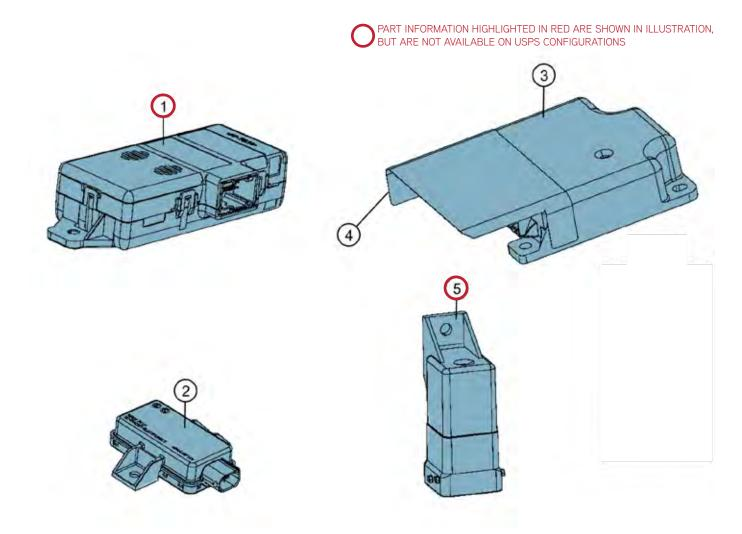
ITEM #	PRODUCT DESCRIPTION	PART NUMBER	QTY NEEDED
1	MODULE, ENGINE CONTROLLER	68475154AA	1
2	NUT, HEX FLANGE, M6X1.0	06502726	3
3	BRACKET, CONTROLLER	68165236AD	1
4	NUT, HEX, M8X1.25 (NOT SHOWN IN DIAGRAM)	06106587AA	1
5	SCREW, PAN HEAD (NOT SHOWN IN DIAGRAM)	06107036AA	6
6	NUT, HEX, M6X1, ENGINE GROUND TO PCM BRACKET (NOT SHOWN IN DIAGRAM)	06101808	1
7	BOLT, HEX HEAD, M6X1.00X20.00 (NOT SHOWN IN DIAGRAM)	06508683AA	1

PART INFORMATION HIGHLIGHTED IN RED ARE SHOWN IN ILLUSTRATION, BUT ARE NOT AVAILABLE ON USPS CONFIGURATIONS



BODY CONTROLLER MODULE

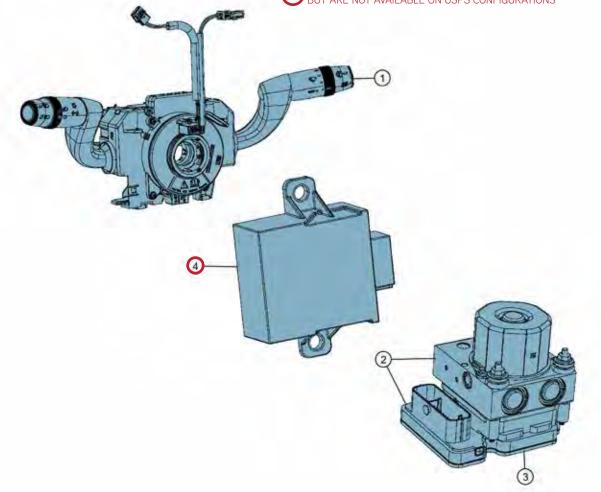
ITEM #	PRODUCT DESCRIPTION	PART NUMBER	QTY NEEDED
1	MODULE, BODY CONTROLLER	68457680AB	1
2	FUSE, MINI, 5 AMP, TAN (REFERENCE ONLY)		
3	FUSE, MINI, 7.5 AMP, BROWN	68094331AA	1
4	FUSE, MINI, 10 AMP, RED	000ATM10	1
5	FUSE, MINI, 15 AMP, LIGHT BLUE, 000ATM15	06106573AA	1
6	FUSE, MINI, 20 AMP, YELLOW	68096895AA	1
7	RELAY, ELECTRICAL (NOT SHOWN IN DIAGRAM)	68150127AA	1
8	PULLER, FUSE	68073605AA	1
9	BRACKET, FUSE BLOCK	68158699AA	1
10	NUT, SPRING	68212528AA	1
12	MODULE, OIL LEVEL, EXPORT ONLY		
13	NUT, HEX FLANGE	06106158AA	1
14	SCREW AND WASHER, HEX FLANGE HEAD	06106404AA	8
15	SCREW (NOT SHOWN IN DIAGRAM)	68134029AA	1



BODY MODULES

ITEM #	PRODUCT DESCRIPTION	PART NUMBER	QTY NEEDED
1	MODULE, PARKING ASSIST		
2	MODULE, TIRE PRESSURE MONITORING	68158118AC	1
3	MODULE, AIR BAG CONTROL	68484345AA	1
4	COVER, AIR BAG MODULE	68401929AA	1
5	MODULE, HEATER CONTROL, DIESEL ONLY (NOT SERVICED)		
6	MODULE, GATEWAY (NOT SHOWN IN MODULE)	68471115AA	1

PART INFORMATION HIGHLIGHTED IN RED ARE SHOWN IN ILLUSTRATION, BUT ARE NOT AVAILABLE ON USPS CONFIGURATIONS



BRAKES, SUSPENSION AND STEERING MODULES

ITEM #	PRODUCT DESCRIPTION	PART NUMBER	QTY NEEDED
1	MODULE, STEERING CONTROL, [BNB], [RDZ]	6TB17JXWAB	1
2	HYDRAULIC CONTROL UNIT, ANTI-LOCK BRAKE SYSTEM	68476335AA	1
3	MODULE, ANTI-LOCK BRAKE SYSTEM	68476336AA	1
4	MODULE, STEERING CONTROL		
5	SCREW, STEERING CONTROL MODULE TO STEERING COLUMN, [BNB], [RDZ] (NOT SHOWN IN DIAGRAM)	06107321AA	1

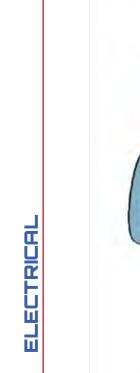
[BNB] = ELECTRONIC STABILITY CONTROL

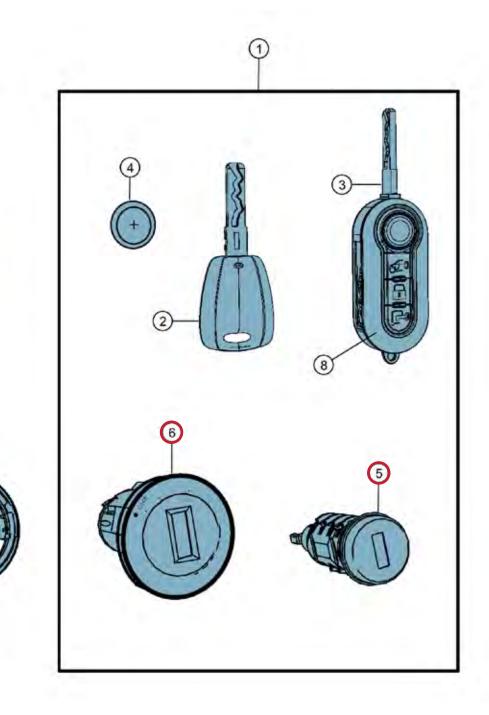
[RDZ] = STEERING WHEEL MOUNTED AUDIO CONTROLS

9



PART INFORMATION HIGHLIGHTED IN RED ARE SHOWN IN ILLUSTRATION, BUT ARE NOT AVAILABLE ON USPS CONFIGURATIONS





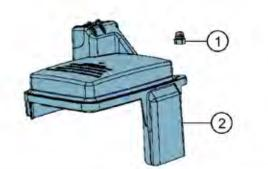
RECEIVERS, KEYS, AND KEY FOBS

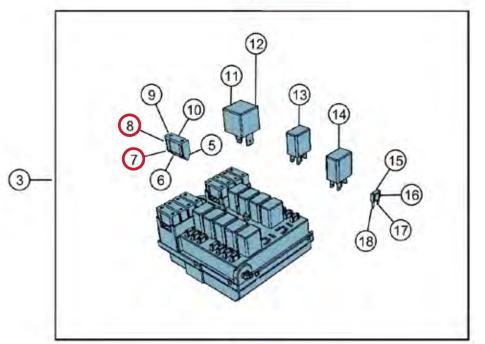
ITEM #	PRODUCT DESCRIPTION	PART NUMBER	QTY NEEDED
1	LOCK KIT, [GXM], [GXK]	7HG87JXWPA	1
	KEY, BLANK, VALET, BLACK		
2	KEY, BLANK, VALET, BLACK, UNCUT, MUST BE PROGRAMMED	68435275AA	1
	KEY, BLANK, VALET, BLACK, CUT KEY, AND PROGRAMMED VIN SPECIFIC	68435275CP	1
	KEY, BLANK WITH TRANSMITTER		
3	KEY, BLANK WITH TRANSMITTER, 3 BUTTON KEY BLANK WITH TRANSMITTER UNCUT KEY PROGRAMMED BY DEALER [GXK]	68435273AA	1
	KEY, BLANK WITH TRANSMITTER, 3 BUTTON KEY PRECUT AND PROGRAMMED [GXM]	68435273CP	1
4	BATTERY, TRANSMITTER	05066241AB	1
5	CYLINDER, DOOR LOCK (NOT SERVICED)		
6	CYLINDER, IGNITION LOCK (NOT SERVICED)		
7	ANTENNA, SENTRY KEY	68162857AA	1
8	COVER, 3 BUTTON FOB COVER	68428406AA	1
9	KEY, BLANK, UNCUT, GREY COLOR DOOR KEY ONLY		

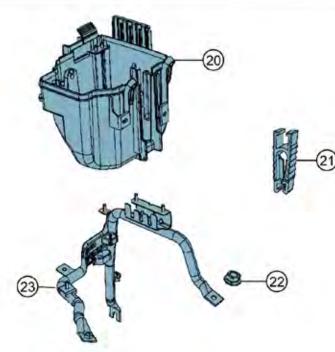
[GXK] = ADDITIONAL KEY FOBS (2)

[GXM] = REMOTE KEYLESS ENTRY

PART INFORMATION HIGHLIGHTED IN RED ARE SHOWN IN ILLUSTRATION, BUT ARE NOT AVAILABLE ON USPS CONFIGURATIONS







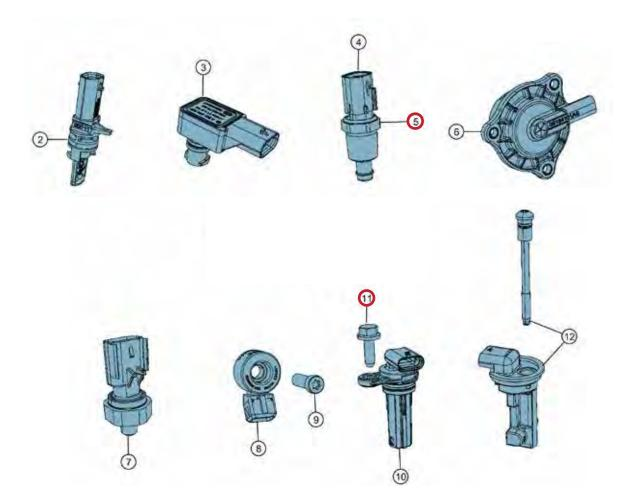
POWER DISTRIBUTION - CENTER

ITEM #	PRODUCT DESCRIPTION	PART NUMBER	QTY NEEDED
1	NUT, M5X.8	06107050AA	2
2	COVER, POWER DISTRIBUTION CENTER	68100627AA	1
3	POWER DISTRIBUTION CENTER, INTELLIGENT POWER, [HAA]	68305537AB	1
4	NUT, M6X1.00 (NOT SHOWN IN DIAGRAM)	06107049AA	1
5	FUSE, MAXI, 70 AMP, TAN, [HAA]	68119313AA	1
6	FUSE, MAXI, 60 AMP, BLUE, [HAA]	68113058AA	1
7	FUSE, MAXI, 50 AMP, RED (NOT SERVICED)		
8	FUSE, MAXI, 40 AMP, ORANGE		
9	FUSE, MAXI, 30 AMP, GREEN, [HAA]	68096909AA	1
10	FUSE, MAXI, 20 AMP, YELLOW, [HAA]	68113059AA	1
11	RELAY, ELECTRICAL	06106094AA	1
12	RELAY, ELECTRICAL, [HAA] [JJJ]	06106092AA	2
13	RELAY, MICRO, [HAA]	06106575AA	1
14	RELAY, MAXI, [HAA]	68174990AA	1
15	FUSE, MINI, 30 AMP, GREEN	68096897AA	1
16	FUSE, MINI, 20 AMP, YELLOW	68096895AA	1
17	FUSE, MINI, 15 AMP, LIGHT BLUE	06106573AA	1
18	FUSE, MINI, 7.5 AMP, BROWN	68094331AA	1
19	FUSE, MINI, 10 AMP, RED, [HAA] (NOT SHOWN IN DIAGRAM)	68094332AA	1
20	COVER, POWER DISTRIBUTION CENTER	68100637AA	1
21	PULLER, FUSE	68073605AA	1
22	NUT, HEX FLANGE, M6X1.00	06106024AA	4
23	BRACKET, POWER DISTRIBUTION CENTER	68134112AD	1

[HAA] = AIR CONDITIONING


[JJJ] = 12V POWER OUTLET MOUNTED IN IP

PART INFORMATION HIGHLIGHTED IN RED ARE SHOWN IN ILLUSTRATION, BUT ARE NOT AVAILABLE ON USPS CONFIGURATIONS



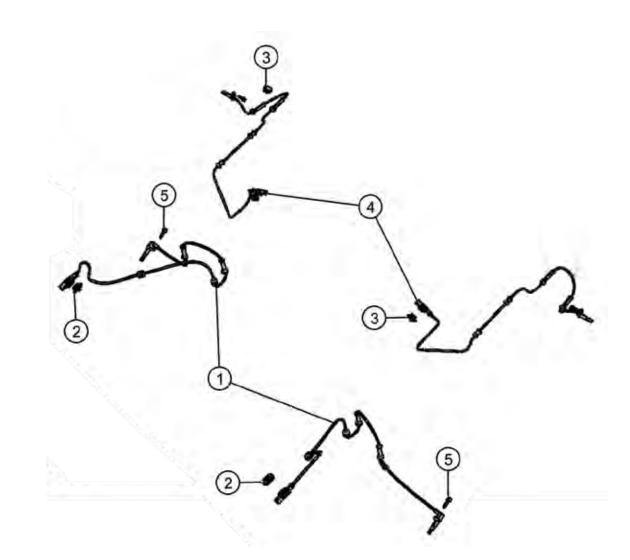
ENGINE SENSORS

ITEM #	PRODUCT DESCRIPTION	PART NUMBER	QTY NEEDED
1	SENSOR, THROTTLE POSITION, SERVICED IN THROTTLE BODY ASSEMBLY, (NOT SERVICED) (NOT SHOWN IN DIAGRAM)		
2	SENSOR, AIR TEMPERATURE	05149182AB	1
3	SENSOR, MAP	68371847AA	1
4	SENSOR, FLUID TEMPERATURE	05149077AB	1
5	SENSOR, FLUID TEMPERATURE		
6	ACTUATOR, CAM PHASER	05184101AH	4
7	SENSOR, TEMPERATURE/PRESSURE	68295556AA	1
8	SENSOR, KNOCK	68313570AA	2
9	SCREW, PAN HEAD, M8X1.25X22.00	06509301AA	2
10	SENSOR, CRANKSHAFT POSITION	05149167AF	1
11	BOLT AND WASHER, HEX HEAD, M6X1.00X20.00 (NOT SERVICED)		
12	SENSOR, CAMSHAFT	05149141AF	2



OXYGEN SENSORS

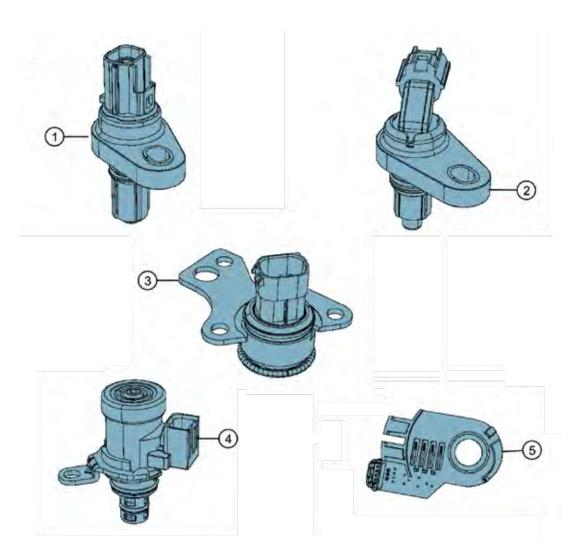
ITEM #	PRODUCT DESCRIPTION	PART NUMBER	QTY NEEDED
1	SENSOR, OXYGEN, BEFORE CATALYST RIGHT	05149180AB	1
2	SENSOR, OXYGEN, AFTER CATALYST RIGHT	05149180AB	1
3	SENSOR, OXYGEN, AFTER CATALYST LEFT	05149180AB	1
4	SENSOR, OXYGEN, BEFORE CATALYST LEFT	05149180AB	1
5	BRACKET, OXYGEN SENSOR	68197525AA	1
6	BRACKET, OXYGEN SENSOR	68197526AA	1
7	BOLT, HEX FLANGE HEAD, M10X1.50X25.00	06105062AA	1



BRAKE SENSORS

ITEM #	PRODUCT DESCRIPTION	PART NUMBER	QTY NEEDED
1	SENSOR, ANTI-LOCK BRAKES, FRONT	68437014AB	1
2	CLIP, TUBE	68073491AA	1
3	CLIP, TUBE	68073491AA	2
4	SENSOR, WHEEL SPEED, REAR, [DRC]	68437015AA	2
5	SCREW AND WASHER, M6X16	06510453AA	2

[DRC] = STANDARD WIDTH REAR AXLE

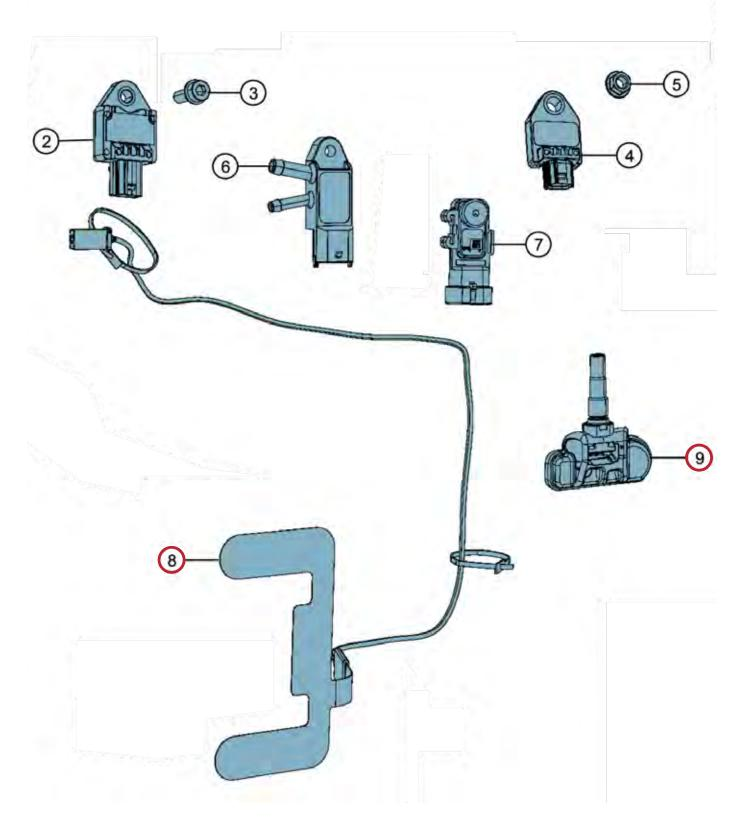


DRIVELINE SENSORS

ITEM #	PRODUCT DESCRIPTION	PART NUMBER	QTY NEEDED
1	SPEED SENSOR ASSY, INPUT OUTPUT	05078554AA	2
2	O RING, TRANS SPEED SENSOR (NOT SHOWN IN DIAGRAM)	06501657AB	1
3	SPEED SENSOR ASSY, TRANSFER	05078930AA	1
4	SENSOR, TRANS PRESSURE TRANSDUCER	05078708AC	1
5	SENSOR, TRANS VARIABLE FORCE SOLENOID 0 - 90 PSI	05169313AA	1
6	SENSOR, TRANSMISSION RANGE	68055955AA	1




PART INFORMATION HIGHLIGHTED IN RED ARE SHOWN IN ILLUSTRATION, BUT ARE NOT AVAILABLE ON USPS CONFIGURATIONS

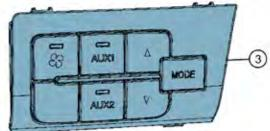


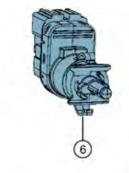
BODY SENSORS


ITEM #	PRODUCT DESCRIPTION	PART NUMBER	QTY NEEDED
1	SENSOR, AMBIENT TEMPERATURE, NOT SERVICED SEPARATELY, MUST ORDER OUTSIDE MIRROR (SERVICED IN ASSEMBLY) (NOT SHOWN IN DIAGRAM)		
2	SENSOR, IMPACT, LEFT AND RIGHT	68304326AA	1
3	SCREW, M6X1X25	06106104AA	2
4	SENSOR, AIR BAG	68335884AA	2
5	NUT, HEX FLANGE	06106158AA	2
6	SENSOR, DIFFERENTIAL PRESSURE		
7	SENSOR, FUEL VAPOR	68525698AA	1
8	SENSOR, OCCUPANT DETECTION		
9	SENSOR, TIRE PRESSURE, VALVE STEM	68510378AA	4

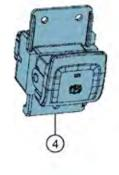
PART INFORMATION HIGHLIGHTED IN RED ARE SHOWN IN ILLUSTRATION, BUT ARE NOT AVAILABLE ON USPS CONFIGURATIONS





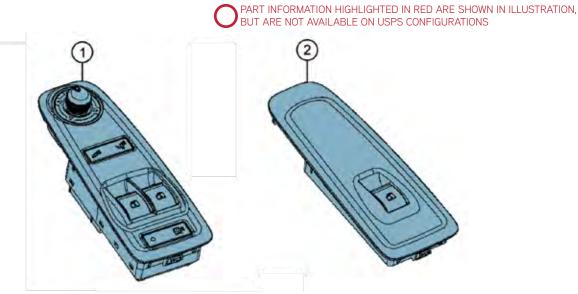






INSTRUMENT PANEL SWITCHES

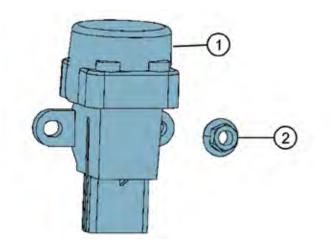
ITEM #	PRODUCT DESCRIPTION	PART NUMBER	QTY NEEDED
1	SWITCH, INSTRUMENT PANEL	5MK27JXWAA	1
2	SCREW, TAPPING	06510317AA	6
3	SWITCH, MULTIFUNCTION, INSTRUMENT PANEL	6LC93JXWAA	1
4	SWITCH, BRAKE, ELECTRIC PARK BRAKE (REFERENCE ONLY)		
5	SWITCH, PARKING BRAKE	68134026AA	1
6	SWITCH, STOP LAMP	68433876AA	1
7	SWITCH, LAMP, AMBIENT LED LIGHTING (NOT SHOWN IN ASSEMBLY)		



DOORS, MIRRORS AND LIFTGATE SWITCHES

ITEM #	PRODUCT DESCRIPTION	PART NUMBER	QTY NEEDED
1	SWITCH AND BEZEL, FRONT DOOR, [GTR]	1ZP73JXWAE	1
2	SWITCH AND BEZEL, FRONT DOOR	1ZP67JXWAD	1

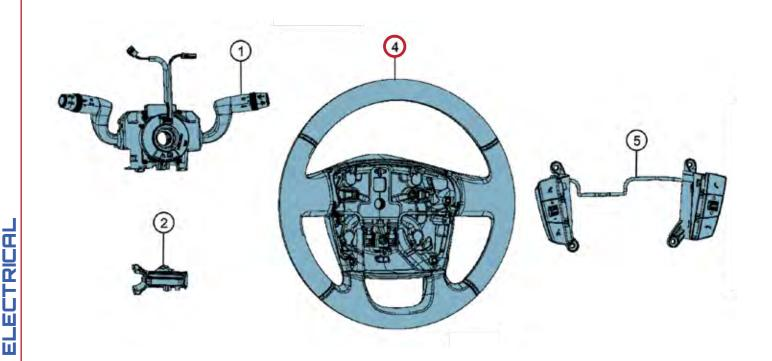
[GTR] = POWER FOLDING/HEATED MIRRORS



BODY SWITCH

ITEM #	PRODUCT DESCRIPTION	PART NUMBER	QTY NEEDED
1	INERTIA SWITCH	04727581AA	1
2	NUT M5X8	06106796AA	1

PART INFORMATION HIGHLIGHTED IN RED ARE SHOWN IN ILLUSTRATION, BUT ARE NOT AVAILABLE ON USPS CONFIGURATIONS

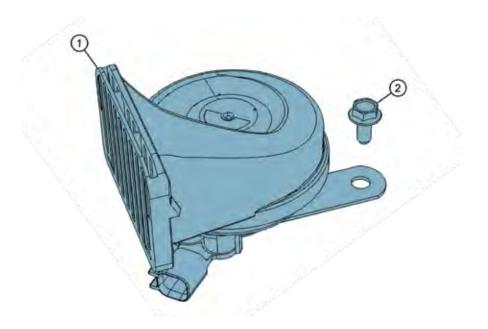


STEERING COLUMN AND WHEEL SWITCHES

ITEM #	PRODUCT DESCRIPTION	PART NUMBER	QTY NEEDED
1	MODULE, STEERING CONTROL, [BNB], [RDZ]	6TB17JXWAC	1
2	SWITCH, IGNITION	68257356AC	1
3	SCREW, HEX HEAD, M8X1.25X22, BREAKAWAY BOLT FOR ATTACHING IGNITION SWITCH (NOT SHOWN IN DIAGRAM)	06510887AA	2
4	WHEEL, STEERING (REFERENCE ONLY)		
5	SWITCH, RADIO CONTROL	6XB58JXWAA	1
6	CLIP, WIRING (NOT SHOWN IN DIAGRAM)	06510647AA	4

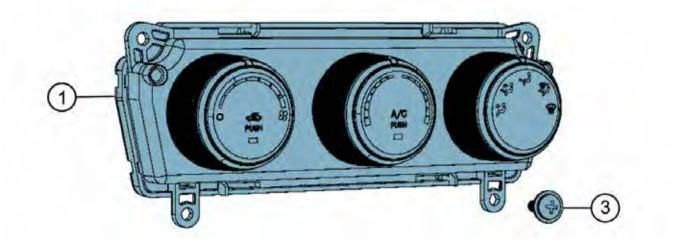
[BNB] = ELECTRONIC STABILITY CONTROL

[RDZ] = STEERING WHEEL MOUNTED AUDIO CONTROLS



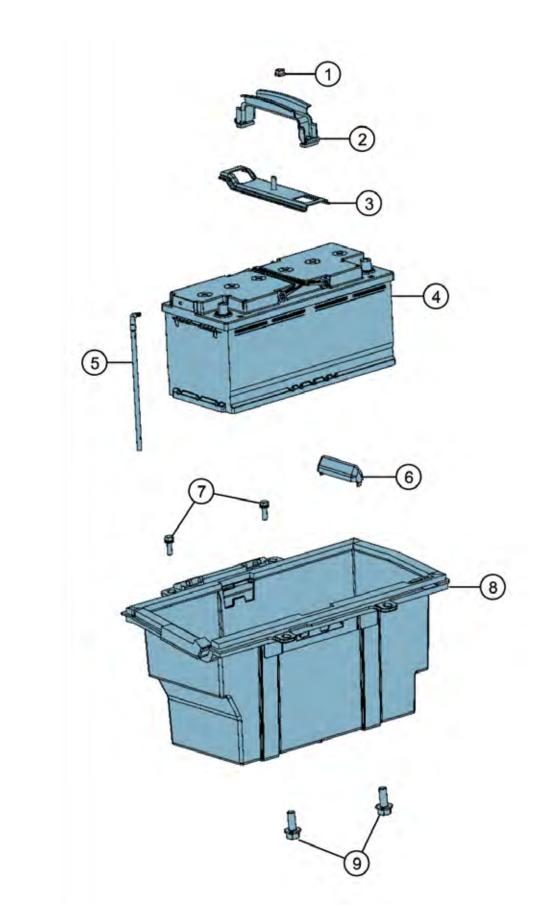
HORNS

ITEM #	PRODUCT DESCRIPTION	PART NUMBER	QTY NEEDED
1	HORN	04727506AB	1
2	SCREW, M6X1X14	06106326AA	1



HEATER AND AIR CONDITIONING SWITCHES

ITEM #	PRODUCT DESCRIPTION	PART NUMBER	QTY NEEDED
1	CONTROL, A/C AND HEATER	6RK11DX9AB	1
2	SCREW, LARGE ROUND WASHER HEAD, M4.8X1.59X16	06106224AA	4

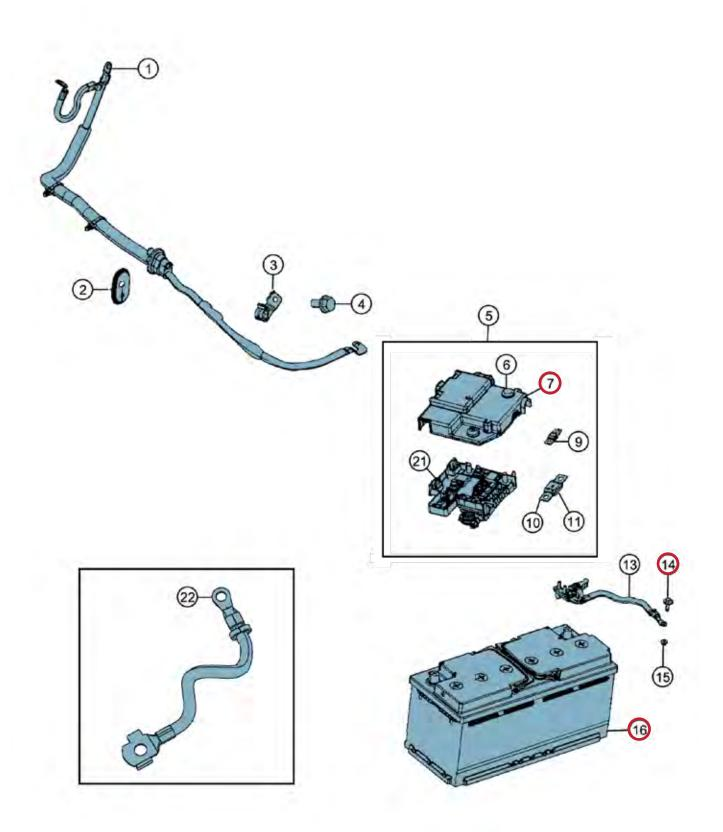


BATTERY TRAY AND SUPPORT

ITEM #	PRODUCT DESCRIPTION	PART NUMBER	QTY NEEDED
1	NUT, HEX LOCK, M8X1.25	06106135AA	1
2	BRACKET, BATTERY HOLD DOWN	68134585AA	1
3	BRACKET, BATTERY HOLD DOWN	68134584AA	1
4	BATTERY, STORAGE, [BCY]	BBH8F001AA	1
5	TUBE, BATTERY RETURN	04727608AA	1
6	SPACER, BATTERY TRAY	68114242AA	1
7	SCREW AND WASHER, HEX HEAD	06107065AA	4
8	TRAY, BATTERY	68169810AB	1
9	BOLT, HEX FLANGE HEAD, M6X1.00X16.00	06106318AA	2
10	CLIP, WIRING, STRAP, HOLD DOWN (NOT SHOWN IN DIAGRAM)	06106189AA	1
11	REINFORCEMENT (NOT SHOWN IN DIAGRAM)	68134301AA	1

[BCY] = 95 AMP BATTERY

PART INFORMATION HIGHLIGHTED IN RED ARE SHOWN IN ILLUSTRATION, BUT ARE NOT AVAILABLE ON USPS CONFIGURATIONS



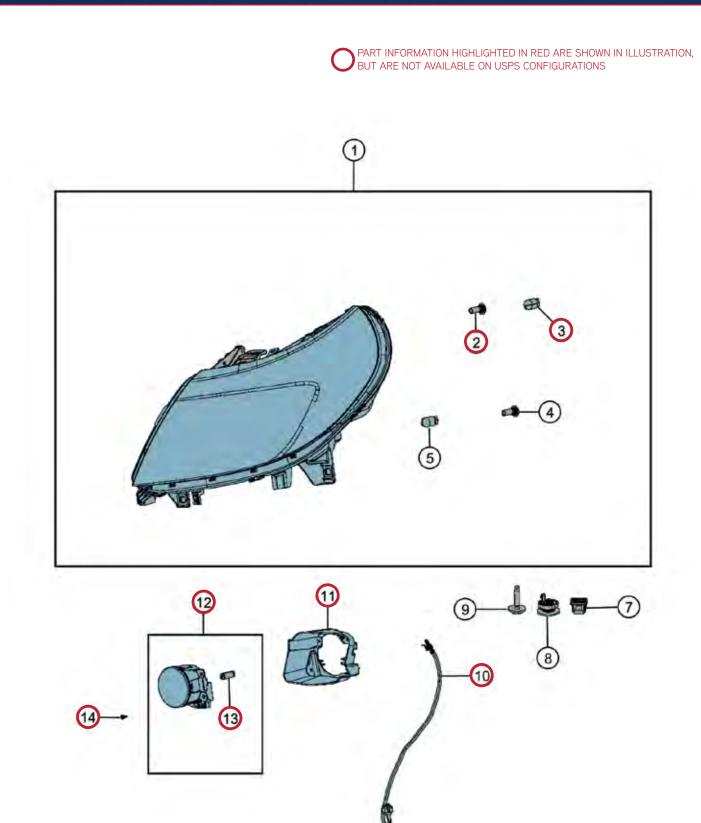
BATTERY WIRING

ITEM #	PRODUCT DESCRIPTION	PART NUMBER	QTY NEEDED
	WIRING, BATTERY		
1	WIRING, BATTERY POSITIVE	52112163AC	1
	WIRING, BATTERY POSITIVE, PDC TO ALTERNATOR AND STARTER	52112166AA	1
2	CLIP, BATTERY HARNESS	68169666AA	1
3	BRACKET, BATTERY WIRING	68197673AA	1
4	BOLT, HEX FLANGE HEAD, M8X1.25X16.0	06104195AA	1
5	FUSE BOX, BATTERY PLACE HOLDER, [BC3] AND/OR [HDG] AND/OR [BC1]	68283344AB	1
6	COVER, BATTERY, [BC3]	68109570AA	1
7	COVER, FUSEBLOCK		
8	FUSE, MIDI, 80 AMP (NOT SHOWN ON DIAGRAM)	68094336AA	1
9	FUSE, MIDI, 70 AMP, [BC3] AND/OR [HDG] AND/OR [BC1]	68172085AA	1
10	FUSE, MEGA, 250 AMP, [BC3] AND/OR [HDG] AND/OR [BC1]	68234719AA	1
11	FUSE, POWERVAL, CAL.5, [BC3] AND/OR [HDG] AND/OR [BC1]	68234780AA	1
12	FUSE, MEGAVAL 500 (NOT SHOWN ON DIAGRAM)	68354569AA	1
13	WIRING, BATTERY NEGATIVE	04727651AB	1
14	SCREW (NOT SERVICED)		
15	NUT, HEX LOCK, M8X1.00	06107048AA	2
16	BATTERY, REFER TO ILLUSTRATION 1005 FOR PART NUMBER (REFERENCE ONLY)		
17	CLIP, TUBE, BATTERY HARNESS TO BODY (NOT SHOWN ON DIAGRAM)	06107020AA	1
18	RETAINER (NOT SHOWN ON DIAGRAM)	06510566AA	1
19	BRACKET, WIRING, STARTER WIRING BRACKET TO TRANSMISSION (NOT SHOWN ON DIAGRAM)		
20	SCREW AND WASHER, HEX HEAD, M6X1X12, ALTERNATOR WIRING TO ENGINE BRACKET (NOT SHOWN ON DIAGRAM)		
21	FUSE BOX, BATTERY PLACE HOLDER, [BC3]	68230919AB	1
22	WIRING, ENGINE GROUND	04727654AC	1
23	BOLT, HEX FLANGE HEAD (NOT SHOWN IN DIAGRAM)	68121361AA	1

[BC1] = AUXILIARY POWER CONNECTOR

[BC3] = 12 VOLT INTERFACE BLOCK

[HDG] = REAR HEATER - A/C PREP PACKAGE

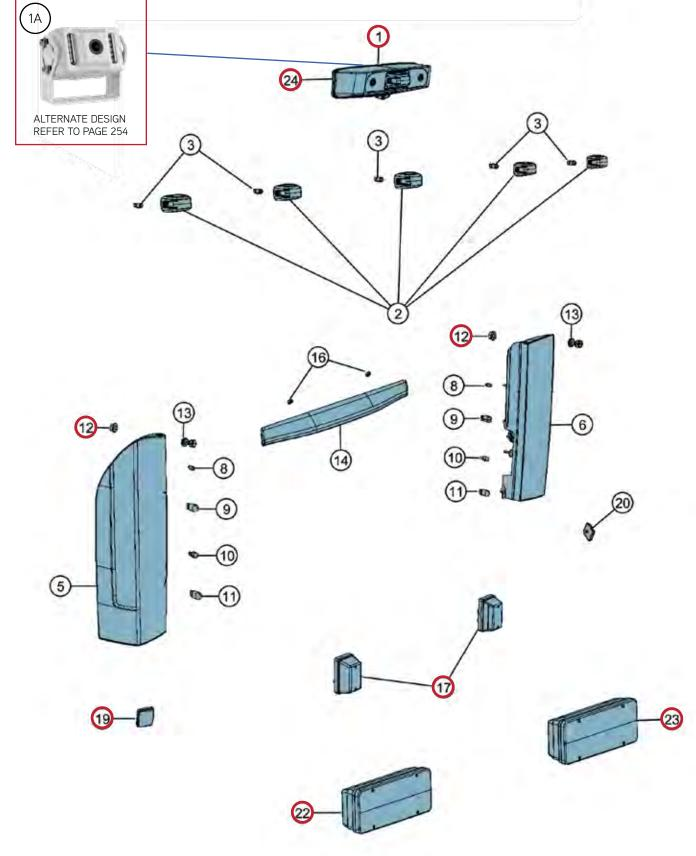


FRONT LAMP ASSEMBLY

ITEM #	PRODUCT DESCRIPTION	PART NUMBER	QTY NEEDED
	HEADLAMP		
1	RIGHT, [LMA]	04725944AK	1
	LEFT, [LMA]	04725945AK	1
2	BULB		
3	BULB, PARK AND TURN		
4	BULB, 7440/W21W	L0007440	1
5	BULB, WY5W	68099526AA	1
7	BUSHING, ISOLATOR	68100647AA	2
8	CLIP, RETAINING	06510654AA	2
9	SCREW, HEX HEAD, M6X1X16	06509747AA	6
10	WIRING, FOG LAMP JUMPER		
11	BRACKET, FOG LAMP		
12	LAMP, FRONT FOG, RIGHT AND LEFT		
13	BULB, HEADLAMP		
14	SCREW, PAN HEAD		

[LMA] = HALOGEN HEADLAMPS

PART INFORMATION HIGHLIGHTED IN RED ARE SHOWN IN ILLUSTRATION, BUT ARE NOT AVAILABLE ON USPS CONFIGURATIONS



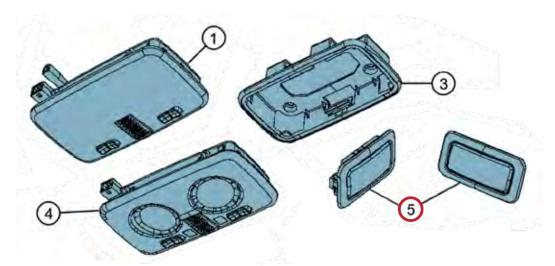
REAR LAMP ASSEMBLY

ITEM #	PRODUCT DESCRIPTION	PART NUMBER	QTY NEEDED
1	BEZEL, BACK UP CAMERA, BEZEL, INCLUDES CENTER CAB LAMP		
2	LAMP, CAB, [LNG], [XAC]	68169776AD	4
3	BULB, W3W	00153624	1
5	LAMP, TAIL, LEFT	04725947AD	1
6	LAMP, TAIL, RIGHT	04725946AD	1
7	GROMMET, LAMP (NOT SHOWN IN DIAGRAM)	68316663AA	2
	BULB, 921		
	RIGHT	L000921E	1
8	RIGHT (SYLVANIA)	P000921STS	1
	LEFT	L000921E	1
	LEFT (SYLVANIA)	P000921STS	1
	BULB, 7440/W21W		
9	LEFT AND RIGHT CLEAR AND SINGLE ELEMENT	L0007440	1
	LEFT AND RIGHT AMBER	L0007440NA	1
10	BULB, W3W	00153624	1
11	BULB, 7444NA	L0007443	1
12	NUT, HEX		
13	NUT, M6X1	68100472AA	4
14	LAMP, LICENSE PLATE	5MA21RXFAC	1
15	BULB, C5W, LICENSE PLATE BULB (NOT SHOWN IN DIAGRAM)	L0000C5W	2
16	NUT, HEX FLANGE, M6X1.00	06106024AA	4
17	LAMP, LICENSE PLATE		
19	BEZEL, PARK ASSIST		
20	BEZEL, FASCIA	68098863AB	1
22	LAMP, TAIL, LEFT		
23	LAMP, TAIL, RIGHT		

[LNG] = CLEARANCE LAMPS-REAR

[XAC] = PARKVIEW REAR BACK-UP CAMERA

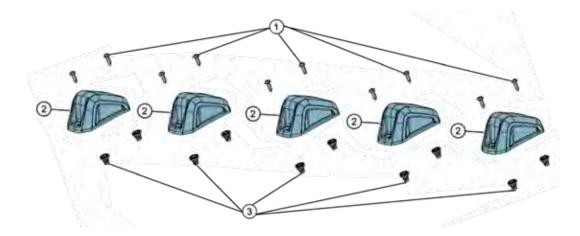
PART INFORMATION HIGHLIGHTED IN RED ARE SHOWN IN ILLUSTRATION, BUT ARE NOT AVAILABLE ON USPS CONFIGURATIONS



INTERIOR LAMP ASSEMBLY

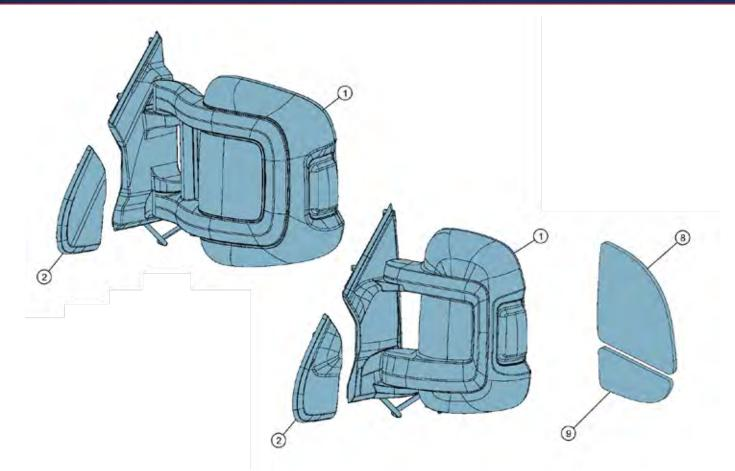
ITEM #	PRODUCT DESCRIPTION	PART NUMBER	QTY NEEDED
1	LAMP, DOME, [UDA], [UJA], [UAA] OR [UCA]	5NB60LDMAA	1
2	BULB, 12V 10W (NOT SHOWN IN DIAGRAM)	68096966AA	1
3	HOUSING, LAMP	5YU66LA6AA	1
4	LAMP, DOME, [UDA], [UJA], [UAA] OR [UCA]	5YC35LA6AA	1
5	LAMP, DOME		
6	BULB, 12V 15W (NOT SHOWN IN DIAGRAM)	68098331AA	2

[UDA], [UJA], [UAA] OR [UCA] = UCONNECT 3 WITH 5 DISPLAY



ROOF MARKER LAMP ASSEMBLY

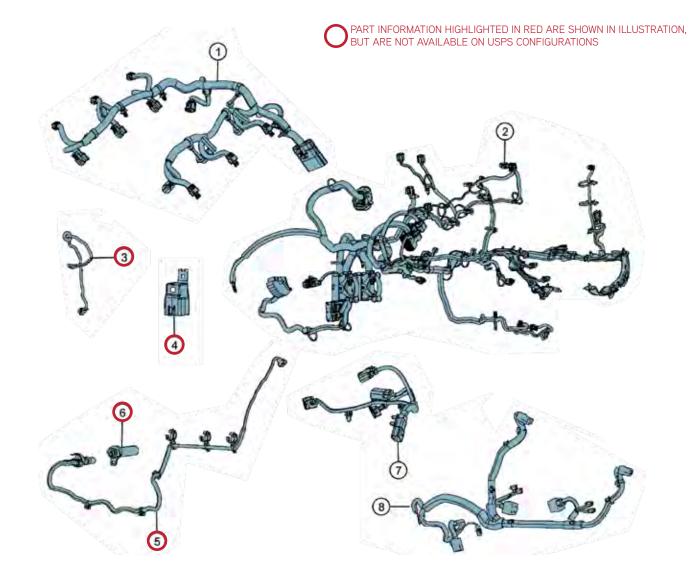
ITEM #	PRODUCT DESCRIPTION	PART NUMBER	QTY NEEDED
1	SCREW, PAN HEAD	06512041AA	10
2	LAMP, CAB	68232473AD	8
3	CLIP, LAMP	68224180AB	5



OUTSIDE MIRROR ASSEMBLY

ITEM #	PRODUCT DESCRIPTION	PART NUMBER	QTY NEEDED
	MIRROR, OUTSIDE REARVIEW, INCLUDES MIRROR GLASS		
1	RIGHT [GTR]	5VF00JXWAI	1
	LEFT [GTR]	5VF01JXWAI	1
	BEZEL, MIRROR		
2	RIGHT	1ZP63JXWAA	1
	LEFT	1ZP68JXWAA	1
3	SCREW, PAN HEAD LOCKING, MIRROR ATTACHING (NOT SHOWN IN DIAGRAM)	06512018AA	4
4	SCREW, LARGE ROUND WASHER HEAD (NOT SHOWN IN DIAGRAM)	06107013AA	8
5	BUSHING (NOT SHOWN IN DIAGRAM)	68094674AA	1
6	STUD (NOT SHOWN IN DIAGRAM)	68315273AA	5
7	LAMP, SIDE MARKER (NOT SHOWN IN DIAGRAM)	68374916AA	1
	GLASS, MIRROR REPLACEMENT, UPPER		
8	RIGHT [GTR]	68465079AA	1
	LEFT [GTR]	68465087AA	1
	GLASS, MIRROR REPLACEMENT, LOWER		
9	LEFT [GTR]	68095310AA	1
	RIGHT [GTR]	68095311AA	1
10	SCREW, [GTR] (NOT SHOWN IN DIAGRAM)	68154062AA	4

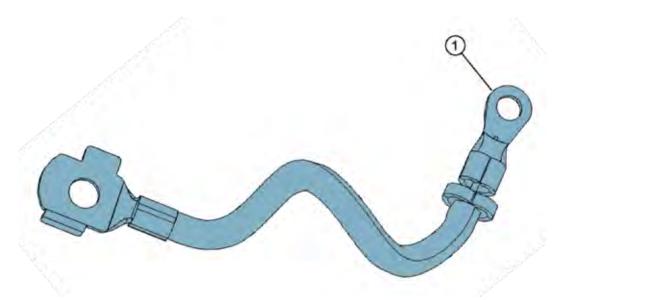
[GTR] = POWER FOLDING/HEATED MIRRORS



Engine Wiring - 3.6L

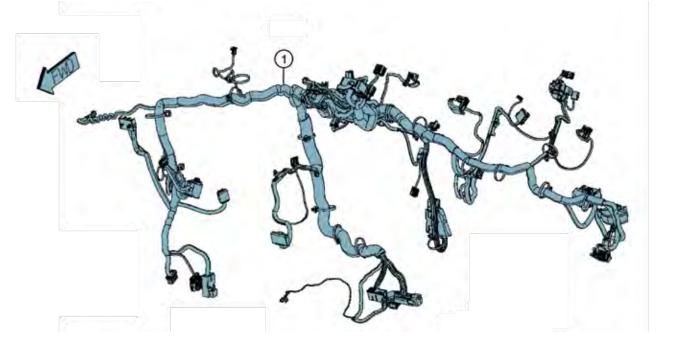
ITEM #	PRODUCT DESCRIPTION	PART NUMBER	QTY NEEDED
1	WIRING, INJECTOR	05148037AM	1
2	WIRING, ENGINE, [HAA]	68477729AB	1
3	WIRING, JUMPER, FUEL VAPOR SENSOR (REFERENCE ONLY)		
4	RELAY, RADIATOR FAN (NOT SERVICED)		
5	CORD, ENGINE BLOCK HEATER		
6	HEATER, ENGINE BLOCK		
7	WIRING, JUMPER, KNOCK, OIL PRESSURE, & TEMPERATURE SENSOR	68371469AA	1
8	WIRING, RADIATOR FAN, [HAA]	68478901AA	1
9	BRACKET, TRANSMISSION WIRING SUPPORT (NOT SHOWN IN DIAGRAM)	68081929AC	1

[HAA] = AIR CONDITIONING



Ground Strap

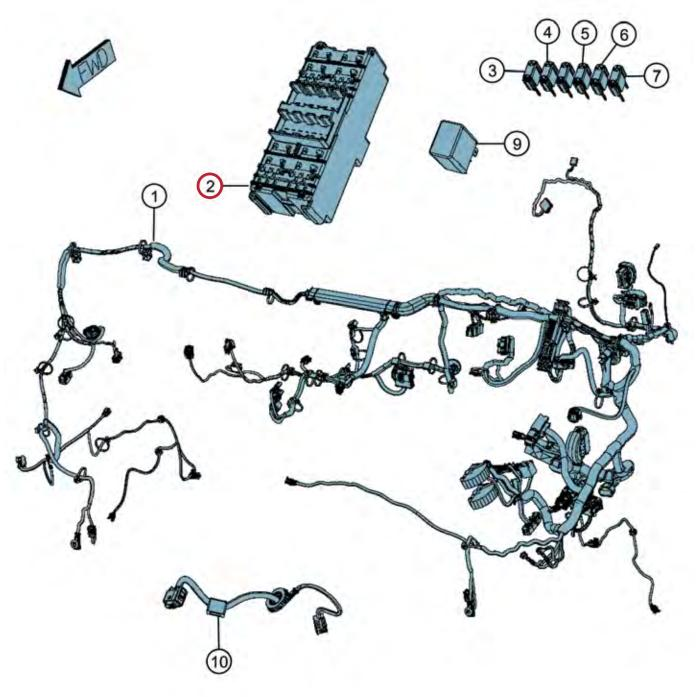
ITEM #	PRODUCT DESCRIPTION	PART NUMBER	QTY NEEDED
1	WIRING, ENGINE GROUND	04727654AC	1
2	BOLT, HEX FLANGE NUT (NOT SHOWN IN DIAGRAM)	68121361AA	1



Instrument Panel Wiring

ITEM #	PRODUCT DESCRIPTION	PART NUMBER	QTY NEEDED
1	WIRING, INSTRUMENT PANEL	68478222AB	1

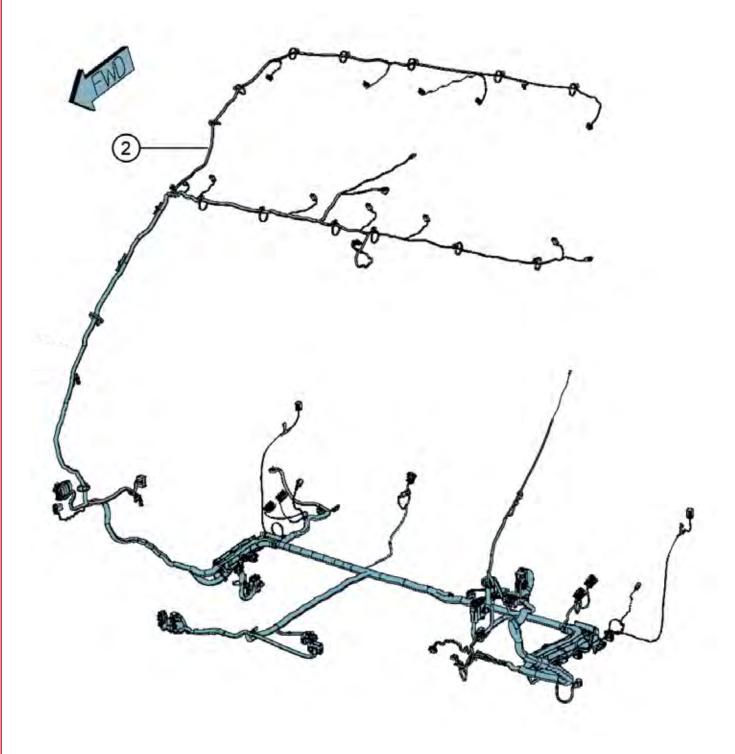
PART INFORMATION HIGHLIGHTED IN RED ARE SHOWN IN ILLUSTRATION, BUT ARE NOT AVAILABLE ON USPS CONFIGURATIONS



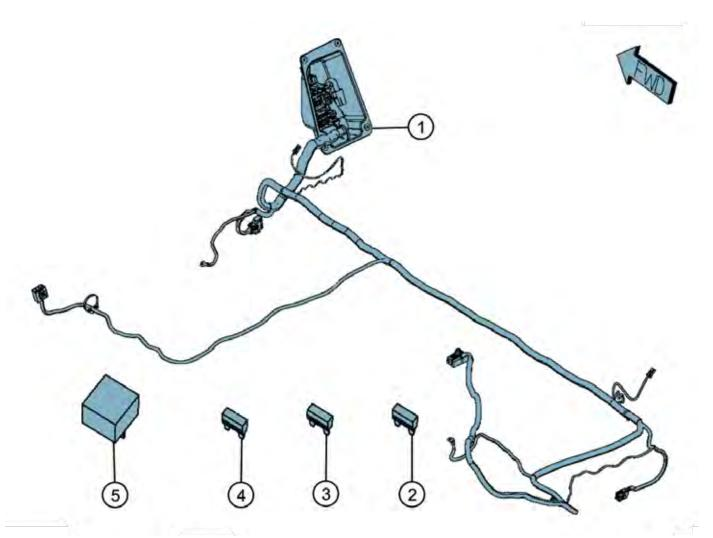
HEADLAMP TO DASH WIRING

ITEM #	PRODUCT DESCRIPTION	PART NUMBER	QTY NEEDED
1	WIRING, HEADLAMP TO DASH, [HAA], [GTB], [GTR], [LNJ], [LMK], [JKP]	68478506AB	1
2	JUNCTION BLOCK, ELECTRICAL (SERVICED IN ASSEMBLY)		
3	FUSE, MINI, 20 AMP, YELLOW	68096895AA	1
4	FUSE, MINI, 30 AMP, GREEN	68096897AA	1
5	FUSE, MINI, 7.5 AMP, BROWN	68094331AA	1
6	FUSE, MINI, 25 AMP, NATURAL, [HAA], [GTB], [GTR], [LNJ], [LMK], [JKP]	000ATM25	1
7	FUSE, MINI, 5 AMP, TAN	0000ATM5	1
	FUSE		
8	FUSE, GREEN 30 AMP (NOT SHOWN IN ASSEMBLY)	68428409AA	1
	FUSE, WHITE 25 AMP (NOT SHOWN IN ASSEMBLY)	68489990AA	1
9	RELAY, ELECTRICAL	06106094AA	1
10	WIRING, JUMPER, TIRE AIR PRESSURE	68217824AC	1

- [GTB] = WIDE POWER HEATED MIRRORS
- [GTR] = POWER FOLDING/HEATED MIRRORS
- **[HAA]** = AIR CONDITIONING
- [JKP] = 12V REAR AUXILIARY POWER OUTLET
- [LMK] = DAYTIME RUNNING HEADLAMPS
- [LNJ] = FRONT FOG LAMPS



ITEM #	PRODUCT DESCRIPTION	PART NUMBER	QTY NEEDED
2	WIRING, BODY	68486105AB	1



OPTIONAL CAB BODY WIRING

ITEM #	PRODUCT DESCRIPTION	PART NUMBER	QTY NEEDED
1	WIRING, BODY, INTERIOR, OPTIONAL CAB, [BC3], [BC1], [HDG]	68478303AB	1
2	FUSE, MINI, 7.5 AMP, BROWN	68094331AA	1
3	FUSE, MINI, 20 AMP, YELLOW	68096895AA	1
4	FUSE, MINI, 10 AMP, RED [HAA]	68094332AA	1
	RELAY, ELECTRICAL		
5	SUPPLIER # 46520422	68150127AA	1
	BROWN REMOTE SWITCH 10/20A	68218393AA	1

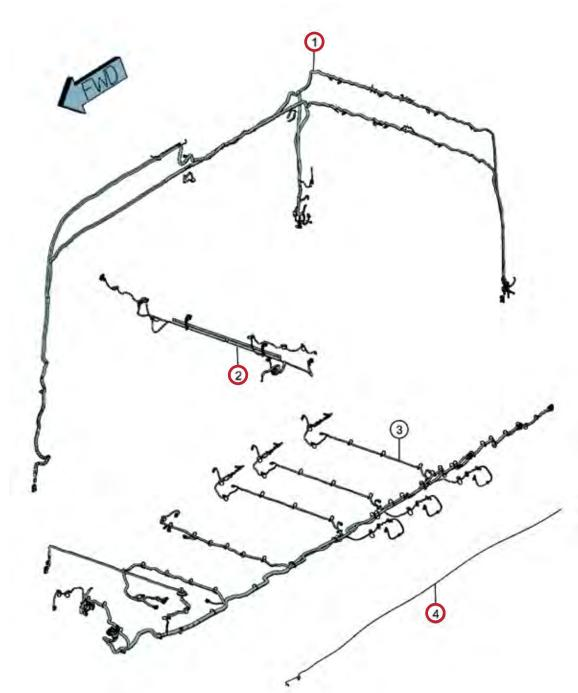
[BC1] = AUXILIARY POWER CONNECTOR

[BC3] = 12 VOLT INTERFACE BLOCK

[HAA] = AIR CONDITIONING

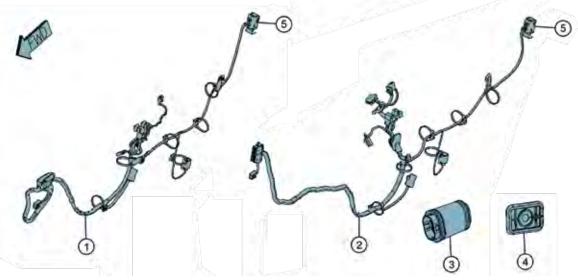
[HDG] = REAR HEATER - A/C PREP PACKAGE

PART INFORMATION HIGHLIGHTED IN RED ARE SHOWN IN ILLUSTRATION, BUT ARE NOT AVAILABLE ON USPS CONFIGURATIONS



CHASSIS AND UNDERBODY WIRING

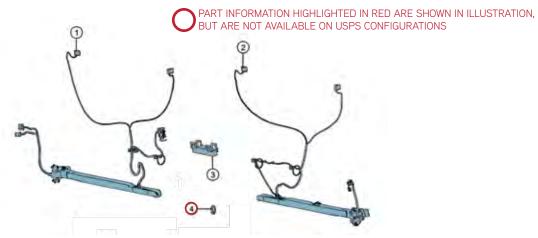
ITEM #	PRODUCT DESCRIPTION	PART NUMBER	QTY NEEDED
1	WIRING, BODY RIGHT		
2	WIRING, TAIL LAMP JUMPER		
3	WIRING, BODY LEFT	68096895AB	1
4	WIRING, CAMERA		



FRONT DOOR WIRING

ITEM #	PRODUCT DESCRIPTION	PART NUMBER	QTY NEEDED
1	WIRING, FRONT DOOR, RIGHT FRONT DOOR, [GTR]	68422218AC	1
2	WIRING, FRONT DOOR, LEFT FRONT DOOR, [GTR]	68478414AB	1
3	GROMMET, WIRING	68186826AA	1
4	PLUG	68134603AA	1
5	HARNESS, WIRING	68462445AA	2

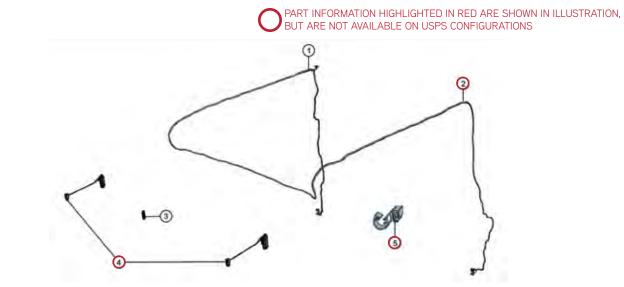
[GTR] = POWER FOLDING/HEATED MIRRORS



REAR DOOR WIRING

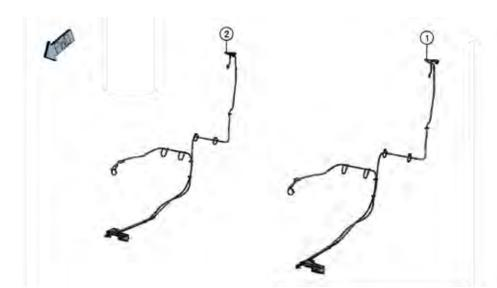
ITEM #	PRODUCT DESCRIPTION	PART NUMBER	QTY NEEDED
1	WIRING, REAR DOOR, RIGHT, [GLF]	68460501AA	1
2	WIRING, REAR DOOR, LEFT, [GLF]	68460701AA	1
	BRACKET, WIRE HARNESS		
3	LEFT, [GLF]	68095872AA	1
	RIGHT, [GLF]	68095873AA	1
4	GROMMET, WIRING		

[GLF] = 260 DEG OPENING REAR HINGED DOORS



SIDE DOOR AND LIFTGATE WIRING

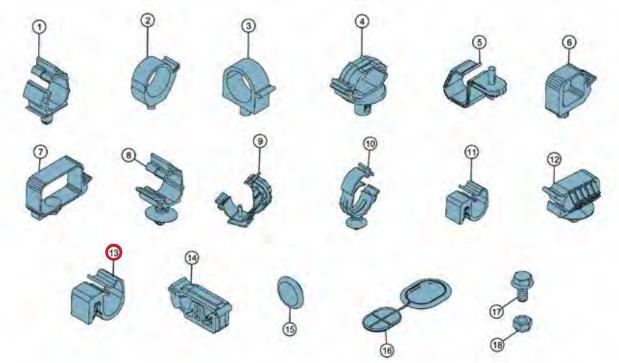
ITEM #	PRODUCT DESCRIPTION	PART NUMBER	QTY NEEDED
1	WIRING, SLIDING DOOR RIGHT, [GK8] AND/OR [GKS]	04727677AF	1
2	WIRING, SLIDING DOOR LEFT		
3	CONNECTOR PLATE, WIRING, DOOR SIDE	68100641AB	1
4	CONNECTOR PLATE, WIRING, BODY SIDE		
5	CLIP		



SEAT WIRING

ITEM #	PRODUCT DESCRIPTION	PART NUMBER	QTY NEEDED
1	WIRING, PASSENGER SEAT	68240435AA	1
2	WIRING, DRIVER SEAT		

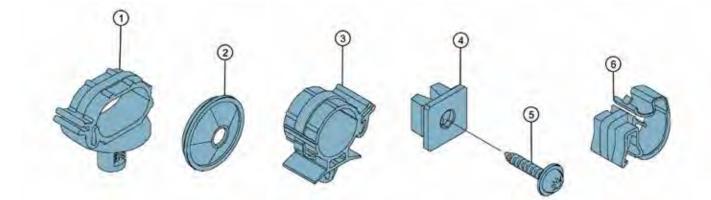




MISCELLANEOUS CLIPS, INSULATORS, PLUGS AND STRAPS

ITEM #	PRODUCT DESCRIPTION	PART NUMBER	QTY NEEDED
1	CLIP, CABLE, [GLF]	68201933AA	3
2	CLIP, WIRING	68324628AA	1
3	CLIP	06510646AA	2
4	CLIP, WIRING	68118156AA	2
5	CLIP	68134656AA	1
6	CLIP, RETAINING	06106644AA	1
7	CLIP	06107047AA	2
8	CLIP	06510621AA	1
9	CLIP	68398681AA	4
10	CLIP, TUBE	06510632AA	1
11	CLIP, WIRING	68163172AA	1
12	CLIP, CABLE	68073602AA	1
13	CLIP, WIRING		
14	CLIP, RETAINING	68134021AA	1
15	PLUG, BODY, RUBBER	06106634AA	3
16	PLUG, BODY	68134024AA	2
17	SCREW, HEX HEAD, M8	68132528AA	4
18	NUT, HEX LOCK, M8X1.00	06107048AA	1

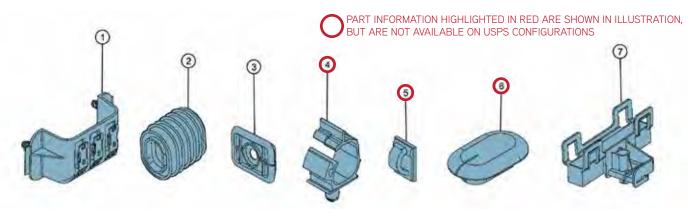
[GLF] = 260 DEG OPENING REAR HINGED DOORS



MISCELLANEOUS SCREWS, BOLTS, NUTS, WASHERS AND FASTENERS

ITEM #	PRODUCT DESCRIPTION	PART NUMBER	QTY NEEDED
1	CLIP, WIRING	68118156AA	2
2	O RING	68134030AA	1
3	FASTENER	68134958AA	1
4	NUT, SNAP IN	68094455AA	3
5	SCREW, ROUND WASHER HEAD TAPPING, [BC3]	06107023AA	4
6	CLIP, WIRING	68163172AA	1

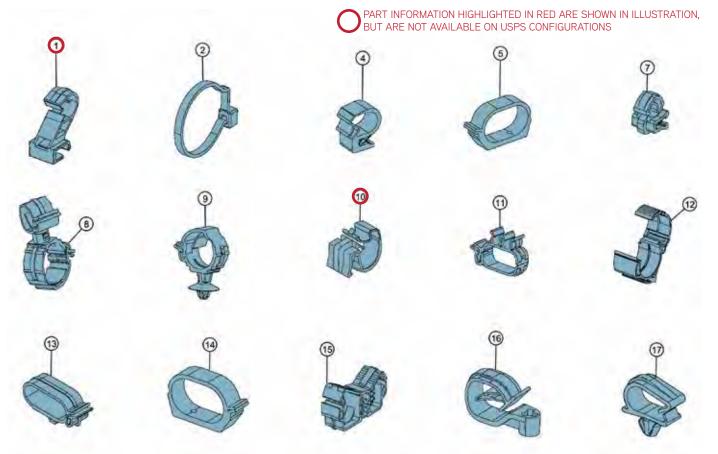
[BC3] = 12 Volt Interface Block



MISCELLANEOUS DOOR FASTENERS

ITEM #	PRODUCT DESCRIPTION	PART NUMBER	QTY NEEDED
1	BRACKET, CABLE MOUNTING	68167010AA	1
2	GROMMET, WIRING	68186826AA	1
3	PLUG	68134603AA	1
4	CLIP, CABLE		
5	CLIP, WIRING		
6	GROMMET, WIRING		
	BRACKET, WIRE HARNESS		
7	LEFT, [GLF]	68095872AA	1
	RIGHT, [GLF]	68095873AA	1

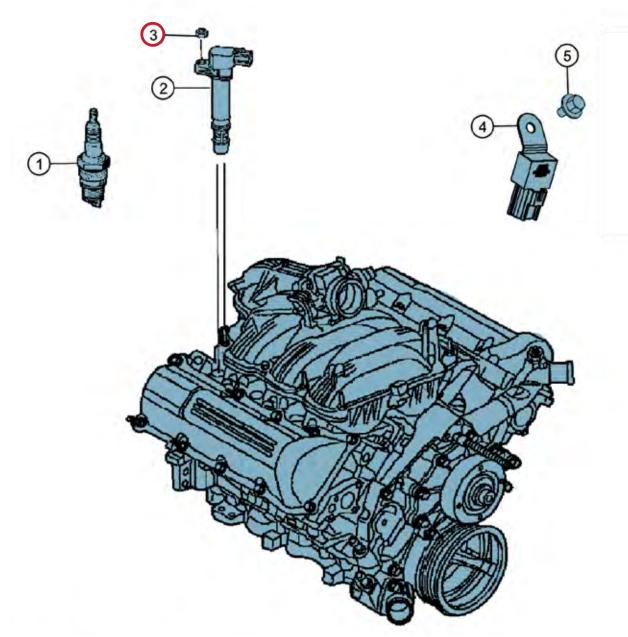
[GLF] = 260 DEG OPENING REAR HINGED DOORS



PASSENGER COMPARTMENT AND BODY HARNESS FASTEN-ERS

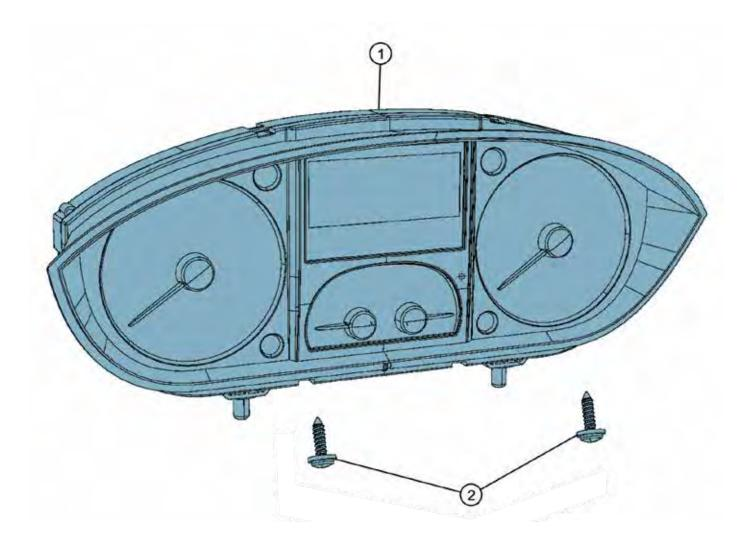
ITEM #	PRODUCT DESCRIPTION	PART NUMBER	QTY NEEDED
1	CLIP		
2	CLIP, Wiring	06106188AA	1
4	CLIP, Wiring	68163172AA	1
5	CLIP	06510645AA	3
7	CLIP, Wiring	06510647AA	4
8	CLIP, Tube	06510628AA	1
9	CLIP	06510586AA	6
10	CLIP		
11	FASTENER	68134905AA	1
12	CLIP	06510617AA	2
13	CLIP	68150108AA	3
14	CLIP	06510282AA	1
15	CLIP	06510598AA	1
16	CLIP	06510623AA	2
17	CLIP	06510626AA	15

PART INFORMATION HIGHLIGHTED IN RED ARE SHOWN IN ILLUSTRATION, BUT ARE NOT AVAILABLE ON USPS CONFIGURATIONS



SPARK PLUGS, IGNITION WIRES, IGNITION COIL AND CAPACITORS

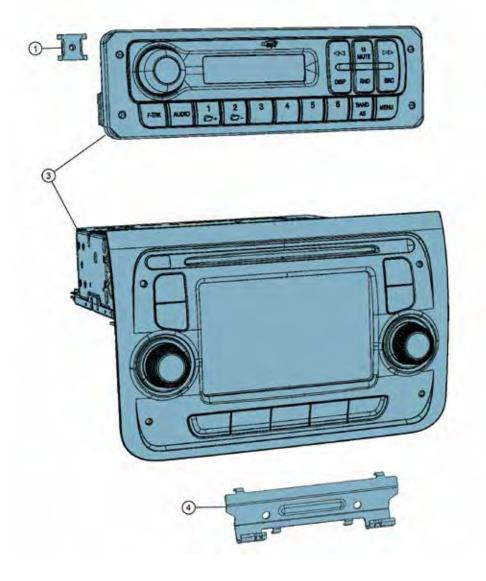
ITEM #	PRODUCT DESCRIPTION	PART NUMBER	QTY NEEDED
1	SPARK PLUG	SP149125AF	6
2	COIL, IGNITION	05149168AJ	6
3	SCREW, HEX FLANGE HEAD, M6X1.00X60.00 (SERVICED IN COIL ASSEMBLY)		
4	CAPACITOR, IGNITION	68080837AB	2
5	BOLT, HEX FLANGE HEAD, M6X1.00X12.00	06502993	2



INSTRUMENT PANEL CLUSTER

ITEM #	PRODUCT DESCRIPTION	PART NUMBER	QTY NEEDED
1	CLUSTER, INSTRUMENT PANEL, [JCJ]	68472804AB	1
2	SCREW	06509682AA	4

[JCJ] = MPH PRIMARY SPEEDOMETER



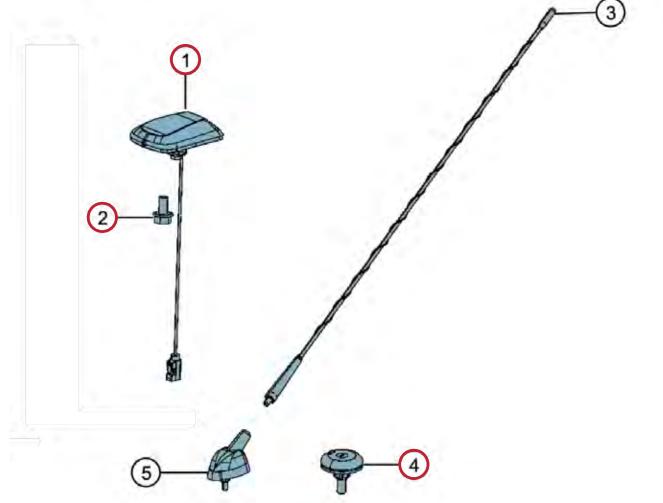
RADIO

ITEM #	PRODUCT DESCRIPTION	PART NUMBER	QTY NEEDED
1	NUT, SPRING U TYPE	06509756AA	4
2	SCREW (NOT SHOWN IN DIAGRAM)	06107091AA	4
3	RADIO, MULTI MEDIA, [UAA], [UDA], [UCA]	6ZH43LXFAC	1
4	BRACKET, RADIO	68158687AA	2
5	NUT, M5X0.8 (NOT SHOWN IN DIAGRAM)	06102443AA	2
6	WIRING, JUMPER, GROUND (NOT SHOWN IN DIAGRAM)		
7	CLIP, U TYPE, [X81] (NOT SHOWN IN DIAGRAM)	06510582AA	1
8	MODULE, TELEMATICS (NOT SHOWN IN DIAGRAM)		

[UAA], [UCA], [UDA] = UCONNECT 3 WITH 5 DISPLAY

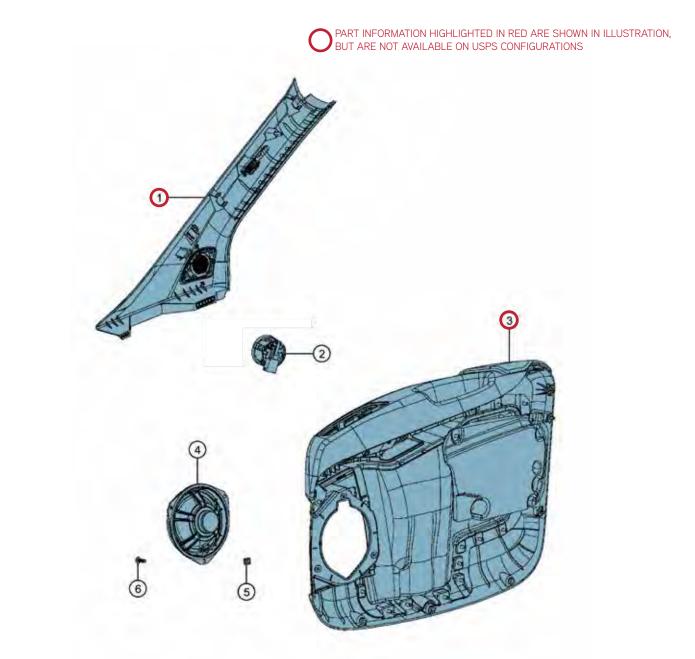
[X81] = INSTRUMENT PANEL PARTS MODULE

PART INFORMATION HIGHLIGHTED IN RED ARE SHOWN IN ILLUSTRATION, BUT ARE NOT AVAILABLE ON USPS CONFIGURATIONS



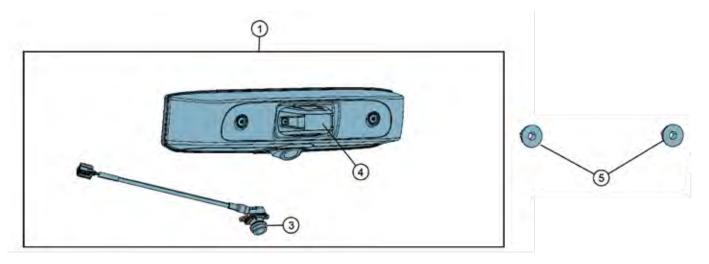
ANTENNA

ITEM #	PRODUCT DESCRIPTION	PART NUMBER	QTY NEEDED
1	ANTENNA, CABLE & BASE ASSY		
2	SCREW, HEX HEAD, M6X1.00X13.00		
3	MAST, ANTENNA	68169773AA	1
4	PLUG, RADIO, DELETE		
5	SUPPORT, ANTENNA	68169512AA	1



SPEAKERS, AMPLIFIER AND SUB WOOFER

ITEM #	PRODUCT DESCRIPTION	PART NUMBER	QTY NEEDED
1	MOLDING, A PILLAR (REFERENCE ONLY)		
2	SPEAKER, TWEETER	68073734AA	1
3	PANEL ASSEMBLY, FRONT DOOR TRIM (REFERENCE ONLY)		
4	SPEAKER, WOOFER	68073732AA	1
5	NUT, SNAP IN	68094455AA	3
6	SCREW, TAPPING	06107079AA	1



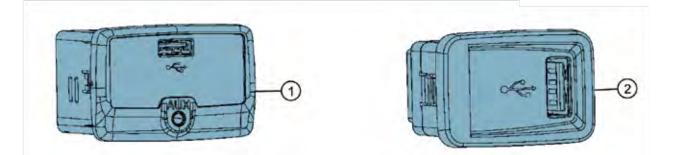
REAR VIEW CAMERA SYSTEM

ITEM #	PRODUCT DESCRIPTION	PART NUMBER	QTY NEEDED
1	BEZEL, BACK UP CAMERA, BEZEL, [XAC], [MWJ]	6RZ04RXFAB	1
3	CAMERA, REAR VIEW, [XAC], [MWJ]	68417057AA	1
4	LAMP, CAB, [LNG], [XAC]	68169776AD	4
5	NUT, M6X1.00	06106984AA	2

[LNG] = CLEARANCE LAMPS-REAR

[MWJ] = HIGH ROOF

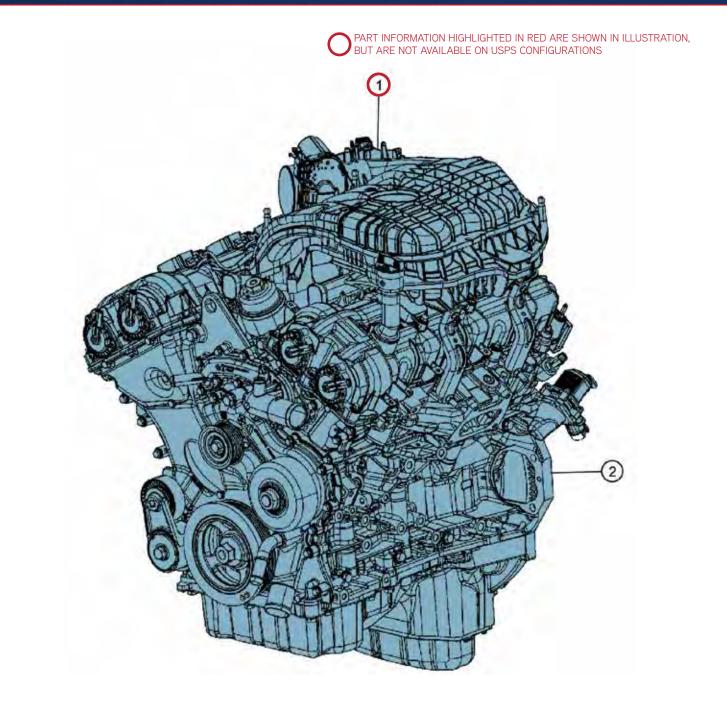
[XAC] = PARKVIEW REAR BACK-UP CAMERA



UCONNECT MEDIA AND CHARGING CENTERS

ITEM #	PRODUCT DESCRIPTION	PART NUMBER	QTY NEEDED
	USB PORT, MEDIA HUB		
1	USB PORT	5NX49JXWAA	1
	USB PORT, [UAA], [UDA], [UCA], [UAB], [UDB], [UCB], [UJA], [UJB]	6KG69LXHAA	1
2	USB, CHARGING PORT	68212468AA	1

[UAA], [UCA], [UDA], [UAB], [UCB], [UDB], [UJA], [UJB] = Uconnect 3 NAV with 5 Display



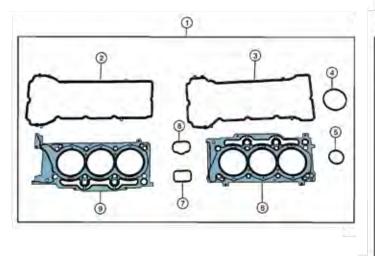
ENGINE ASSEMBLY

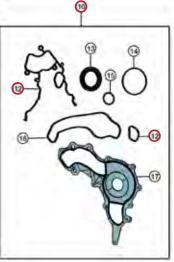
ITEM #	PRODUCT DESCRIPTION	PART NUMBER	QTY NEEDED
1	ENGINE, COMPLETE (REFERENCE ONLY)		
2	ENGINE KIT. LONG BLOCK	68426944AA	1

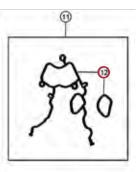


IMPORTANT NOTE***WHEN A LONG BLOCK ENGINE IS REPLACED, NEW OR REMANUFACTURED THE FASTENERS FOR THE TRANSMISSION BRACKET TO TRANSMISSION CASE MUST BE REPLACED BECAUSE THE ORIGINAL FASTENERS ARE A ONE TIME USE ONLY. ORDER FASTENER KIT PN 68329056AA.

PART INFORMATION HIGHLIGHTED IN RED ARE SHOWN IN ILLUSTRATION, BUT ARE NOT AVAILABLE ON USPS CONFIGURATIONS

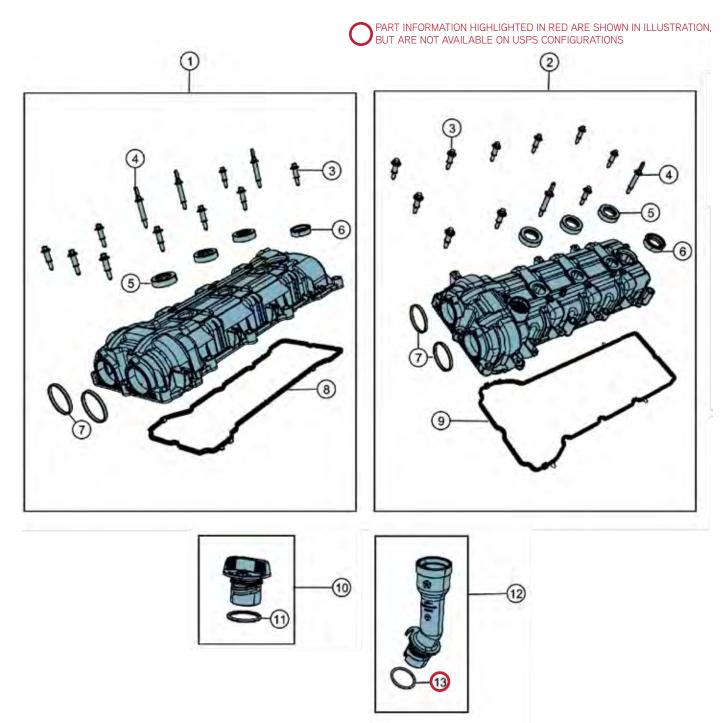






ENGINE GASKET/INSTALL KITS

ITEM #	PRODUCT DESCRIPTION	PART NUMBER	QTY NEEDED
1	GASKET KIT, ENGINE, UPPER	68297850AC	1
2	GASKET, CYLINDER HEAD COVER, LEFT	05184596AE	1
3	GASKET, CYLINDER HEAD COVER, RIGHT	05184595AE	1
4	GASKET, THROTTLE BODY	05281822AA	1
5	SEAL, RIGHT & LEFT, CYLINDER HEAD COVER	05184855AB	2
6	GASKET, CYLINDER HEAD, RIGHT SIDE	05184456AI	1
7	GASKET, INTAKE PLENUM	05281823AA	6
8	GASKET, INTAKE MANIFOLD	05281824AA	6
9	GASKET, CYLINDER HEAD, LEFT SIDE	05184455AJ	1
10	GASKET KIT, ENGINE, LOWER (REFERENCE ONLY)		
11	GASKET KIT, CHAIN CASE COVER	68078604AA	1
12	GASKET, CHAIN CASE COVER, SERVICED IN ITEM 10 OR 11 (SERVICED IN ASSEMBLY)		
13	SEAL, CRANKSHAFT OIL, FRONT	68079589AA	1
14	SEAL, THERMOSTAT	04893377AA	1
15	O RING, OIL PICK UP TUBE	05184908AB	1
16	GASKET, CROSSOVER WATER OUTLET	05184454AE	1
17	GASKET, WATER PUMP	68087340AA	1

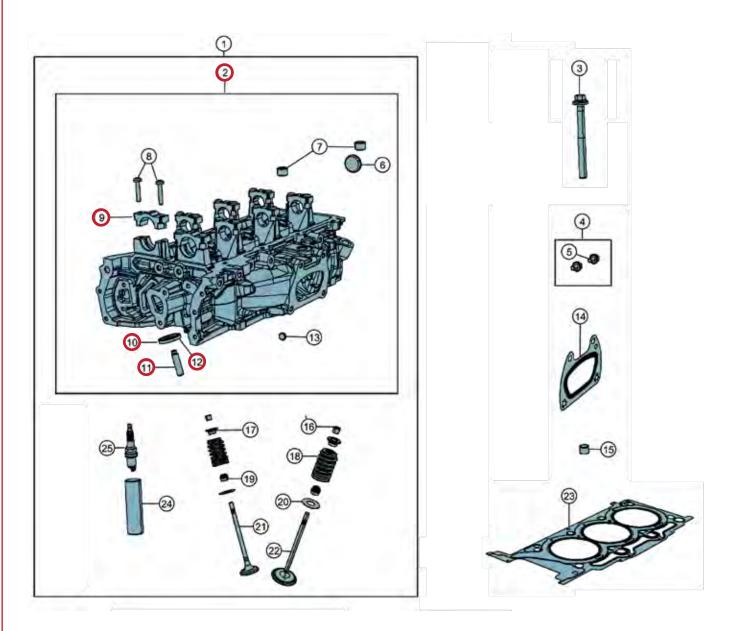


ENGINE COMPONENTS

CYLINDER HEAD COVERS

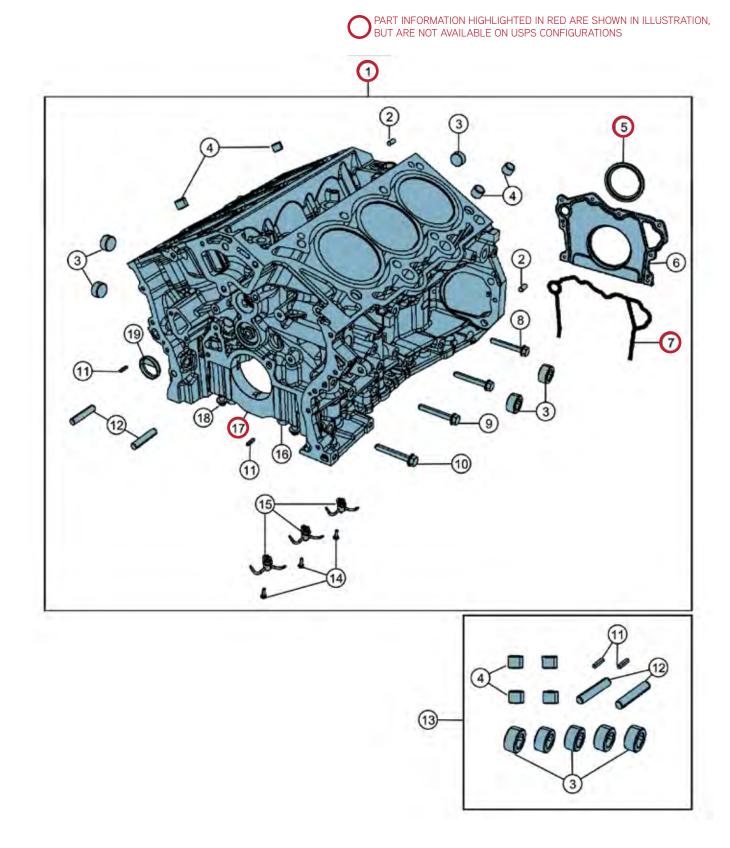
ITEM #	PRODUCT DESCRIPTION	PART NUMBER	QTY NEEDED
1	COVER, CYLINDER HEAD, RIGHT	05184068AN	1
2	COVER, CYLINDER HEAD, LEFT	05184069AN	1
3	BOLT, HEX FLANGE HEAD, M6X1.00X37.00, MOUNTING RIGHT SIDE, CYLINDER HEAD COVER TO CYLINDER HEAD	06509451AA	10
4	STUD, DOUBLE ENDED, M6-1.00X79.70, MOUNTING RIGHT SIDE, CYLINDER HEAD COVER TO CYLINDER HEAD	06509450AA	3
5	GASKET, SPARK PLUG WELL, RIGHT SIDE	05184778AB	3
6	SEAL, CAMSHAFT SENSOR, RIGHT AND LEFT	05184772AB	1
7	SEAL, RIGHT & LEFT	05184855AB	2
8	GASKET, CYLINDER HEAD COVER, RIGHT	05184595AE	1
9	GASKET, CYLINDER HEAD COVER, LEFT	05184596AE	1
10	CAP, ENGINE OIL, FILL	04893232AA	1
11	O RING, OIL FILLER CAP	68029299AA	1
12	TUBE, OIL FILLER	04893317AA	1
13	O RING, SERVICED WITH ITEM 12 OIL FILLER TUBE (SERVICED IN ASSEMBLY)		





CYLINDER HEADS

ITEM #	PRODUCT DESCRIPTION	PART NUMBER	QTY NEEDED
	HEAD, CYLINDER, WITH VALVES		
	RIGHT SIDE	68141352AD	1
1	LEFT SIDE	68227451AA	1
	LEFT SIDE (REMANUFACTURED)	R3602014AA	1
	RIGHT SIDE (REMANUFACTURED)	R3620112AA	1
2	HEAD, CYLINDER, PARTIAL MACHINED (SERVICED IN ASSEMBLY)		
3	BOLT, HEX WASHER HEAD, M12X1.50X130.00, MOUNTING, CYLINDER HEAD TO CYLINDER BLOCK	06509564AA	16
4	BOLT KIT, CYLINDER HEAD OIL GALLERY (CYLINDER HEAD OIL GALLERY BOLT IS ALSO NOW INCLUDED WITH COMPLETE CYLINDER HEAD ASSEMBLY)	68154699AA	1
5	BOLT, HEX FLANGE HEAD, M8X1.25X12.00 (CYLINDER HEAD OIL GALLERY BOLT IS ALSO NOW INCLUDED WITH COMPLETE CYLINDER HEAD ASSEMBLY)	06104194AA	2
6	PLUG, CORE, 1.25 DIAMETER, RIGHT CYLINDER HEAD	04556020AB	1
7	PLUG, PIPE, .375-18X.475, RIGHT CYLINDER HEAD	06036308AA	3
8	BOLT, 6 LOBE RECESSED HEAD, M6X1.00X34.00	06509455AA	16
9	CAP, CAMSHAFT BEARING, SERVICED WITH CYLINDER HEAD (SERVICED IN ASSEMBLY)		
10	SEAT, EXHAUST VALVE, SERVICED WITH CYLINDER HEAD (SERVICED IN ASSEMBLY)		
11	GUIDE, VALVE, SERVICED WITH CYLINDER HEAD (SERVICED IN ASSEMBLY)		
12	SEAT, INTAKE VALVE, SERVICED WITH CYLINDER HEAD (SERVICED IN ASSEMBLY)		
13	BALL, LEFT CYLINDER HEAD	00104919	2
14	GASKET, EXHAUST FLANGE TO CYLINDER HEAD	68093232AA	2
15	DOWEL PIN, MOUNTING, CYLINDER HEAD TO CYLINDER BLOCK	05240849	4
16	LOCK, VALVE SPRING RETAINER	04663722	48
17	RETAINER, VALVE SPRING	05184126AB	24
18	SPRING, VALVE	05184060AN	24
19	SEAL, VALVE GUIDE	05184168AB	24
20	SEAT, VALVE SPRING	05184167AB	24
21	VALVE, INTAKE, STANDARD	05184127AC	12
22	VALVE, EXHAUST, STANDARD	05184128AE	12
	GASKET, CYLINDER HEAD		
23	GASKET, CYLINDER HEAD, LEFT SIDE	05184455AJ	1
	GASKET, CYLINDER HEAD, RIGHT SIDE	05184456AI	1
24	TUBE, SPARK PLUG	05184436AD	6
25	SPARK PLUG	SP149125AF	6



CYLINDER BLOCK AND HARDWARE

ITEM #	PRODUCT DESCRIPTION	PART NUMBER	QTY NEEDED
1	ENGINE KIT, SHORT BLOCK, SHORT BLOCK ENGINES ARE NO LONGER SERVICED PLEASE REFER ILLUSTRATION 115 FOR SERVICE ENGINES (SERVICED IN ASSEMBLY)		
2	DOWEL, MOUNTING, TRANSMISSION TO CYLINDER BLOCK	06102439AA	2
3	PLUG, PIPE, M24X1.50, ITEM 13 (PIN KIT ALSO CONTAINED IN SHORT BLOCK ENGINE KIT. ALL PLUGS AND DOWEL PINS MUST BE INSTALLED ON CYLINDER BLOCK BEFORE INSTALLING ENGINE, MOUNTING, OIL GALLERY)	06510082AA	1
4	DOWEL PIN, ITEM 13 (PIN KIT ALSO CONTAINED IN SHORT BLOCK ENGINE KIT. ALL PLUGS AND DOWEL PINS MUST BE INSTALLED ON CYLINDER BLOCK BEFORE INSTALLING ENGINE., MOUNTING, CYLINDER HEAD TO CYLINDER BLOCK)	05240849	4
5	SEAL, CRANKSHAFT OIL, REAR, SERVICED WITH ITEM 6 CRANKSHAFT REAR OIL SEAL AND RETAINER (SERVICED IN ASSEMBLY)		
6	RETAINER AND SEAL, CRANKSHAFT REAR OIL	68223854AA	1
7	GASKET, CRANKSHAFT REAR OIL SEAL RETAINER, SERVICED WITH ITEM 6 CRANKSHAFT REAR OIL SEAL AND RETAINER (SERVICED IN ASSEMBLY)		
8	BOLT AND CONED WASHER, HEX HEAD, M6X1.00X20.00	06509210AA	8
9	BOLT, HEX HEAD, M8X1.25X40.00, MOUNTING, MAIN BEARING CROSS BAR TO CYLINDER BLOCK	06509171AA	1
10	BOLT, HEX HEAD, M8X1.25X58.00	06509170AA	7
11	PIN, DOWEL, MOUNTING, TIMING COVER TO CYLINDER BLOCK	06100997	2
12	PIN	06505758AA	1
13	PIN KIT, SHORT BLOCK ENGINE, ITEM 13 PIN KIT ONLY SERVICED IN SHORT BLOCK ENGINE KIT. ALL PLUGS AND DOWEL PINS MUST BE INSTALLED ON CYLINDER BLOCK BEFORE INSTALLING ENGINE (SERVICED IN ASSEMBLY)		
14	BOLT, PAN HEAD, M5X.08X16.00	06104136AA	3
15	JET, PISTON OIL COOLER	68088092AB	3
16	BOLT, HEX FLANGE HEAD, M11X1.50X94.00	06509563AA	8
17	CAP, MAIN, SERVICED IN LONG BLOCK ENGINE (SERVICED IN ASSEMBLY)		
18	BOLT, HEX FLANGE HEAD, M8X1.25X97.00	06509565AA	8
19	PLUG, CORE, 1.25 DIAMETER	04556020AB	1

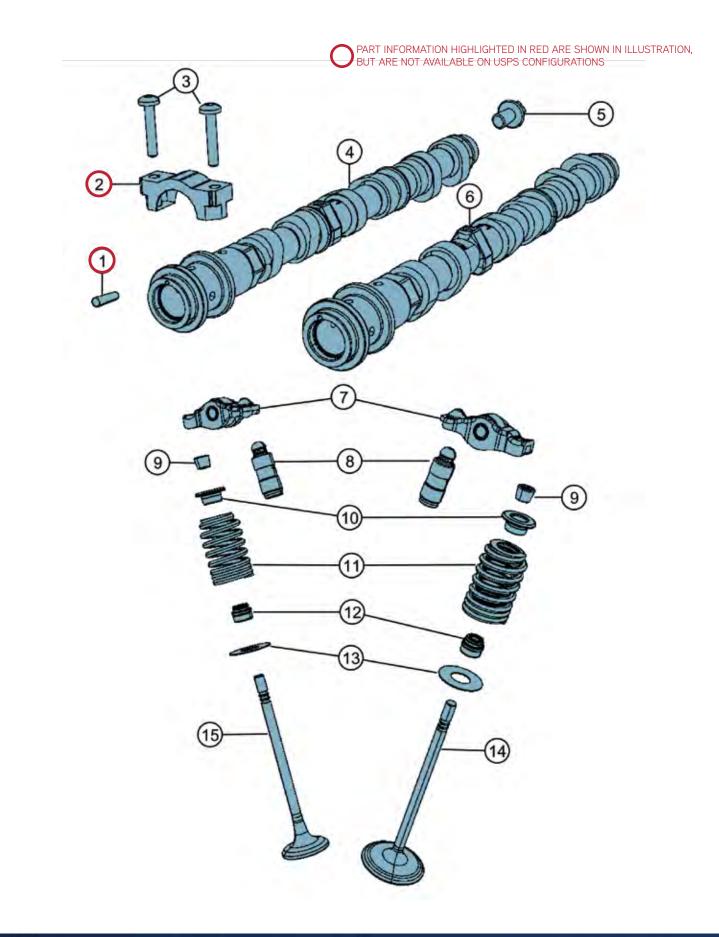
PART INFORMATION HIGHLIGHTED IN RED ARE SHOWN IN ILLUSTRATION, BUT ARE NOT AVAILABLE ON USPS CONFIGURATIONS

B TECH TIP

NOTE: FOR ALL PROMASTER (VF) 3.6L/62TE EQUIPPED VEHICLES: IF THE TRANSMISSION BRACKET TO THE TRANSMISSION CASE FASTENERS ARE REMOVED DURING SERVICING, THE FASTENERS (PART NUMBER 06511385AS) ARE ONE TIME USAGE, AND MUST BE REPLACED, AND PROPERLY TORQUED TO 105 NM. VEHICLES BUILT PRIOR TO 10/23/2015 REQUIRES SERVICE KIT P/N 68461214AA; INCLUDES TRANSMISSION ISOLATOR P/N 68264483AA, AND ADAPTATION BRACKET 68264479AA, FASTENER SERVICE KIT P/N 68329056AA. VEHICLES BUILT AFTER ON OR AFTER 10/23/2015 WILL REQUIRE ONLY THE FASTENER SERVICE KIT P/N 68329056AA. THE VVT ACTUATOR'S P/N 05184101A* MUST ALSO BE REPLACED.

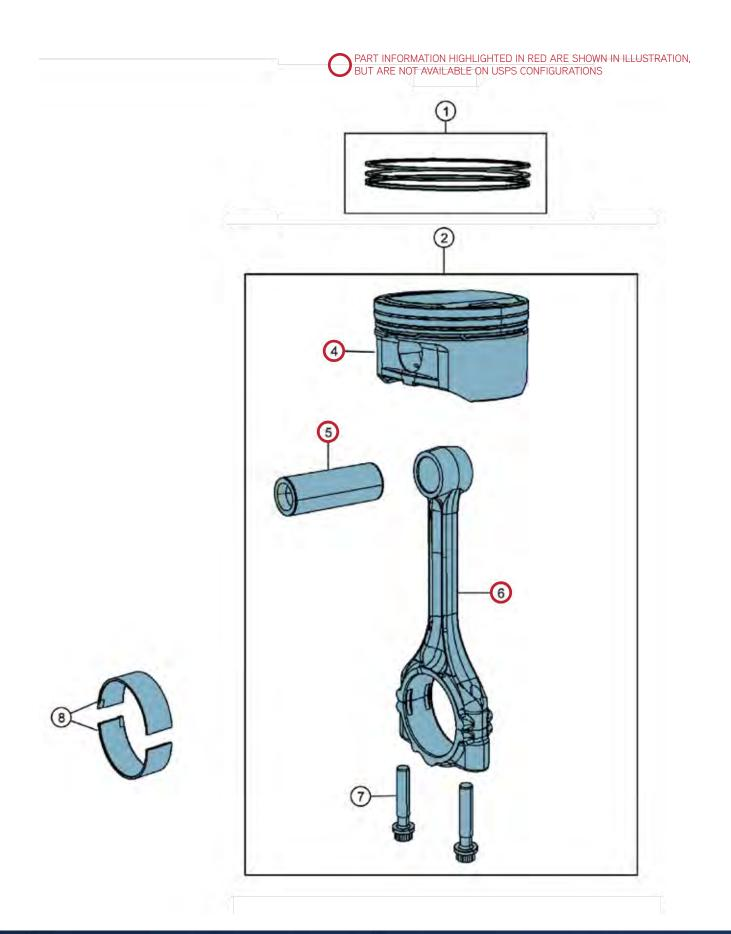
CRANKSHAFT ASSEMBLY

ITEM #	PRODUCT DESCRIPTION	PART NUMBER	QTY NEEDED
1	BOLT, HEX FLANGE HEAD, M16X1.50X60.00, MOUNTING, DAMPER TO CRANKSHAFT	06511710AA	1
2	DAMPER, CRANKSHAFT	05184293AH	1
3	KEY, WOODRUFF	06509258AA	1
4	BEARING, CRANKSHAFT UPPER, STANDARD, SEE NOTE, CLASS 3	05184105AI	AR
9	BEARING, CRANKSHAFT LOWER, STANDARD, SEE NOTE, CLASS 3	05184088AH	AR
14	CRANKSHAFT	05184251AH	1
15	BEARING, THRUST	05184129AH	2
16	TONE RING, SENSOR, SERVICED WITH CRANKSHAFT (NOT SERVICED)		
17	BOLT, HEX FLANGE HEAD, M6X1.00X19.00, CRANKSHAFT SENSOR TONE RING TO CRANKSHAFT	06509338AA	4
18	RETAINER AND SEAL, CRANKSHAFT REAR OIL	68223854AA	1
19	BOLT AND CONED WASHER, HEX HEAD, M6X1.00X20.00, MOUNTING, REAR CRANKSHAFT OIL SEAL RETAINER TO CYLINDER BLOCK	06509210AA	15
20	PLATE, TORQUE CONVERTER DRIVE	04800696AA	1
21	PLATE, FLEXPLATE OR FLYWHEEL BACKING	04752465AA	1
22	BOLT, HEX HEAD LOCK, M10X1.00X18.00, TORQUE CONVERTER DRIVEPLATE TO CRANKSHAFT	06503465	8



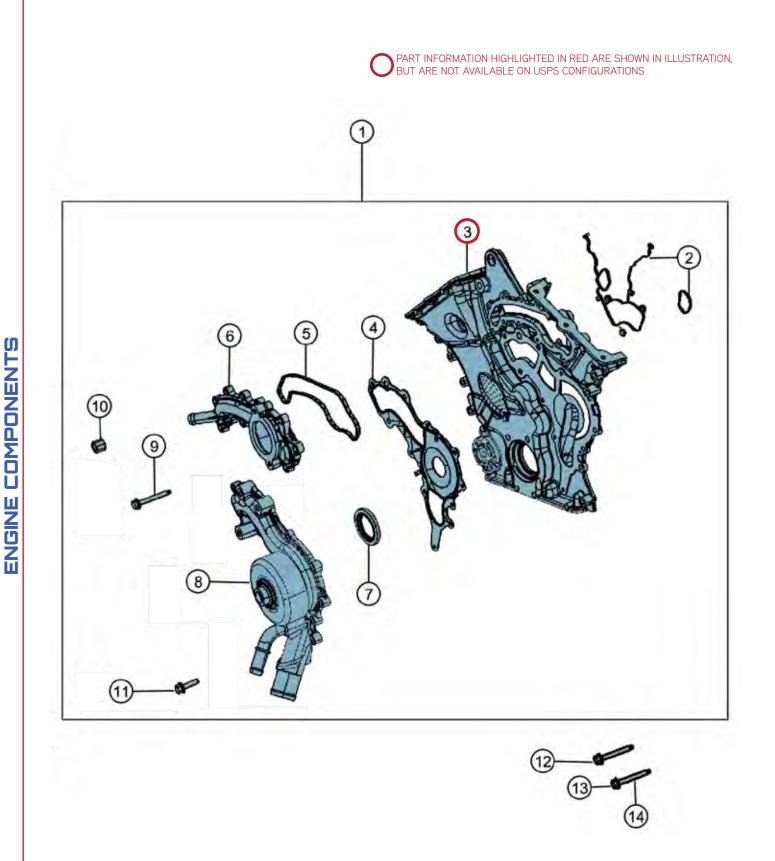
CAMSHAFT AND VALVETRAIN ASSEMBLY

ITEM #	PRODUCT DESCRIPTION	PART NUMBER	QTY NEEDED
1	DOWEL PIN, [M6X14.00] (SERVICED WITH CAMSHAFT ASSEMBLY)		
2	CAP, CAMSHAFT BEARING (SERVICED WITH CYLINDER HEAD ONLY)		
3	BOLT, 6 LOBE RECESSED HEAD, M6X1.00X34.00	06509455AA	16
	CAMSHAFT, INTAKE		
4	LEFT SIDE	05184379AH	1
	RIGHT SIDE	05184380AH	1
5	BOLT, HEX FLANGE HEAD, M8X1.25X12.00	06104194AA	2
	CAMSHAFT, EXHAUST		
6	LEFT SIDE	05184377AH	1
	RIGHT SIDE	05184378AH	1
7	ROCKER ARM, VALVE	05184296AH	24
8	ADJUSTER, VALVE LASH	05184332AA	24
9	LOCK, VALVE SPRING RETAINER	04663722	48
10	RETAINER, VALVE SPRING	05184126AB	24
11	SPRING, VALVE	05184060AN	24
	SEAL, VALVE GUIDE		
12	BLACK	05048025AA	24
	BROWN	05184168AB	24
13	SEAT, VALVE SPRING	05184167AB	24
14	VALVE, EXHAUST, STANDARD	05184128AE	12
15	VALVE, INTAKE, STANDARD	05184127AC	12



PISTON ASSEMBLY

ITEM #	PRODUCT DESCRIPTION	PART NUMBER	QTY NEEDED
1	PISTON RING SET, COMPLETE ENGINE, STD.	68078776AA	AR
2	PISTON PIN AND ROD, GRADE 1	05184347AH	AR
4	PISTON, ENGINE (SERVICED IN ASSEMBLY)		
5	PIN, PISTON (SERVICED IN ASSEMBLY)		
6	ROD, CONNECTING (SERVICED IN ASSEMBLY)		
7	BOLT, CONNECTING ROD	06509128AA	AR
8	BEARING, CONNECTING ROD, STD. (ONE HALF OF A BEARING PACKAGED. TO BE USED ON UPPER OR LOWER)	05184112AF	AR

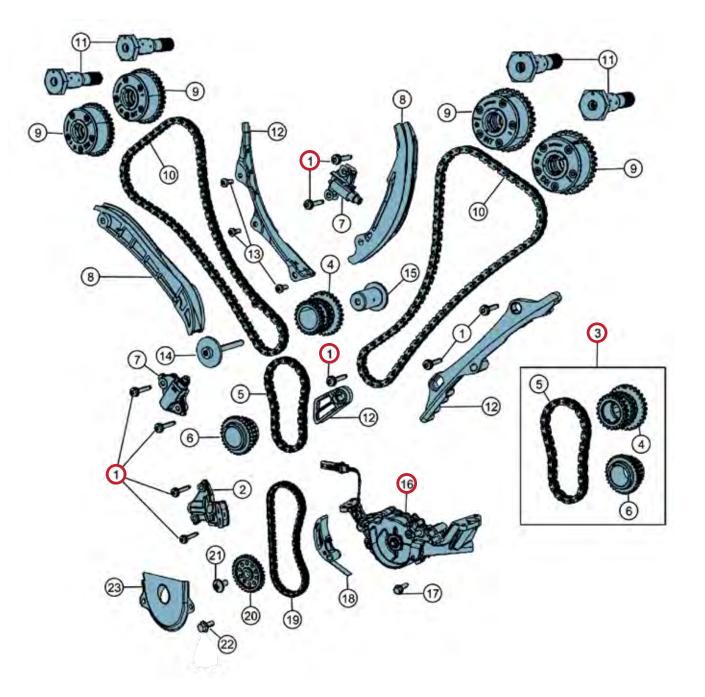


TIMING CASE COVER

ITEM #	PRODUCT DESCRIPTION	PART NUMBER	QTY NEEDED
1	COVER, CHAIN CASE	04893188AF	1
2	GASKET KIT, CHAINCASE COVER	68078604AA	1
3	COVER, TIMING CASE, SERVICED WITH ITEM 1 ONLY (SERVICED IN ASSEMBLY)		
4	GASKET, WATERPUMP	68087340AA	1
5	GASKET, CROSSOVER WATER OUTLET	05184454AE	1
6	CROSSOVER, COOLANT	05184653AF	1
7	SEAL, CRANKSHAFT OIL, FRONT	68079589AA	1
8	PUMP, WATER	05184498AM	1
9	BOLT AND CONED WASHER, HEX HEAD, M6X1.00X25.00, MOUNTING COOLANT CROSSOVER TO FRONT COVER	06102429AA	4
10	NUT, PUSH ON, M6	06508675AA	22
11	BOLT, HEX FLANGE HEAD, M6X1.00X48.00	06509392AA	22
12	BOLT, HEX FLANGE HEAD, M10X1.50X100.00, MOUNTING, BRACKET TO CYLINDER BLOCK	06104227AA	1
13	BOLT, M8X1.25X100, MOUNTING, BRACKET TO CYLINDER BLOCK	06511564AA	1
14	BOLT, HEX HEAD, M8X1.25X45.00, MOUNTING, TIMING CASE COVER TO RIGHT CYLINDER HEAD	06105053AA	1

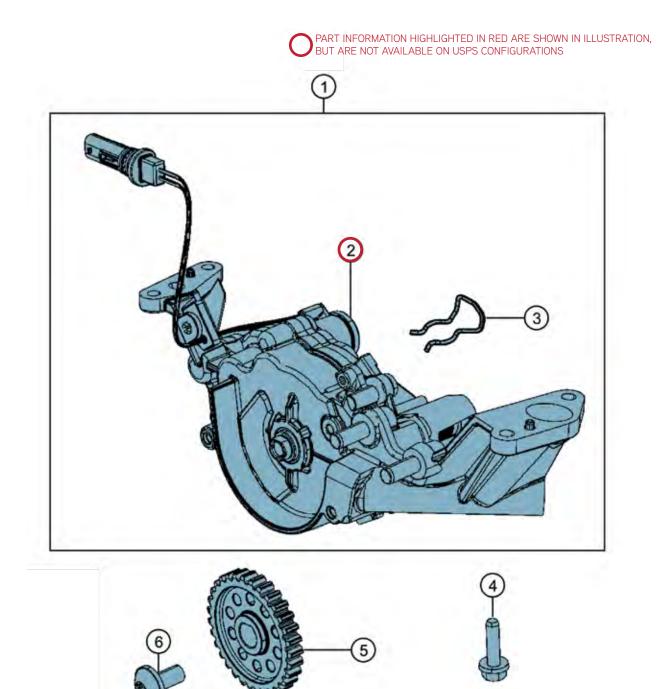


PART INFORMATION HIGHLIGHTED IN RED ARE SHOWN IN ILLUSTRATION, BUT ARE NOT AVAILABLE ON USPS CONFIGURATIONS



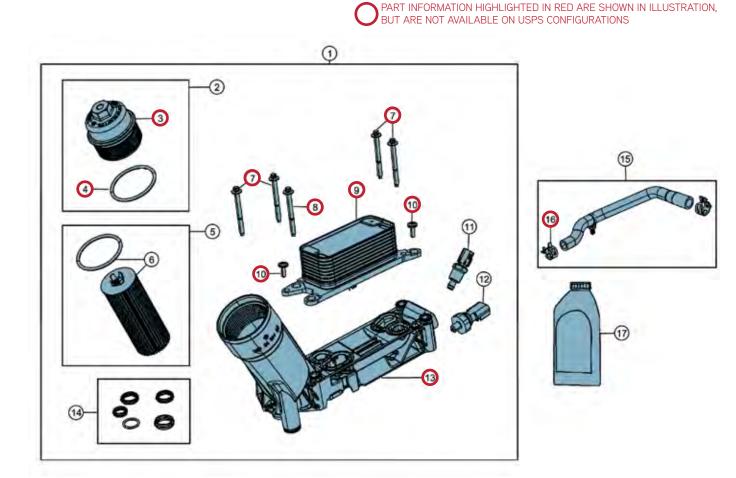
TIMING SYSTEM

ITEM #	PRODUCT DESCRIPTION	PART NUMBER	QTY NEEDED
1	BOLT, TORX HEAD, M6X1.00X30.00		
2	TENSIONER, CHAIN, PRIMARY	05047891AA	1
3	TIMING DRIVE KIT, ENGINE (NOT SERVICED)		
4	GEAR, INTERMEDIATE	05184357AE	1
5	CHAIN, TIMING PRIMARY	05184355AF	1
6	GEAR, CRANKSHAFT	05184356AE	1
	TENSIONER, CHAIN, SECONDARY		
7	LEFT SIDE	05047885AA	1
	RIGHT SIDE	05047886AA	1
	ARM, TENSIONER		
8	RIGHT SIDE	05047790AA	1
	LEFT SIDE	05047792AA	1
	PHASER, CAMSHAFT		
9	EXHAUST	05184369AH	2
	INTAKE	05184370AI	2
10	CHAIN, TIMING SECONDARY	05184352AF	2
11	VALVE, OIL CONTROL	05184150AF	4
	GUIDE, TIMING CHAIN		
12	GUIDE, TIMING CHAIN, SECONDARY, RIGHT	05047791AA	1
12	GUIDE, TIMING CHAIN, SECONDARY, LEFT	05047794AA	1
	GUIDE, TIMING CHAIN, PRIMARY	05184392AD	1
13	BOLT, TORX HEAD, M6X1.00X15.00, MOUNTING, SECONDARY, CHAIN GUIDE	06509353AA	3
14	BOLT, TORX HEAD, M8X1.25X75.00, MOUNTING, IDLER SHAFT	06509253AA	1
15	SHAFT, IDLER	05184359AB	1
16	PUMP, ENGINE OIL, REFER TO ILLUSTRATION 705 (REFERENCE ONLY)		
17	BOLT AND CONED WASHER, HEX HEAD, M6X1.00X25.00	06508448AA	4
18	TENSIONER, CHAIN, OIL PUMP	05184093AE	1
19	CHAIN, OIL PUMP DRIVE	68312674AA	1
20	GEAR, OIL PUMP DRIVE	05184273AD	1
21	BOLT AND WASHER, RECESSED TORX HEAD, M8X1.25X16.00	06104128AA	1
22	SCREW, HEX FLANGE HEAD, M5X0.8X12.0	06104172AA	1
23	SHIELD, SPLASH	56029754AA	1



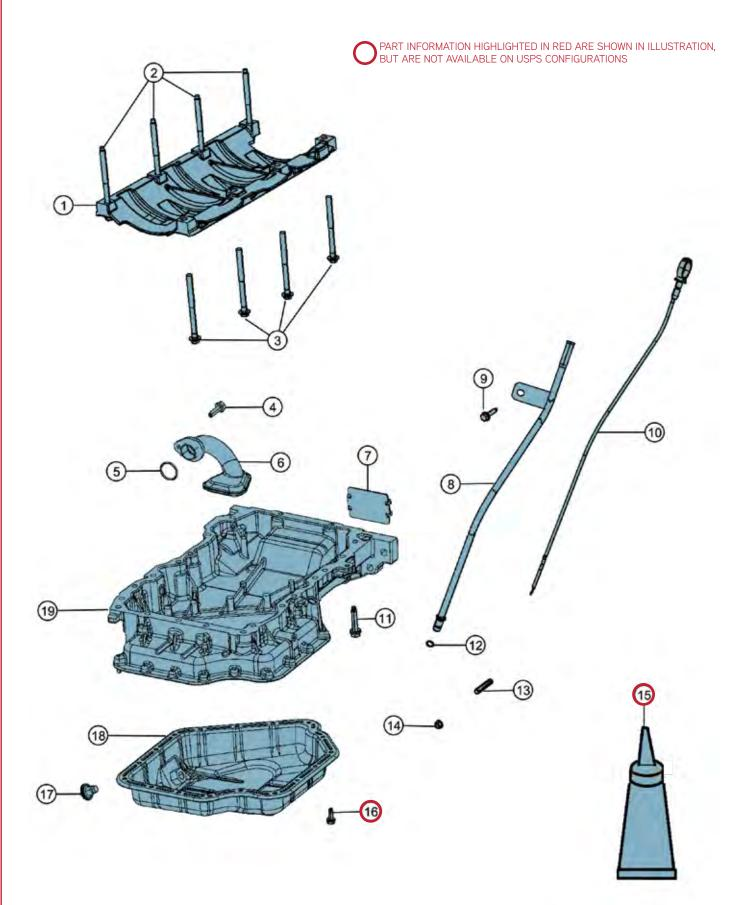
ENGINE OIL PUMP

ITEM #	PRODUCT DESCRIPTION	PART NUMBER	QTY NEEDED
1	PUMP KIT, ENGINE OIL	68252670AP	1
2	PUMP, ENGINE OIL (SERVICED IN ASSEMBLY)		
3	CLIP, OIL PUMP PRESSURE RELIEF	68088812AA	1
4	BOLT AND CONED WASHER, HEX HEAD, M6X1.00X25.00	06508448AA	4
5	GEAR, OIL PUMP DRIVE	05184273AD	1
6	BOLT AND WASHER, RECESSED TORX HEAD, M8X1.25X16.00	06104128AA	1



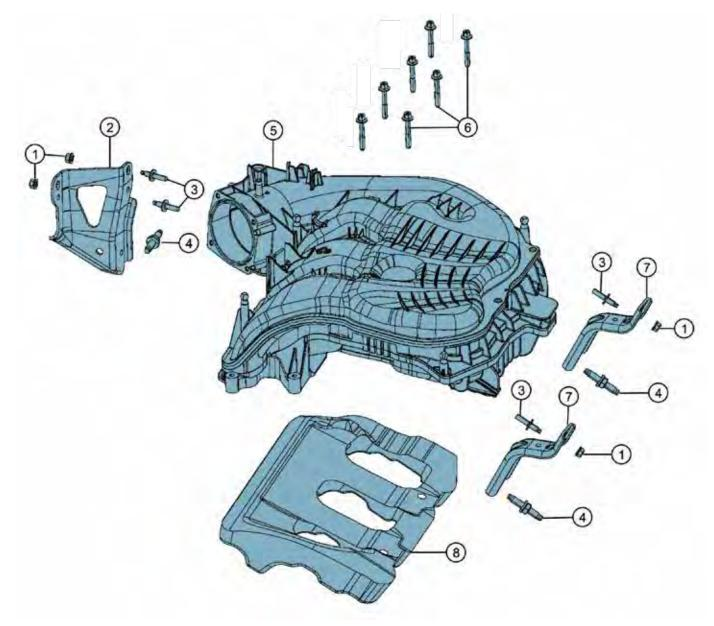
OIL FILTER, ADAPTER, COOLER AND SPLASHGUARD

ITEM #	PRODUCT DESCRIPTION	PART NUMBER	QTY NEEDED
1	ADAPTER, ENGINE OIL FILTER	68365925AC	1
2	CAP KIT, OIL FILTER HOUSING	68191350AA	1
3	CAP, OIL FILTER HOUSING (SERVICED AS A KIT ONLY)		
4	O RING, OIL FILTER CAP (SERVICED AS A KIT ONLY)		
5	FILTER KIT, ENGINE OIL	68191349AC	1
6	ELEMENT, OIL FILTER AND O-RING (SERVICED AS A KIT ONLY)		
7	BOLT, 6 LOBE EXTERNAL HEAD, M6X1.00X58.20 (SERVICED WITH OIL FILTER ADAPTER)		
8	BOLT, 6 LOBE EXTERNAL HEAD, M6X1.00X57.20 (SERVICED WITH OIL FILTER ADAPTER)		
9	COOLER, ENGINE OIL (SERVICED WITH OIL FILTER ADAPTER)		
10	BOLT, 6 LOBE EXTERNAL HEAD (SERVICED WITH OIL FILTER ADAPTER)		
11	SENSOR, FLUID TEMPERATURE, ENGINE OIL TEMPERATURE	05149077AB	1
12	SENSOR, OIL PRESSURE	68334877AA	1
13	HOUSING, OIL FILTER (SERVICED AS ASSEMBLY ONLY)		
14	O RING KIT, ENGINE OIL FILTER ADAPTER	68191356AA	1
15	HOSE, OIL COOLER OUTLET, INCLUDES CLAMPS	68057473AE	1
16	CLAMP, OIL COOLER LINE (SERVICED WITH HOSE ONLY)		
17	ENGINE OIL, 5W20, QUART	68218890AC	AR



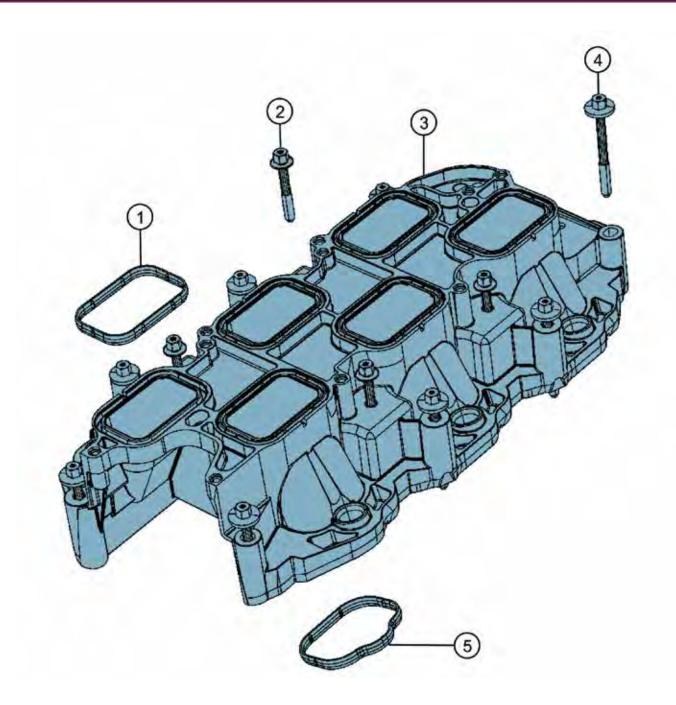
OIL PAN, LEVEL INDICATOR AND COMPONENTS

ITEM #	PRODUCT DESCRIPTION	PART NUMBER	QTY NEEDED
1	TRAY, WINDAGE	05184401AG	1
2	BOLT, HEX FLANGE HEAD, M11X1.50X94.00, MOUNTING, INNER, MAIN BEARING CAP TO CYLINDER BLOCK	06509563AA	8
3	BOLT, HEX FLANGE HEAD, M8X1.25X97.00, MOUNTING, OUTER, MAIN BEARING CAP TO CYLINDER BLOCK	06509565AA	8
4	BOLT, HEX FLANGE HEAD, M6X1.00X25.00	06105038AA	1
5	O RING, OIL PICK UP TUBE	05184908AB	1
6	TUBE, OIL PICKUP	05184427AI	1
7	COVER, TORQUE CONVERTER BOLT ACCESS	04884904AB	1
8	TUBE, ENGINE OIL INDICATOR	68160278AC	1
9	BOLT, HEX FLANGE HEAD, M8X1.25X20.00	06105048AA	1
10	INDICATOR, ENGINE OIL LEVEL	68160279AB	1
11	BOLT AND CONED WASHER, HEX HEAD, M8X1.25X45.00	06509231AA	19
12	O RING, ENGINE OIL INDICATOR TUBE	05047077AB	1
13	STUD, DOUBLE ENDED, M6X1.0X38	06509507AA	2
14	NUT, HEX FLANGE, M6X1.0	06502726	3
15	SEALER, RTV GRAY (REFERENCE ONLY)		
16	BOLT AND CONED WASHER, HEX HEAD, M6X1.00X20.00		
17	PLUG, OIL DRAIN	06513414AA	1
18	PAN, ENGINE OIL, LOWER	05184404AG	1
19	PAN, ENGINE OIL, UPPER	68051597AD	1



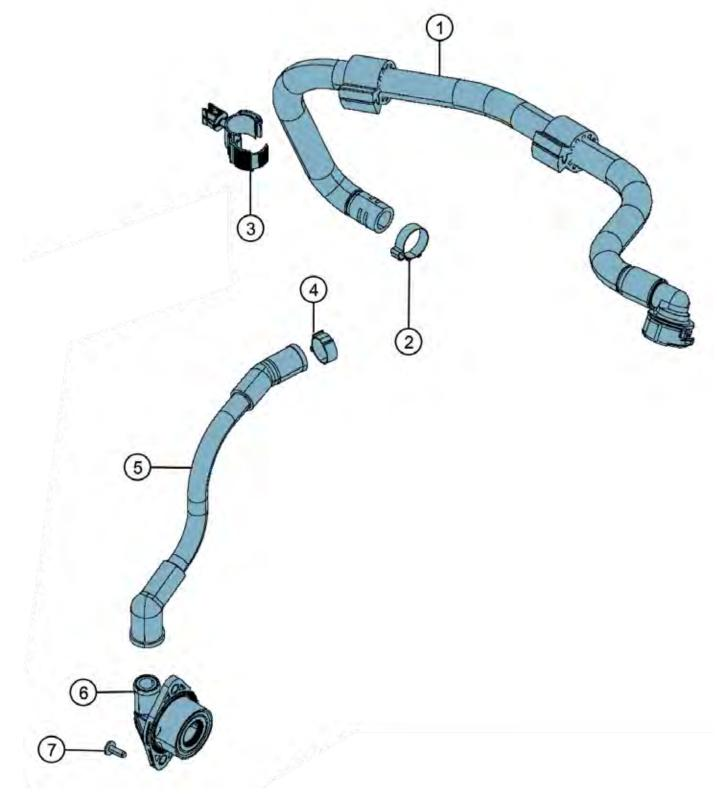
INTAKE MANIFOLD

ITEM #	PRODUCT DESCRIPTION	PART NUMBER	QTY NEEDED
1	NUT, HEX FLANGE, M6X1.0	06502843	3
2	BRACKET	05281884AB	1
3	STUD, M6X1.00XM5.74X1.81X37.80	06509376AA	4
4	STUD, DOUBLE ENDED, M8X1.25X51.00	06508966AA	3
5	PLENUM, INTAKE MANIFOLD	68240667AC	1
6	BOLT, TORX FLANGE HEAD, M5.74X1.81X42.00	06512338AA	4
7	BRACKET, INTAKE MANIFOLD	05281886AA	2
8	PAD, ENGINE, FOAM	04593955AA	1



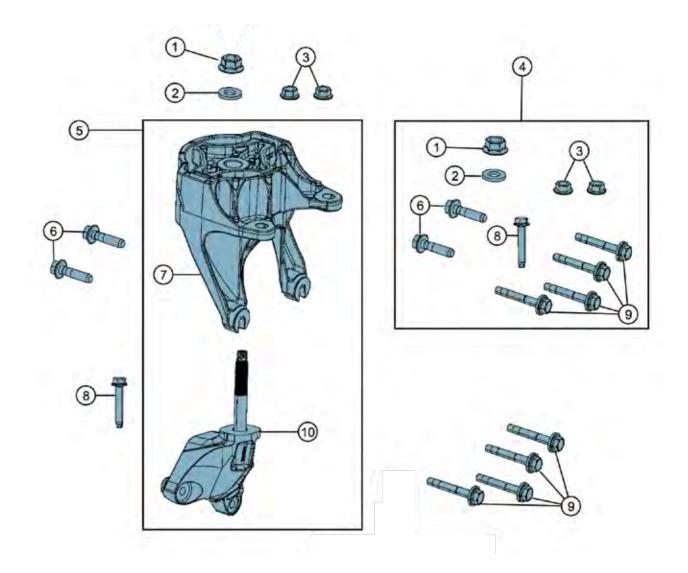
LOWER INTAKE MANIFOLD

ITEM #	PRODUCT DESCRIPTION	PART NUMBER	QTY NEEDED
1	GASKET, INTAKE PLENUM	05281823AA	6
2	BOLT, TORX FLANGE HEAD, M5.74X1.81X42.00	06512338AA	7
3	MANIFOLD, INTAKE	05184199AF	1
4	BOLT, HEX FLANGE HEAD	06509390AA	8
5	GASKET, INTAKE MANIFOLD	05281824AA	6



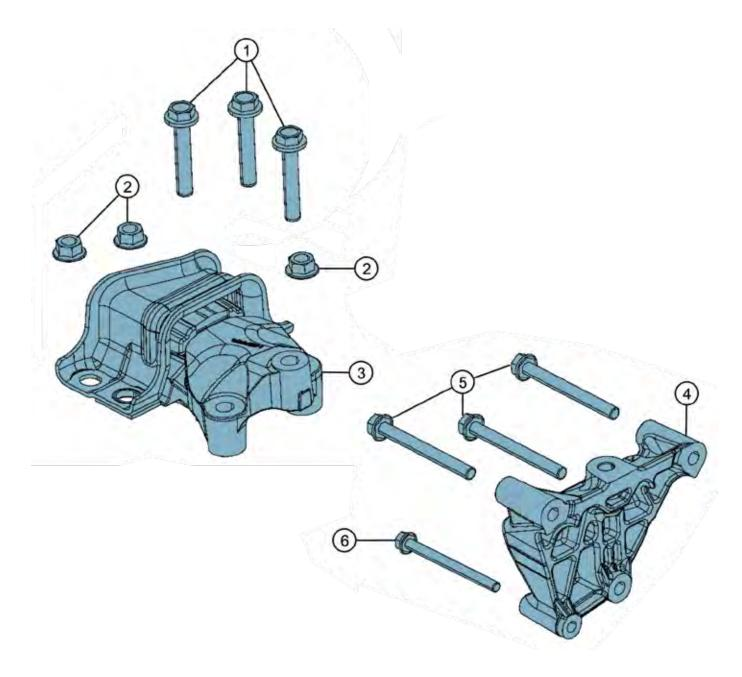
CRANKCASE VENTILATION

ITEM #	PRODUCT DESCRIPTION	PART NUMBER	QTY NEEDED
1	TUBE, MAKE UP AIR	52022430AB	1
2	CLAMP, HOSE, M25	06106142AA	1
3	CLIP, HOSE	68225261AA	1
4	CLAMP, HOSE, M21.50	06106291AA	1
5	HOSE, PCV	68342017AA	1
6	VALVE, PCV	68083202AC	1
7	SCREW AND WASHER, 6 LOBE, M5X0.8X15.00, MOUNTING PCV VALVE TO RIGHT SIDE CYLINDER HEAD COVER	06509625AA	2



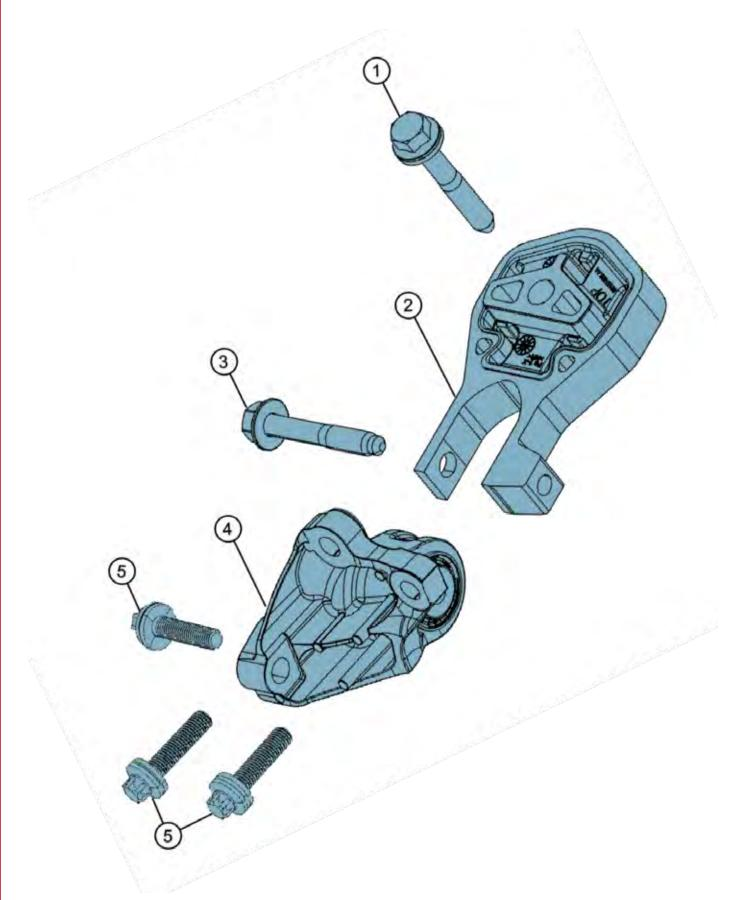
LEFT SIDE ENGINE MOUNTING

ITEM #	PRODUCT DESCRIPTION	PART NUMBER	QTY NEEDED
1	NUT, HEX FLANGE, M16X1.50	06511689AA	3
2	WASHER, FLAT, M16	68240459AB	2
3	NUT, HEX LOCKING, M12X1.25	06510103AA	1
4	FASTENER KIT	68501448AA	1
5	BRACKET KIT, ENGINE MOUNT	68501446AA	3
6	BOLT, HEX FLANGE HEAD, M12X1.25X50.00	06510995AA	1
7	BOLT, HEX FLANGE HEAD, M10X1.50X60, MOUNTING, ENGINE MOUNT BRACKET TO TRANSMISSION	06105069AA	3
8	SCREW AND WASHER, HEX FLANGE HEAD (NOT SERVICED)		2
9	BRACKET KIT, ENGINE MOUNT	68501446AA	1
10	BOLT, HEX FLANGE HEAD LOCK, M10X1.50X72.00	06513383AA	1



RIGHT SIDE ENGINE MOUNTING

ITEM #	PRODUCT DESCRIPTION	PART NUMBER	QTY NEEDED
1	BOLT, 6 LOBE EXTERNAL HEAD, M12X1.75X69.00	06511690AA	3
2	NUT, HEX LOCKING, M12X1.25	06510103AA	2
3	ISOLATOR, ENGINE MOUNT, RIGHT	68185879AA	1
4	BRACKET, ENGINE MOUNT, RIGHT SIDE	04893392AA	1
5	BOLT, HEX FLANGE HEAD, M10X1.50X100.00, MOUNTING, RIGHT SIDE, ENGINE MOUNT BRACKET TO ENGINE	06104227AA	3
6	BOLT, M8X1.25X100, MOUNTING, ENGINE MOUNT BRACKET TO ENGINE	06511564AA	1



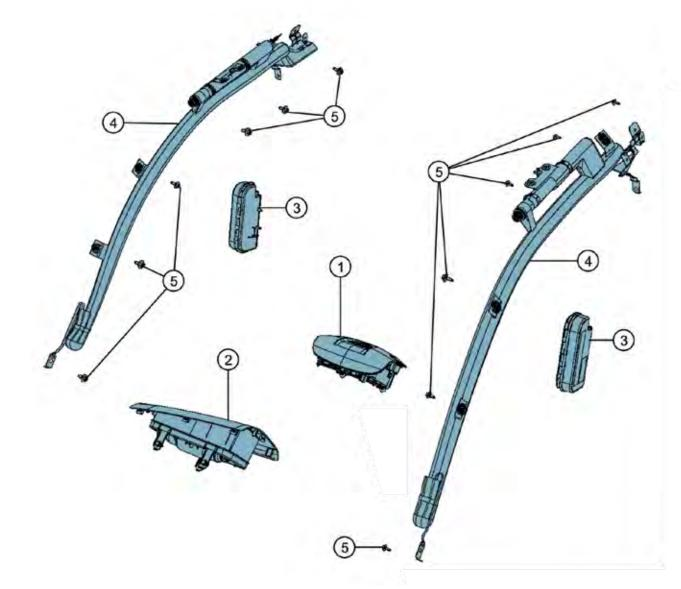
REAR ENGINE MOUNTING

ITEM #	PRODUCT DESCRIPTION	PART NUMBER	QTY NEEDED
1	SCREW, M16X1.50X112.70	06511657AA	1
2	ISOLATOR, TRANSMISSION MOUNT, RIGHT	68157408AB	1
3	BOLT, HEX FLANGE HEAD, M16X1.50X104.00	06510664AA	1
4	BRACKET, TORQUE STRUT	68157407AC	1
5	SCREW AND WASHER, HEX HEAD, M14X2.0X55	06504013	3



IF REPLACING ENGINE MOUNTS AND VEHICLE IS EQUIPPED WITH PIVOT BRACKET 68157407AA OR TORQUE STRUT 68157408AA YOU MUST REPLACE WITH A NEW ISOLATOR 68157408AB OR NEWER AND BOLT 06511657AA. ALSO REPLACE THE TORQUE STRUT BRACKET WITH 68157407AB OR NEWER & 3 NEW BOLTS 06504013. PLEASE NOTE THAT THE AA AND AB LEVELS ARE NOT INTERCHANGEABLE

SAFETY COMPONENTS



FRONT AIR BAGS

ITEM #	PRODUCT DESCRIPTION	PART NUMBER	QTY NEEDED
1	AIR BAG, DRIVER	1ZT78JXWAB	1
2	AIR BAG, PASSENGER	1ZP27JXWAC	1
3	AIR BAG, FRONT SEAT, LEFT, [X8Z], [CJ1]	68398973AC	1
	AIR BAG, SIDE CURTAIN		
4	LEFT, [CJ4]	68398971AD	1
	RIGHT, [CJ4]	68398972AD	1
5	SCREW, M6X1X20	06509698AA	12

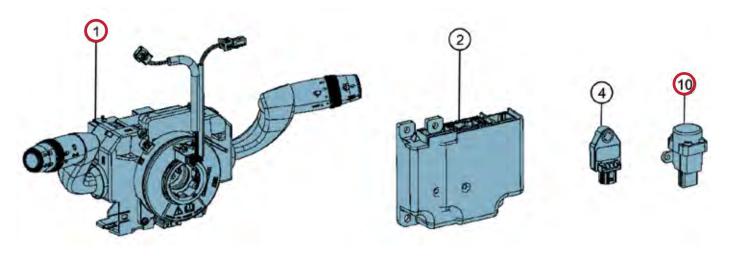
CJ1 = SUPPLEMENTAL FRT SEAT SIDE AIR BAGS

CJ4 = SUPP SIDE CURTAIN FRONT AIR BAGS

X8Z = SEAT PARTS MODULE

SAFETY COMPONENTS

PART INFORMATION HIGHLIGHTED IN RED ARE SHOWN IN ILLUSTRATION, BUT ARE NOT AVAILABLE ON USPS CONFIGURATIONS

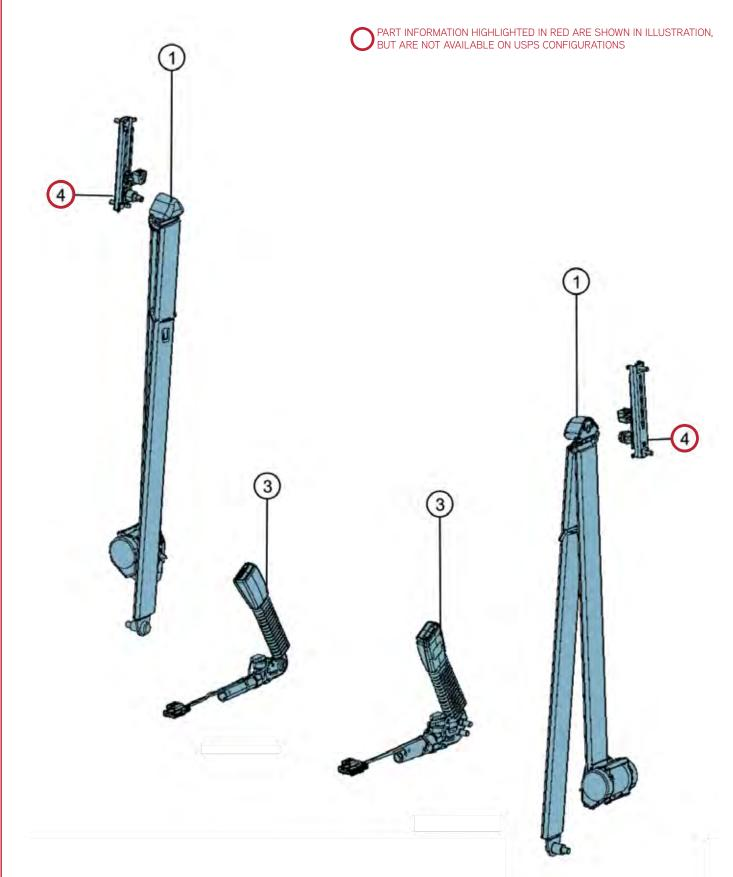


AIR BAG MODULES AND IMPACT SENSORS

ITEM #	PRODUCT DESCRIPTION	PART NUMBER	QTY NEEDED
1	MODULE, STEERING CONTROL (REFERENCE ONLY)		
2	MODULE, AIR BAG CONTROL	68484345AA	1
3	NUT, M6X1.0, MOUNTING AIR BAG CONTROL MODULE (NOT SHOWN IN DIAGRAM)	06106169AA	3
	SENSOR, IMPACT		
4	SENSOR, ACCELERATION, DOOR MOUNTED SIDE IMPACT, [CJ1]	04727588AA	2
	SENSOR, ACCELERATION, DOOR MOUNTED SIDE IMPACT	68335885AA	2
5	SENSOR, AIR BAG		
6	NUT, HEX FLANGE, MOUNTING FRONT ACCELERATION SENSOR (NOT SHOWN IN DIAGRAM)		
7	NUT/RIVET (NOT SHOWN IN DIAGRAM)	06106217AA	2
8	WASHER, FLAT ROUND, ACCELERATION SENSOR TO BODY (NOT SHOWN IN DIAGRAM)	06107037AA	1
10	SWITCH, INERTIA		
11	NUT, M5X.8, MOUNTING INERTIA SWITCH (NOT SHOWN IN DIAGRAM)	06106796AA	2
12	RIVET, SENSOR ATTACHING (NOT SHOWN IN DIAGRAM)	68201501AA	4

[CJ1] = SUPPLEMENTAL FRT SEAT SIDE AIR BAGS

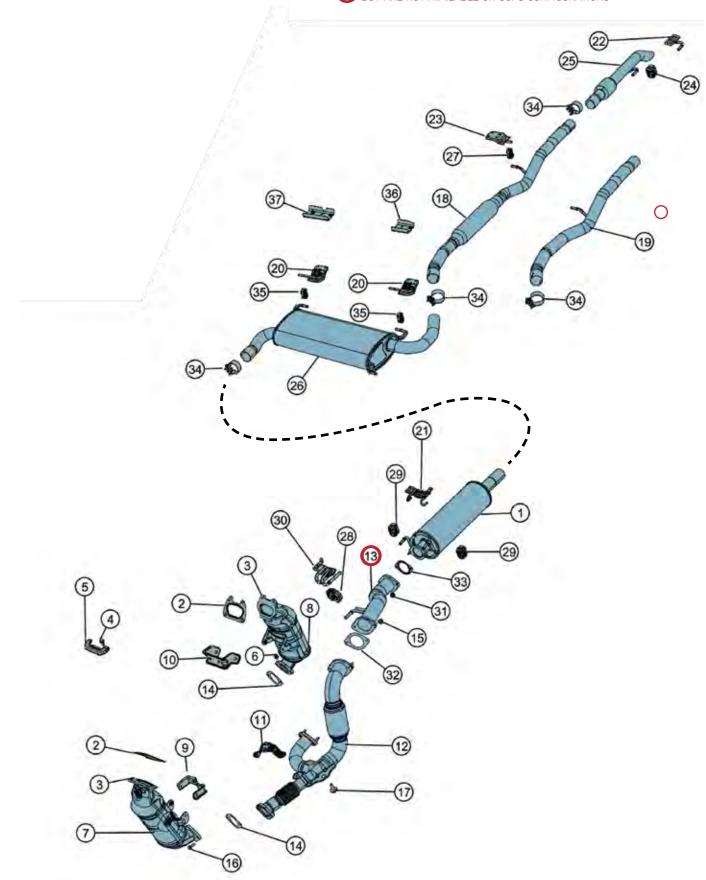
SAFETY COMPONENTS



FIRST ROW SEAT BELTS

ITEM #	PRODUCT DESCRIPTION	PART NUMBER	QTY NEEDED
	SEAT BELT, FRONT OUTER		
1	RIGHT	1ZS76JXWAB	1
	LEFT	1ZS79JXWAB	1
3	BUCKLE ASSY, BUCKLE ASSY-S/BELT, LEFT	1ZS81JXWAA	1
4	ADJUSTER, SEAT BELT TURNING LOOP		
5	COVER, TURNING LOOP (NOT SHOWN IN DIAGRAM)	1ZS87JXWAA	1
5	SCREW, M6X1X20	06509698AA	12

PART INFORMATION HIGHLIGHTED IN RED ARE SHOWN IN ILLUSTRATION, BUT ARE NOT AVAILABLE ON USPS CONFIGURATIONS

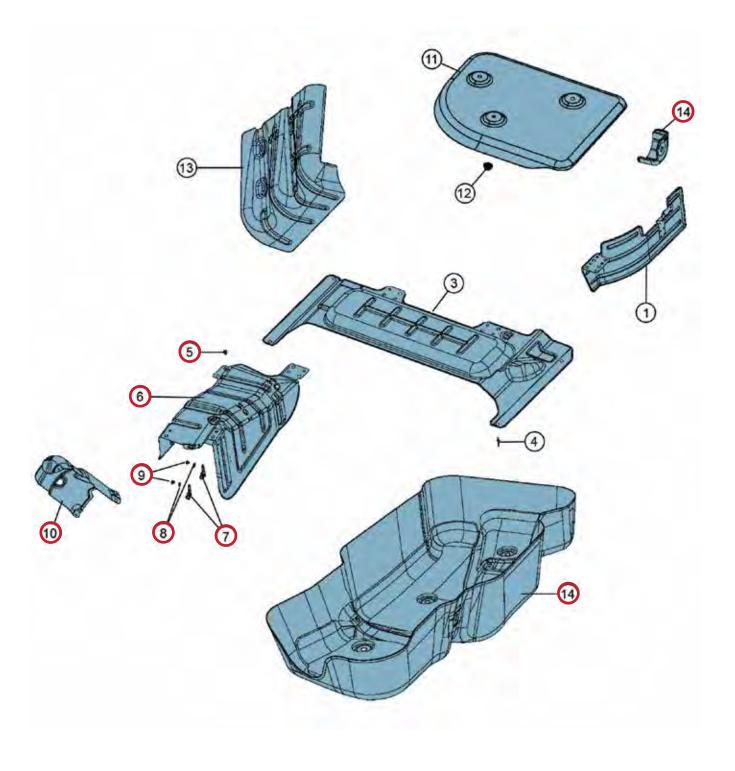


EXHRUST

EXHAUST SYSTEM

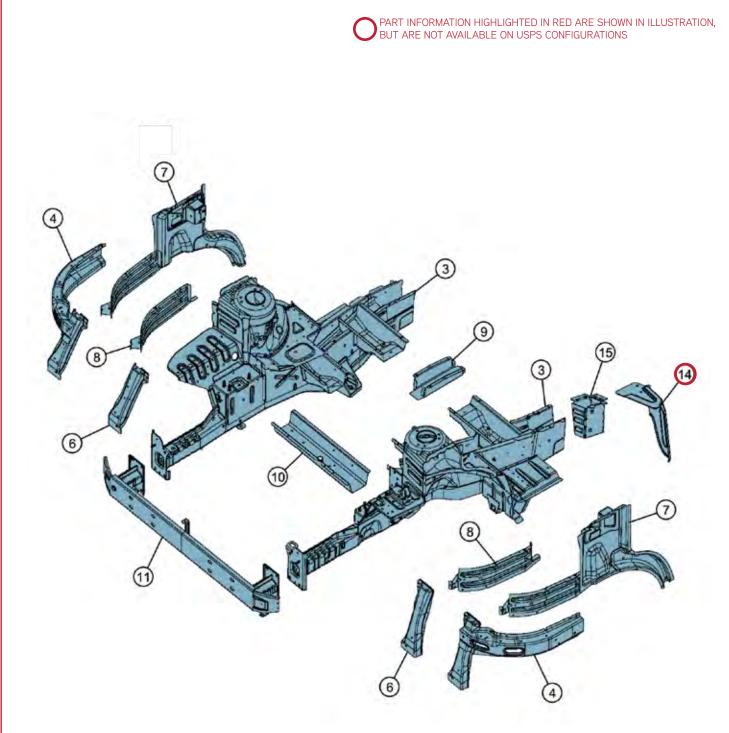
ITEM #	PRODUCT DESCRIPTION	PART NUMBER	QTY NEEDED
1	RESONATOR, EXHAUST	68190015AC	1
2	GASKET, EXHAUST FLANGE TO CYLINDER HEAD	68093232AA	2
	BOLT, HEX FLANGE HEAD, M8X1.25X28.00		
3	FRONT CATALYST COLLAR TO HEAD	06509967AA	2
	REAR CATALYST COLLAR TO HEAD	06509967AA	2
4	BOLT, HEX FLANGE HEAD, M10X1.50X25.00, FRONT CATALYST TO MOUNTING BRACKET TO ENGINE	06105062AA	2
5	BRACKET, CATALYTIC CONVERTER	68051880AC	2
6	BOLT, HEX FLANGE HEAD, M10X1.50X25.00	06105062AA	2
7	CONVERTER, CATALYTIC, FRONT	68190012AB	1
8	CONVERTER, CATALYTIC, REAR	68190013AB	1
9	BRACKET, CATALYTIC CONVERTER	68190139AB	1
10	BRACKET, EXHAUST, CONVERTER	68190140AB	1
11	BRACKET, EXHAUST, CROSS UNDER PIPE	68190141AB	1
12	PIPE, EXHAUST CROSSUNDER	68190014AC	1
13	PIPE, EXHAUST FRONT, SERVICED WITH ITEM #1 (SERVICED IN ASSEMBLY)		
14	GASKET, EXHAUST PIPE	68167991AB	1
15	NUT, HEX FLANGE, M8X1.25	06106159AA	2
16	BOLT, HEX HEAD	06106360AA	2
17	SCREW AND WASHER, HEX FLANGE HEAD, M8X1.25X25.00	06105102AA	1
18	PIPE, EXHAUST, MEDIUM LENGTH	68364017AA	1
19	PIPE, EXHAUST, SHORT LENGTH	52022464AC	1
20	BRACKET, EXHAUST PIPE	68134419AA	1
21	BRACKET, EXHAUST HANGER	68167938AA	1
	BRACKET, EXHAUST HANGER		
22	RIGHT	52022478AA	1
	LEFT	68217730AA	1
23	BRACKET, EXHAUST HANGER	52022478AA	1
24	ISOLATOR, EXHAUST SUPPORT	68201398AA	1
25	TAILPIPE, EXHAUST	68190019AB	1
26	MUFFLER, EXHAUST	68190016AD	1
27	ISOLATOR, EXHAUST	68120293AA	3
28	ISOLATOR, EXHAUST SUPPORT	68201398AA	1
29	ISOLATOR, EXHAUST	68120293AA	3
30	BRACKET, EXHAUST HANGER, FRONT	68193158AA	1
31	NUT, HEX FLANGE, M8X1.25	06106159AA	2
32	GASKET, EXHAUST PIPE, CROSS UNDER PIPE	52022461AA	1
33	GASKET, EXHAUST PIPE, MUFFLER	52022461AA	1
34	CLAMP, EXHAUST	55398183AA	1
35	ISOLATOR, EXHAUST	68120293AA	1
36	BRACKET, EXHAUST	68185301AA	1
37	BRACKET, EXHAUST	68185163AA	1

PART INFORMATION HIGHLIGHTED IN RED ARE SHOWN IN ILLUSTRATION, BUT ARE NOT AVAILABLE ON USPS CONFIGURATIONS



EXHAUST SYSTEM HEAT SHIELD

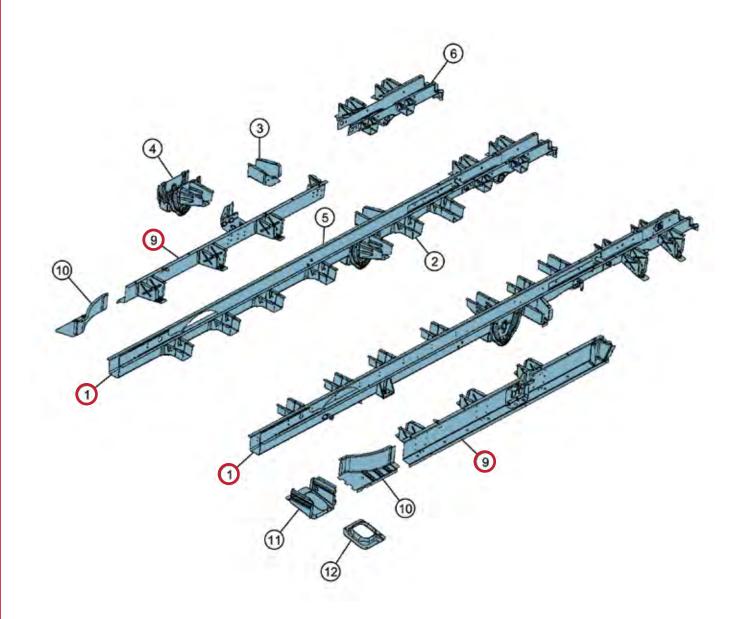
ITEM #	PRODUCT DESCRIPTION	PART NUMBER	QTY NEEDED
1	HEAT SHIELD, SPARE TIRE	52022490AD	1
2	SCREW, HEX HEAD, M6X1.0X16.00, SPARE TIRE HEAT SHIELD TO BODY (NOT SHOWN IN DIAGRAM)	06105096AA	4
3	SHIELD, EXHAUST	68270318AA	1
4	RIVET	68118135AA	4
5	RIVET (REFERENCE ONLY)		
6	SHIELD, HEAT (REFERENCE ONLY)		
7	CLIP, TUBE (REFERENCE ONLY)		
8	WASHER, FLAT (REFERENCE ONLY)		
9	BOLT, HEX FLANGE HEAD, M6X1.00X16.00 (REFERENCE ONLY)		
10	SHIELD, HEAT	68243387AB	1
11	SHIELD, HEAT	68245820AB	1
12	NUT, HEX FLANGE, M5-1.6		
13	SHIELD, FUEL TANK HEAT	68211684AA	1
14	SHIELD, HEAT		



FRONT FRAME ASSEMBLY

ITEM #	PRODUCT DESCRIPTION	PART NUMBER	QTY NEEDED
1	RAIL KIT, RIGHT FRONT (NOT SHOWN IN DIAGRAM)	68133112AA	1
2	RAIL KIT, LEFT FRONT (NOT SHOWN IN DIAGRAM)	68133113AA	1
	RAIL, FRAME FRONT		
3	RIGHT	04725952AA	1
	LEFT	04725953AL	1
	BEAM, UPPER LOAD PATH		
4	RIGHT	68159486AD	1
	LEFT	68159487AB	1
5	NUT/RIVET (NOT SHOWN IN DIAGRAM)	06509731AA	8
	REINFORCEMENT		
6	RIGHT	68134290AA	1
	LEFT	68134291AA	1
	REINFORCEMENT, FENDER		
7	RIGHT	68134092AA	1
	LEFT	68134093AA	1
	BEAM, UPPER LOAD PATH		
8	RIGHT	68134094AA	1
	LEFT	68134095AA	1
9	REINFORCEMENT, CROSSMEMBER	68159489AB	1
10	CROSSMEMBER, FRONT FRAME	68166880AA	1
11	REINFORCEMENT, FRONT BUMPER	68531874AA	1
12	NUT, HEX, M10X1.25 (NOT SHOWN IN DIAGRAM)	06106161AA	2
13	SCREW AND WASHER, HEX FLANGE HEAD (NOT SHOWN IN DIAGRAM)	06510274AA	6
14	REINFORCEMENT, RAIL FRONT		
15	REINFORCEMENT, RAIL FRONT	68185331AA	1
	PANEL, SIDE TRIM, STRUT TOWER CAP		
16	RIGHT (NOT SHOWN IN DIAGRAM)	68134653AA	1
	LEFT (NOT SHOWN IN DIAGRAM)	68134654AA	1

PART INFORMATION HIGHLIGHTED IN RED ARE SHOWN IN ILLUSTRATION, BUT ARE NOT AVAILABLE ON USPS CONFIGURATIONS



REAR FRAME ASSEMBLY

ITEM #	PRODUCT DESCRIPTION	PART NUMBER	QTY NEEDED
1	RAIL, REAR (REFERENCE ONLY)		
2	REINFORCEMENT, CROSSMEMBER	68167200AC	4
3	REINFORCEMENT, REAR SUSPENSION	68200512AA	1
	REINFORCEMENT, REAR SUSPENSION		
4	RIGHT	68172234AA	1
	LEFT	68172258AA	1
5	BRACKET, FRAME, COAT HOOK	68167173AA	1
	REINFORCEMENT, REAR SUSPENSION		
6	RIGHT	68172235AB	1
	LEFT	68172256AB	1
7	BRACKET, PARKING BRAKE CABLE (NOT SHOWN IN DIAGRAM)	68166922AA	1
8	BRACKET, ABS SWITCH (NOT SHOWN IN DIAGRAM)	68197401AA	1
9	RAIL, FRAME SIDE		
	REINFORCEMENT, SIDE RAIL		
10	RIGHT	68167064AA	1
	LEFT	68190165AA	1
	BRACKET, CROSSMEMBER		
11	RIGHT	68165222AB	1
	LEFT	68167051AB	1
12	PANEL, ACCESS	68194851AB	1

PART INFORMATION HIGHLIGHTED IN RED ARE SHOWN IN ILLUSTRATION, BUT ARE NOT AVAILABLE ON USPS CONFIGURATIONS (17 C (14) (14)

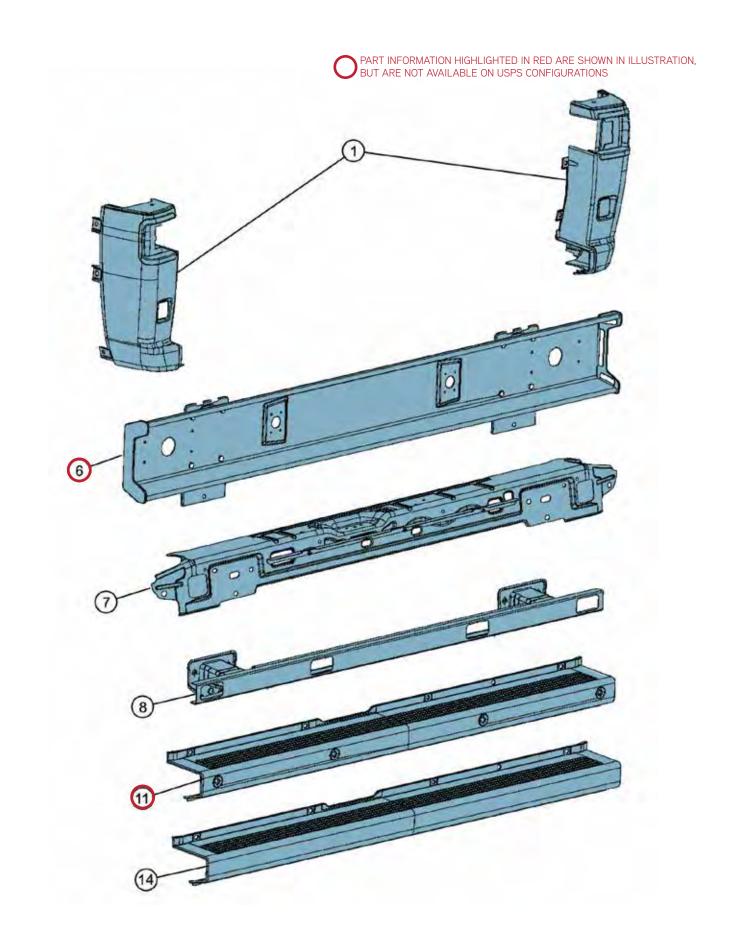
FRONT FASCIA

ITEM #	PRODUCT DESCRIPTION	PART NUMBER	QTY NEEDED
1	FASCIA, FRONT BUMPER, CENTER, [MLF]	1ZT90JXWAB	1
2	GRILLE, LOWER [MLF] (NOT SHOWN IN DIAGRAM)	5LT25JXWAB	1
	FASCIA, FRONT BUMPER		
3	RIGHT [MLF]	1ZT91JXWAA	1
	LEFT [MLF]	1ZT92JXWAA	1
4	NUT, SPRING [MLF] (NOT SHOWN IN DIAGRAM)	06106980AA	14
5	NUT/RIVET (NOT SHOWN IN DIAGRAM)	06106217AA	1
6	PLUG, TOW HOOK		
7	SCREW		
8	BRACKET, FOG LAMP		
9	REINFORCEMENT, FRONT BUMPER	68531874AA	1
10	NUT, HEX, M10X1.25, CROSSMEMBER ATTACHING (NOT SHOWN IN DIAGRAM)	06106161AA	2
11	SCREW AND WASHER, HEX FLANGE HEAD, CROSSMEMBER ATTACHING (NOT SHOWN IN DIAGRAM)	06510274AA	6
12	BUMPER, FRONT, LOWER CROSSMEMBER, [MLF]	68191767AB	1
	BRACKET KIT, LICENSE PLATE		
13	BRACKET AND SCREWS [MDA]	68223756AB	1
	BRACKET AND SCREWS	68223757AB	1
14	CLIP [MLF]	68100655AA	3
	BEZEL, HEADLAMP, LOWER		
15	RIGHT [-W7]	1ZT59ZZZAA	1
	LEFT [-W7]	1ZT60ZZZAA	1
16	SCREW, LOWER BEZEL ATTACHING M6X14 (NOT SHOWN IN DIAGRAM)	06511203AA	9
	BEZEL, HEADLAMP, UPPER		
17	RIGHT, [-W7]	1ZT61ZZZAA	1
	LEFT, [-W7]	1ZT62ZZZAA	1
18	SCREW, UPPER BEZEL ATTACHING (NOT SHOWN IN DIAGRAM)	06511203AA	2
19	ноок, тоw	06510637AA	1

[MDA] = FRONT LICENSE PLATE BRACKET

[MLF] = -BLACK FRONT FASCIA

[-W7] = GLOBAL BLACK/WICKER BEIGE

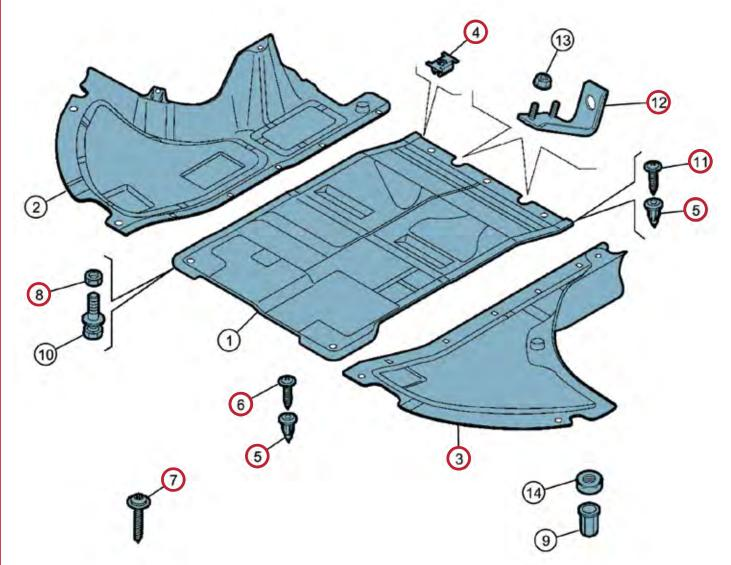


REAR FASCIA

ITEM #	PRODUCT DESCRIPTION	PART NUMBER	QTY NEEDED
	COVER, BUMPER		
1	RIGHT (INCLUDES REFLECTOR) [MBN]	5MA17JXWAB	1
	LEFT (INCLUDES REFLECTOR) [MBN]	5MA18JXWAA	1
3	U-NUT (NOT SHOWN IN DIAGRAM)	68073566AA	1
6	BUMPER, REAR		
7	PANEL, REAR CLOSURE	68184193AA	1
8	BUMPER, REAR	68095825AA	1
9	NUT, HEX, M10X1.25, BUMPER ATTACHING (NOT SHOWN IN DIAGRAM)	06106161AA	2
10	SCREW, HEX HEAD, M10X1.25X30, BUMPER ATTACHING (NOT SHOWN IN DIAGRAM)	06107059AA	4
11	FASCIA, REAR		
14	FASCIA, REAR, GLF], [MBN]	5MA20JXWAA	1

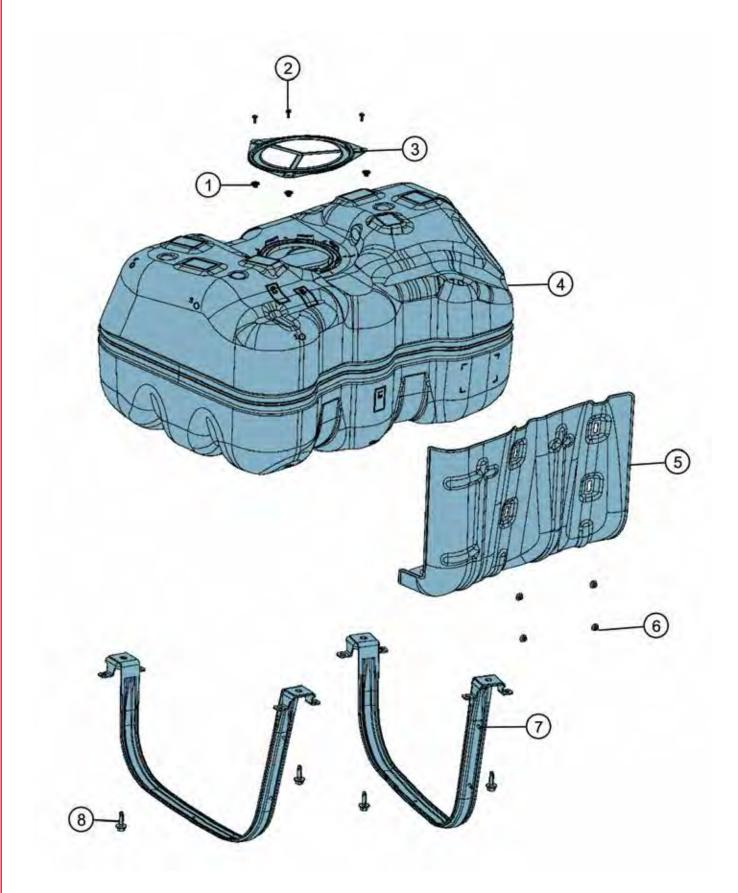
[MBN] = Black Rear Bumper

PART INFORMATION HIGHLIGHTED IN RED ARE SHOWN IN ILLUSTRATION, BUT ARE NOT AVAILABLE ON USPS CONFIGURATIONS



UNDERBODY SHIELDS AND PLATES

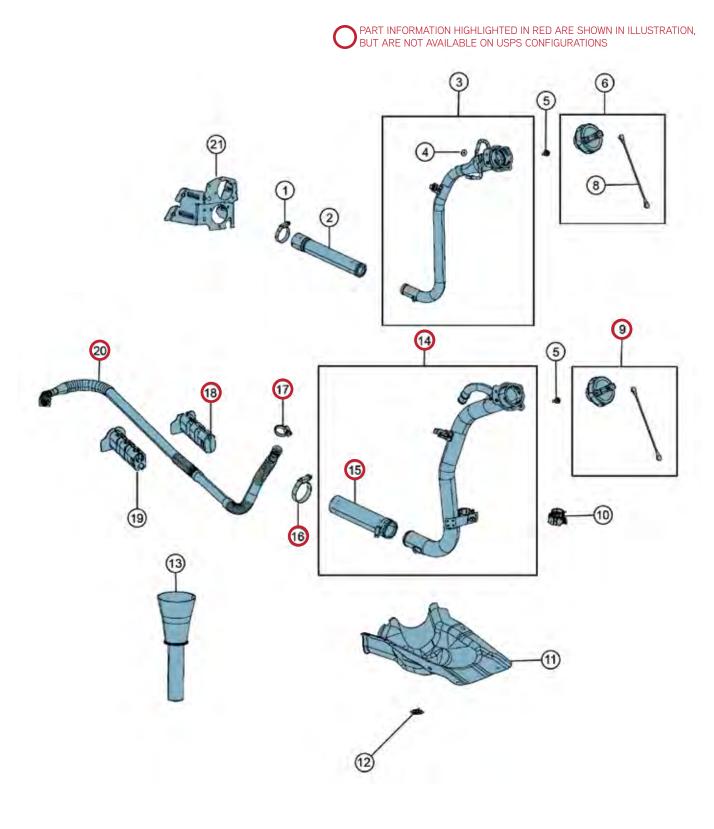
ITEM #	PRODUCT DESCRIPTION	PART NUMBER	QTY NEEDED
1	BELLY PAN, FRONT	68376428AA	1
2	BELLY PAN, EXTENSION FRONT	68163987AB	1
3	BELLY PAN, EXTENSION FRONT		
4	CLIP		
5	RETAINER		
6	SCREW		
7	SCREW, LARGE ROUND WASHER HEAD		
8	SCREW		
9	NUT, RIVET	06107016AA	4
10	NUT, M10	06106406AA	2
11	SCREW		
12	BRACKET, SKID PLATE		
13	NUT, HEX FLANGE, M8X1.25	06106159AA	3
14	NUT, HEX, M10X1.25	06106161AA	2
15	SCREW, LARGE ROUND WASHER HEAD (NOT SHOWN IN DIAGRAM)	06107164AA	8



FUEL TANK ASSEMBLY

ITEM #	PRODUCT DESCRIPTION	PART NUMBER	QTY NEEDED
1	RETAINER	68073906AA	3
2	SCREW, PAN HEAD	06509783AA	3
3	COVER, FUEL PUMP ACCESS	52029501AA	1
4	TANK, FUEL	68462373AA	1
5	SHIELD, FUEL TANK HEAT	68211684AA	1
6	NUT AND CONED WASHER, HEX, M5X0.80	06511908AA	4
7	STRAP, FUEL TANK	52029507AB	2
8	SCREW, HEX FLANGE HEAD, M8X1.25X30.00	06511859AA	4
9	BRACKET, FUEL TANK (NOT SHOWN IN DIAGRAM)	68165223AA	1
10	TUBE, VAPOR (NOT SHOWN IN DIAGRAM)	57008424AC	1

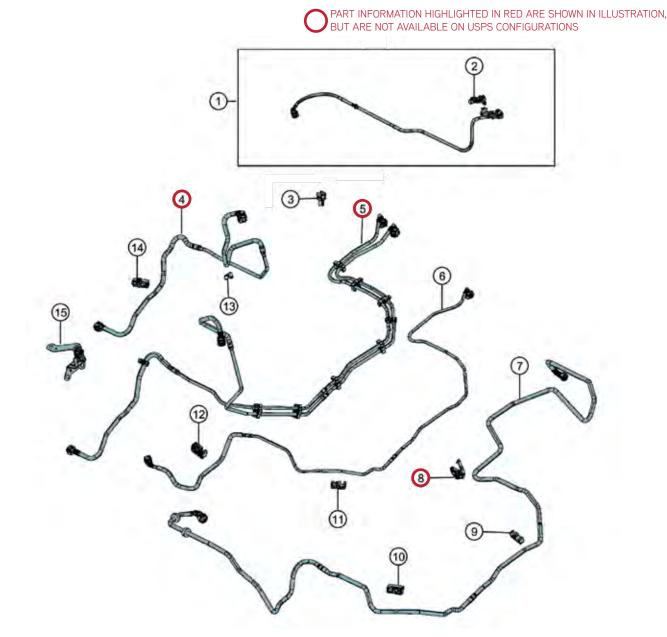
FUEL SYSTEMS



137

FUEL TANK FILLER TUBE ASSEMBLY

ITEM #	PRODUCT DESCRIPTION	PART NUMBER	QTY NEEDED
1	CLAMP, HOSE, 45MM DIAMETER	06505609AA	2
2	TUBE, VENT	52029514AD	1
3	TUBE, FUEL FILLER	52029483AD	1
4	NUT	68132536AA	2
5	SCREW, LARGE ROUND WASHER HEAD LOCK, M6X1.00X22.00	06512237AA	3
6	CAP, FUEL FILLER, GASOLINE	68460906AA	1
8	TETHER, FUEL FILLER CAP	04682676	1
9	CAP, FUEL FILLER, DIESEL		
10	CLIP	06510617AA	2
11	SHIELD, FUEL LINE	52029490AB	1
12	NUT, HEX FLANGE, M5-1.6	06509417AA	4
13	FUNNEL, FUEL TANK FILLER TUBE	68201364AA	1
14	TUBE, FUEL FILLER		
15	HOSE, FUEL FILLER		
16	CLAMP, HOSE	68235556AA	1
17	CLAMP, HOSE		
18	SHIELD, FUEL TUBE		
19	SHIELD, FUEL TUBE	68188906AA	1
20	HOSE, FUEL FILLER VENT		
21	HOUSING, FUEL FILLER	68165078AA	1
22	NUT, M8X1.25 (NOT SHOWN IN DIAGRAM)	06510545AA	2

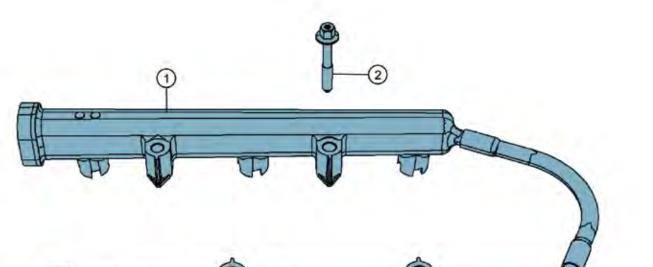


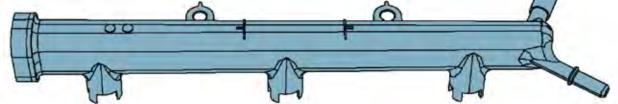
B TECH TIP

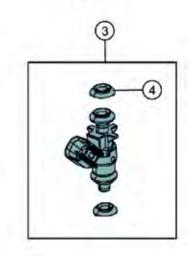
NOTE: For JL MIL On - P0456: Before replacing this part due to fault code P0456, check for terminal/connection issues on XY465A connector. XY465 connector is part of a jumper that runs between the ESIM assembly and the vehicle harness. Vehicle Harness Connector is clipped onto the right rear upper shock mount bracket. For JK MIL On – P0441: Before replacing this part due to fault code P0441, check for restriction due to plastic over-flash in the Purge Hose Port of the Intake Manifold. If there is flash in the Purge Hose Port of the Intake Manifold and the vehicle is 2016 MY then replace the Intake Manifold and send to QEC. Otherwise, remove the flash with a 5/32 drill bit and clean the Intake Manifold of any flash debris. For RT MIL On – P0456: If ESIM needs to be replaced for fault code P0456, check the Vapor Line, Fresh Air Filter and the Black Frame Rail Blocker for water ingestion. If water ingestion is found, replace the ESIM and the Jumper, Vent Recirculation Tube.

REAR FUEL LINES / TUBES

ITEM #	PRODUCT DESCRIPTION	PART NUMBER	QTY NEEDED
1	TUBE, VAPOR	57008645AB	1
2	SENSOR, FUEL VAPOR (ALSO REFERRED AS FUEL TANK PRESSURE SENSOR)	04593949AA	1
3	CLIP, FUEL VAPOR HOSE	68079522AA	2
4	TUBE, FUEL SUPPLY		
5	BUNDLE, FUEL LINE		
6	BUNDLE, FUEL LINE	68422836AA	1
7	TUBE, FUEL VAPOR	68461588AA	1
8	CLIP, FUEL LINE		
9	CLIP, FUEL BUNDLE	68210259AA	1
10	CLIP, FUEL BUNDLE	68210258AA	1
11	CLIP, FUEL BUNDLE	68210256AA	2
12	CLIP, FUEL BUNDLE	68210257AB	5
13	CLIP, FUEL BUNDLE	68210260AA	1
14	CLIP, FUEL BUNDLE	68210261AA	2
15	BRACKET, FUEL LINE	04861969AA	1
16	TUBE, VAPOR, OVERFLOW (NOT SHOWN IN DIAGRAM)	57008637AA	1

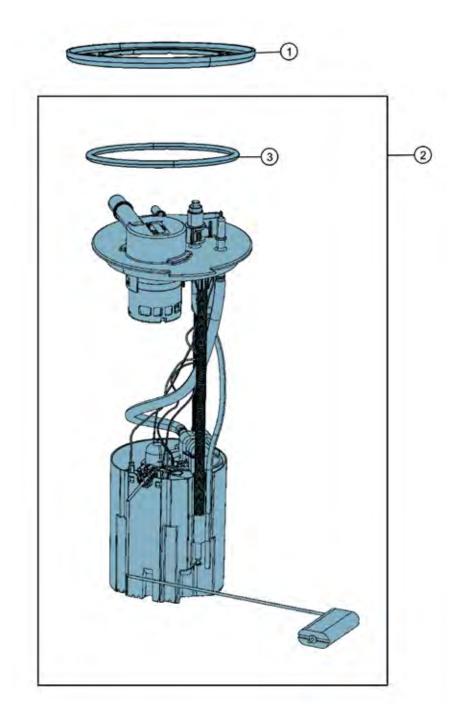






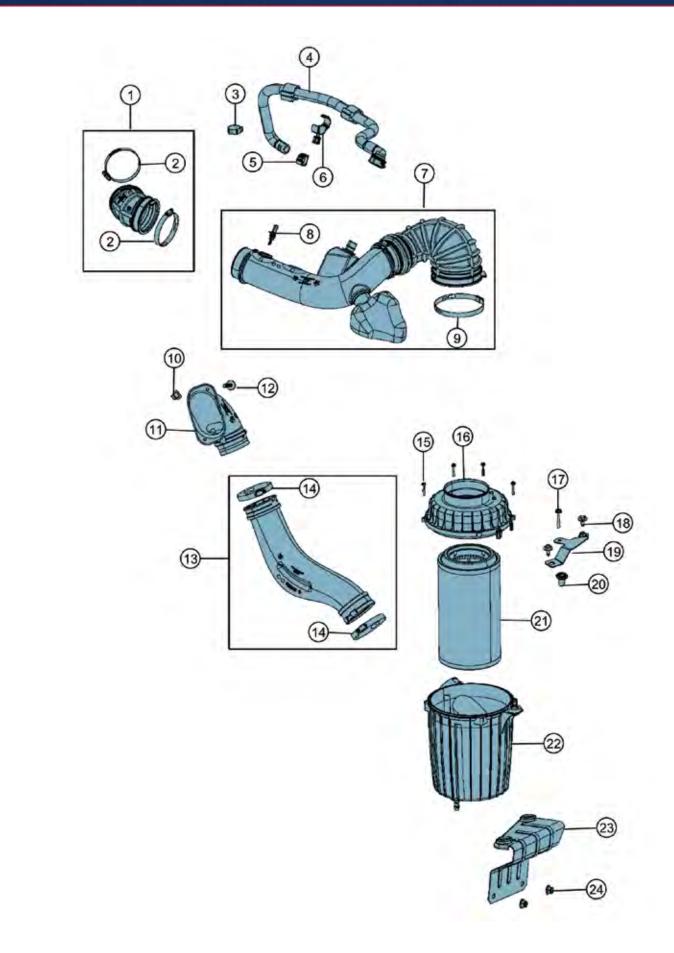
FUEL RAILS AND INJECTORS

ITEM #	PRODUCT DESCRIPTION	PART NUMBER	QTY NEEDED
1	RAIL, FUEL	53034198AC	1
2	SCREW, PAN HEAD, M5.75X1.81X44.0, ATTACHES FUEL RAIL TO LOWER INTAKE	06510222AA	4
3	FUEL INJECTOR	05281900AA	6
4	FUEL INJECTOR O RING KIT (CONSISTS OF (1) BLUE & (1) RED O RING, USED ON INJECTOR)	68080831AA	1



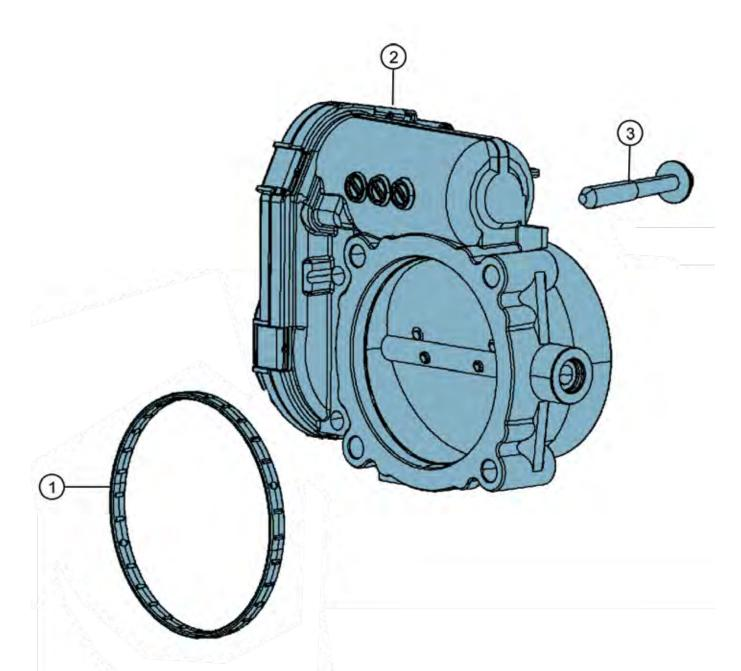
FUEL PUMP MODULE

ITEM #	PRODUCT DESCRIPTION	PART NUMBER	QTY NEEDED
1	RING, FUEL MODULE LOCK	52029454AA	1
2	MODULE KIT, FUEL PUMP/LEVEL UNIT	68210305AC	1
3	O RING, FUEL PUMP/LEVEL UNIT	68079799AA	1



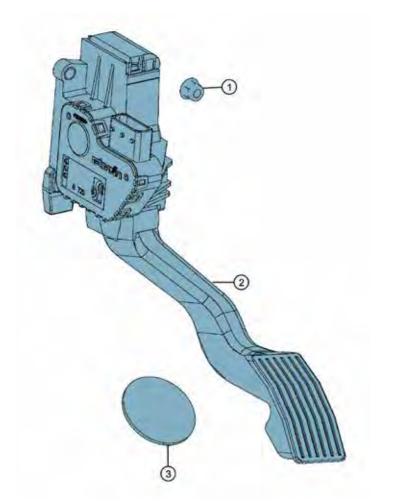
AIR CLEANER

ITEM #	PRODUCT DESCRIPTION	PART NUMBER	QTY NEEDED
1	HOSE, AIR CLEANER TO THROTTLE/BODY	68190499AA	1
2	CLAMP, HOSE, 93MM	06511009AA	2
3	CLAMP, HOSE, M21.50	06106291AA	1
4	TUBE, MAKE UP AIR	52022430AB	1
5	CLAMP, HOSE, M25	06106142AA	1
6	CLIP, HOSE	68225261AA	1
7	DUCT, CLEAN AIR	68190498AB	1
8	SENSOR, AIR TEMPERATURE	05149182AB	1
9	CLAMP, HOSE, 103MM	06511010AA	1
10	GROMMET	68163421AA	2
11	DUCT, FRESH AIR	52022426AB	1
12	SCREW	06106680AA	2
13	DUCT, AIR	68193485AA	1
14	CLAMP, AIR CLEANER DUCT	06511011AA	2
15	COVER, AIR CLEANER	68195000AA	1
16	BOLT, HEX FLANGE HEAD, M6X1.00X48.00	06107010AA	2
17	SCREW, HEX HEAD	06107011AA	3
18	BRACKET, AIR CLEANER	68192714AA	1
19	SPACER	68134428AA	1
20	FILTER, AIR	52022424AA	1
21	BODY, AIR CLEANER	68195002AA	1
22	BRACKET, AIR CLEANER	68536127AA	1
23	NUT, HEX FLANGE, M8X1.25	06106159AA	2
24	SCREW, HEX FLANGE HEAD, M5X2.24X30.00	06510157AA	4



THROTTLE BODY ASSEMBLY

ITEM #	PRODUCT DESCRIPTION	PART NUMBER	QTY NEEDED
1	GASKET, THROTTLE BODY	05281822AA	1
2	THROTTLE BODY	05184349AF	1
3	BOLT, TORX FLANGE HEAD, M5.75X1.81X48.00, ATTACHES THROTTLE BODY TO INTAKE MANIFOLD	06512338AA	4

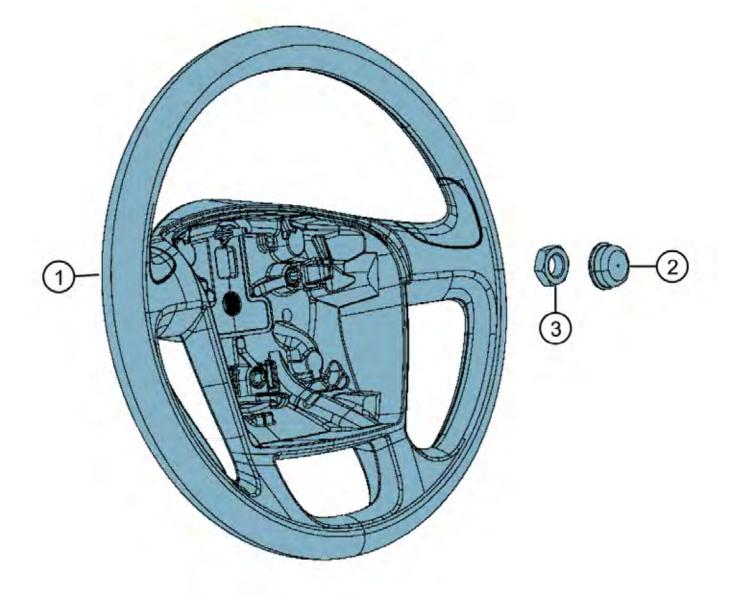


ACCELERATOR PEDAL ASSEMBLY

ITEM #	PRODUCT DESCRIPTION	PART NUMBER	QTY NEEDED
1	NUT, HEX LOCK, M8X1.25	06106123AA	4
2	PEDAL, ACCELERATOR	68208213AA	1
3	STOP, ACCELERATOR PEDAL	68232475AA	1
4	RETAINER, WIRING HARNESS (NOT SHOWN IN DIAGRAM)	68112811AA	1
5	CLIP, RETAINING (NOT SHOWN IN DIAGRAM)	68169574AA	1



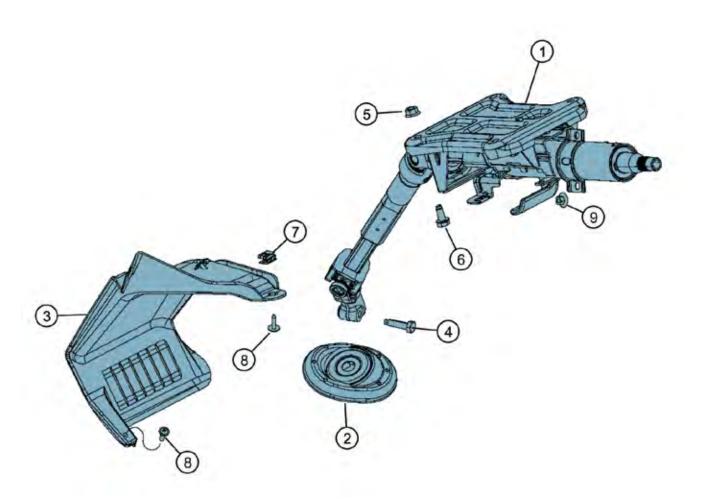
BEFORE REPLACING ACCELERATOR PEDAL, BE SURE TO FOLLOW FAULT CODE DIAGNOSTIC PROCEDURES IN SERVICE LIBRARY AND BE SURE TO CHECK WIRING AND CONNECTORS. P2122 AND P2127 WILL SET IF ACCELERATOR PEDAL CONNECTOR IS DISCONNECTED DURING DIAGNOSIS. MAKE SURE CODES ARE ACTIVE BEFORE REPLACING PEDAL. DTC P2299 IS USUALLY CAUSED BY A TWO FOOTED DRIVER AND ACCELERATOR PEDAL SHOULD NOT BE REPLACED FOR THIS FAULT IF DRIVING STYLE IS CONFIRMED WITH THE CUSTOMER.



STEERING WHEEL ASSEMBLY

ITEM #	PRODUCT DESCRIPTION	PART NUMBER	QTY NEEDED
1	WHEEL, STEERING [RDZ]	05281822AA	1
2	CAP, STUD NUT	05184349AF	1
3	NUT, M16X1.5	06512338AA	4

[RDZ] = STEERING WHEEL MOUNTED AUDIO CONTROLS

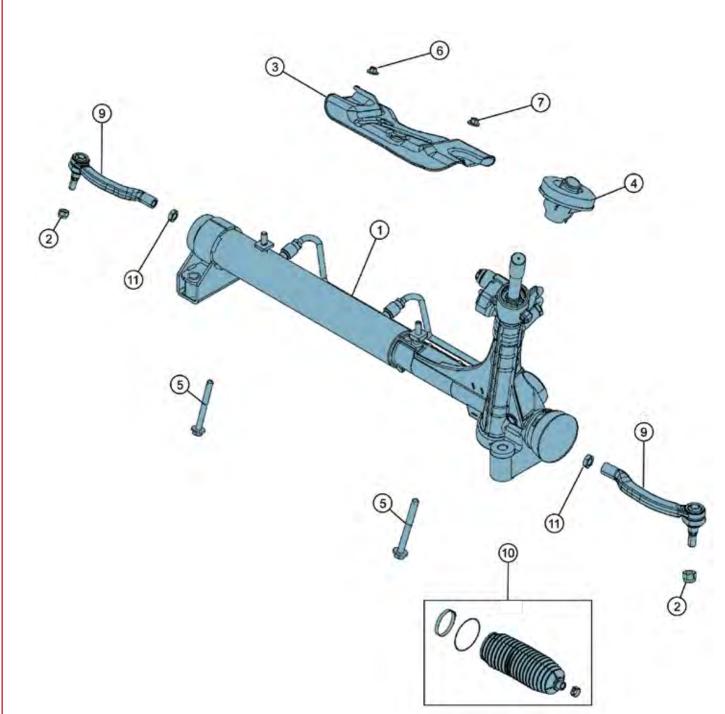


STEERING COLUMN ASSEMBLY

ITEM #	PRODUCT DESCRIPTION	PART NUMBER	QTY NEEDED
1	COLUMN, STEERING	1ZP20JXWAB	1
2	SPACER, STEERING COLUMN	68109575AA	1
3	COVER, STEERING COLUMN	1ZS75LAHAA	1
4	SCREW, STEERING COLUMN	68118641AA	1
5	NUT, HEX LOCK, M8X1.25	06106135AA	3
6	CLIP, SPRING, [X81]	68095828AA	2
7	SCREW	06106447AA	2
8	SCREW, LARGE ROUND WASHER HEAD	06107024AA	6
9	SHROUD, STEERING COLUMN, UPPER (NOT SHOWN IN ASSEMBLY)	1YB21JXWAA	1
10	SHROUD, STEERING COLUMN, LOWER (NOT SHOWN IN ASSEMBLY)	1YB20JXWAA	1
11	SHROUD, STEERING COLUMN [X81] (NOT SHOWN IN ASSEMBLY)	1ZS71JXWAA	1
12	SCREW, STEERING COLUMN SHROUD TO COLUMN (NOT SHOWN IN ASSEMBLY)	68162579AA	7

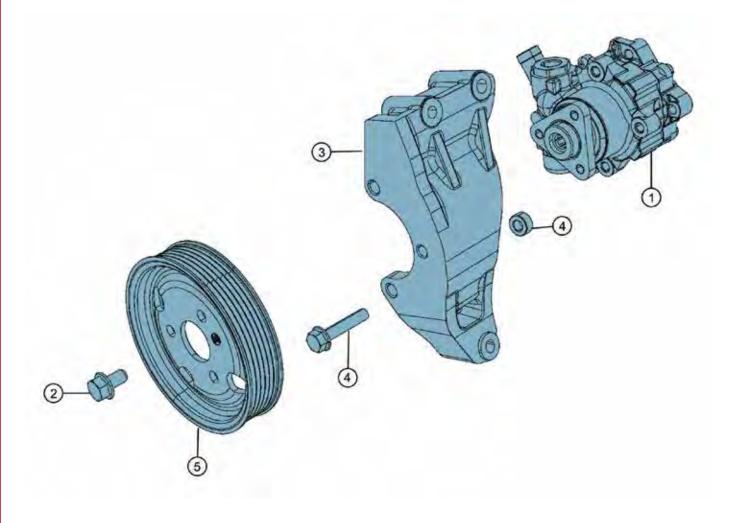
[X81] = INSTRUMENT PANEL PARTS MODULE

PART INFORMATION HIGHLIGHTED IN RED ARE SHOWN IN ILLUSTRATION, BUT ARE NOT AVAILABLE ON USPS CONFIGURATIONS



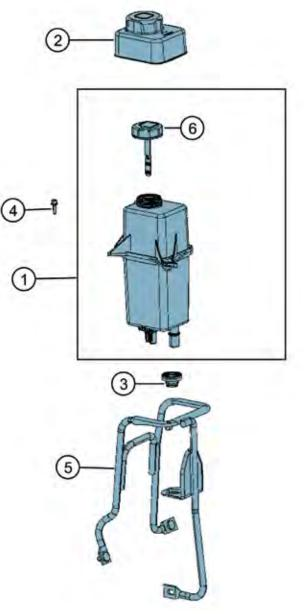
STEERING RACK AND PINION

ITEM #	PRODUCT DESCRIPTION	PART NUMBER	QTY NEEDED
1	GEAR, RACK AND PINION, INNER TIE RODS ARE ONLY SERVICED WITH THE STEERING GEAR	68440710AA	1
2	NUT, HEX LOCK, M14X1.5	06106987AA	2
3	HEAT SHIELD, STEERING GEAR	68167924AA	1
4	SEAL, STEERING COLUMN SHAFT	68134074AA	1
5	SCREW, HEX HEAD HEADER POINT	06510544AA	4
6	NUT AND WASHER, HEX LOCK CONED WASHER, M8X1.25	06509473AA	4
7	NUT, HEX, M8X1.25	06106166AA	2
9	TIE ROD END, OUTER		
9	TIE ROD END, OUTER, LEFT	68364925AA	1
9	TIE ROD END, OUTER, RIGHT	68364926AA	1
10	BOOT PACKAGE, STEERING COLUMN	68440709AA	1
11	JAM NUT, OUTER TIE ROD, PART SERVICED WITH OUTER TIE ROD END, (SERVICED IN ASSEMBLY)		



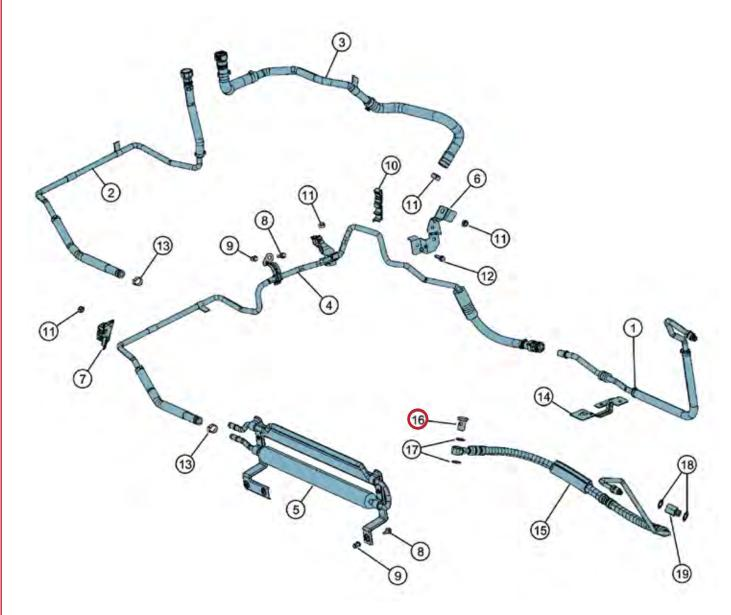
POWER STEERING PUMP

ITEM #	PRODUCT DESCRIPTION	PART NUMBER	QTY NEEDED
1	PUMP, POWER STEERING	68214885AA	1
2	BOLT, HEX FLANGE HEAD, M8X1.25X14.00	06106317AA	3
3	BRACKET, POWER STEERING PUMP	68217062AA	1
4	SCREW, HEX HEAD, M8X1.25X40	06104200AA	3
5	PULLEY, POWER STEERING PUMP	68246847AA	1
6	SPACER (NOT SHOWN IN DIAGRAM)	68222479AA	3



POWER STEERING RESERVIOR

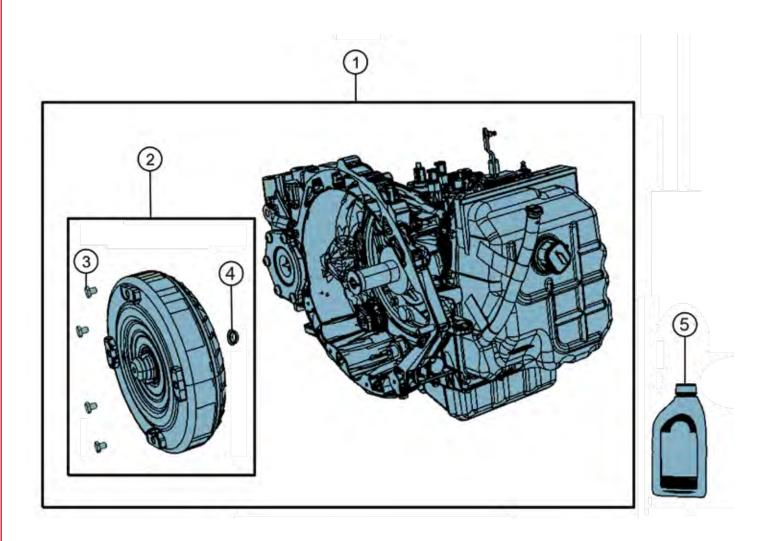
ITEM #	PRODUCT DESCRIPTION	PART NUMBER	QTY NEEDED
1	RESERVOIR, POWER STEERING FLUID	68135084AA	1
2	COVER, RESERVOIR	68100663AA	1
3	GROMMET, COOLANT BOTTLE	68109391AA	2
	SCREW AND WASHER		
4	SCREW AND WASHER, POWER STEERING HOSE BRACKET TO ENGINE	06106793AA	1
	SCREW AND WASHER, POWER STEERING RESERVOIR TO COOLANT RESERVOIR	06107003AA	2
5	BRACKET, POWER STEERING RESERVOIR	68169298AB	1
6	CAP, POWER STEERING RESERVOIR	68133275AA	1
7	SCREW, HEX FLANGE HEAD, RESERVOIR TO BRACKET (NOT SHOWN IN DIAGRAM)	06105034AA	2



STEERING

POWER STEERING HOSES

ITEM #	PRODUCT DESCRIPTION	PART NUMBER	QTY NEEDED
1	HOSE, POWER STEERING RETURN, R&P TO JUMPER	68167922AD	1
2	HOSE, POWER STEERING RETURN, P/S COOLER TO P/S RESERVOIR	68169572AE	1
3	HOSE, POWER STEERING RETURN, RESERVOIR TO PUMP	68168027AE	1
4	HOSE, POWER STEERING RETURN, JUMPER TO P/S COOLER	68169571AI	1
5	COOLER, POWER STEERING	68214348AE	1
6	BRACKET, POWER STEERING HOSE, P/S RETURN HOSE TO SIDE RAIL	68169286AA	1
7	BRACKET, POWER STEERING HOSE, P/S RETURN HOSE TO RADIATOR CROSSMEMBER RIGHT	68169289AA	1
8	BOLT, HEX FLANGE HEAD	06106992AA	1
9	NUT/RIVET	06106217AA	1
10	CLIP, POWER STEERING HOSE	68227046AB	2
11	NUT, HEX FLANGE, POWER STEERING RETURN CLIP TO FRONT RIGHT SIDE RAIL	06106158AA	1
12	BOLT, HEX FLANGE HEAD, M6X1.00X16.00	06106318AA	2
13	CLAMP, HOSE	06107095AA	2
	BRACKET, MOUNTING		
14	RIGHT	68196491AA	1
	LEFT	68196492AB	1
15	HOSE, POWER STEERING PRESSURE	68167921AD	1
16	BOLT, BANJO		
17	SEAL, RING	68096915AA	1
18	O RING, POWER STEERING HOSE	68223861AA	2
	FITTING, MALE		
19	PRESSURE	68109695AA	1
	RETURN	68109696AA	1



TRANSMISSION/TRANSAXLE ASSEMBLY

ITEM #	PRODUCT DESCRIPTION	PART NUMBER	QTY NEEDED
1	TRANSMISSION KIT, WITH TORQUE CONVERTER	R8599680AA	1
2	CONVERTER KIT, TORQUE	04753538AB	1
3	BOLT, HEX HEAD, M10X1.50X13.20	06504383	4
4	SEAL, TORQUE CONVERTER HUB	05222629	1
5	FLUID, AUTOMATIC TRANSMISSION ATF+4, QUART, STANDARD MS-9602-F	68218057AC	AR
	OVERHAUL KIT, TRANSMISSION		
6	OVERHAUL KIT (NOT SHOWN IN DIAGRAM)	68272621AE	1
	BANNER KIT (NOT SHOWN IN DIAGRAM)	68272623AE	1
	MASTER KIT (NOT SHOWN IN DIAGRAM)	68272623AE	1



TECH TIP DESCRIPTION: 1. ALL PROMASTER (VF) 3.6L/62TE EQUIPPED VEHICLES:

A) IF THE TRANSMISSION BRACKET TO THE TRANSMISSION CASE FASTENERS ARE REMOVED DURING SERVICING, THE FASTENERS (PART NUMBER 06511385As) MUST BE REPLACED AS THEY ARE ONE-TIME USAGE.

B) VEHICLES BUILT PRIOR TO 10/23/2015 REQUIRES SERVICE KIT PN 68461214AA; INCLUDES TRANSMISSION ISOLATOR PN 68264483AA, AND ADAPTATION BRACKET 68264479AA AND FASTENER SERVICE KIT PN 68329056AA.

C) VEHICLES BUILT ON OR AFTER 10/23/2015 WILL REQUIRE ONLY THE FASTENER SERVICE KIT PN 68329056AA.

2. ONLY USE THE REMAN 62TE SPECIFIED IN STARPARTS FOR EACH MODEL YEAR

ONLY USE R8210327As FOR 2014 - 2018 VF. / ONLY USE R8453637As FOR 2019 VF. / ONLY USE R8599680AA FOR 2020/1VF.

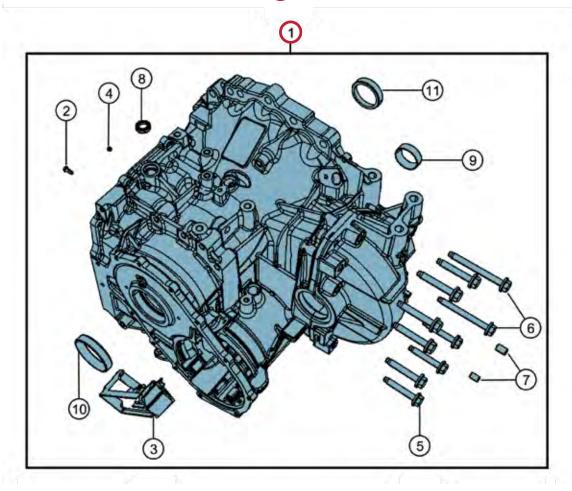
INSTALLING A R8453637As OR R8599680As IN A 2014-18 VF WILL RESULT IN A 2014-18 MY CORE BEING RETURNED. MOPAR CAN NO LONGER CONVERT 2014-18 VF 62TE CORE TO THE 2019-21 VERSION. CONTINUED MIS-USAGE WILL RESULT IN A CORE SHORTAGE. MOPAR MAY DENY WARRANTY CLAIMS WHERE THE INCORRECT VERSION IS USED IN 2014-18 VF.

3. THE ENGINE TO TRANSMISSION DOWEL PINS ARE CRITICAL TO THE LONGEVITY OF SEVERAL COMPONENTS. VERIFY THE DOWEL PINS ARE IN THE REAR FACE OF ENGINE BLOCK BEFORE INSTALLING A REPLACEMENT TRANSMISSION. MOPAR WILL ADD LOOSE DOWEL PINS WITH REMANUFACTURED 62TE.

4. ALL 62TE EQUIPPED VEHICLES. IF VEHICLE IS JERKING/SLIPPING WITH MIL CODE (S) P0740 OR P2764, CHECK TCC SOLENOID OPERATION. IF TCC SOLENOID IS OK, THE CODES ARE INDICATIVE OF A TORQUE CONVERTER FAILURE. REPLACE THE TORQUE CONVERTER.

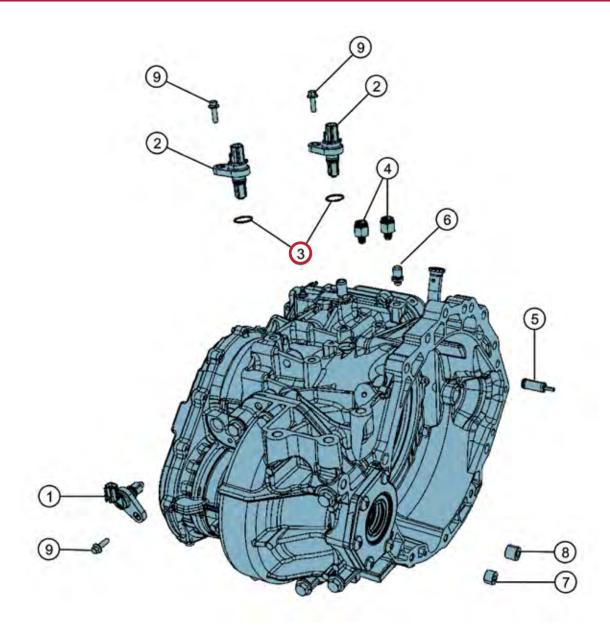
5. THERE MAY BE INCORRECT FLUID MEASUREMENT ON THE DIPSTICK TOOL WHEN CHECKING 62TE FLUID LEVEL AFTER FILLING THE ATF AS PER SERVICE LIBRARY SPECIFICATION. PLEASE CHANGE WITH NEW VALVE BODY PAN P/N:68145886As AS THERE MAY BE INCORRECT VALVE BODY PAN IS USED IN TRANSMISSION.

PART INFORMATION HIGHLIGHTED IN RED ARE SHOWN IN ILLUSTRATION, BUT ARE NOT AVAILABLE ON USPS CONFIGURATIONS



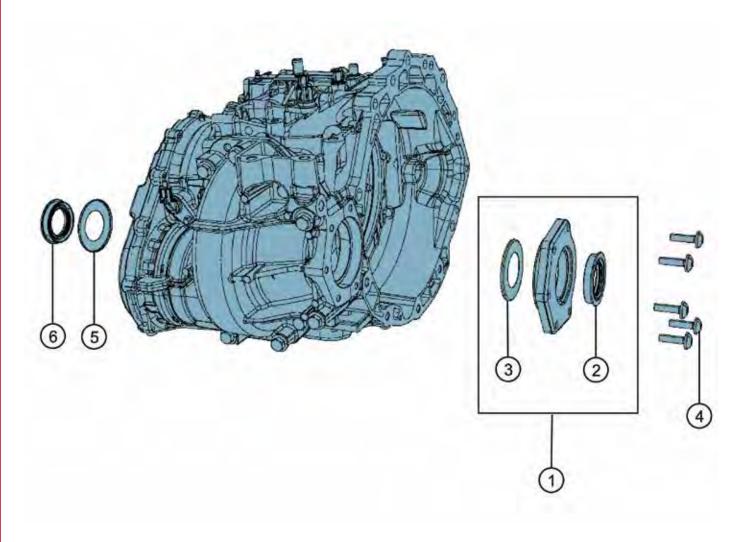
TRANSMISSION/TRANSAXLE CASE

ITEM #	PRODUCT DESCRIPTION	PART NUMBER	QTY NEEDED
1	CASE, TRANSAXLE (NOT SERVICED)		
2	PLUG, TRANSMISSION CASE	06036759AA	2
3	DEFLECTOR	04872683AA	1
4	BALL, TRANSMISSION OIL PUMP	00152127	11
5	SCREW AND WASHER, HEX HEAD, M10X1.50X65.00	06508543AA	8
6	SCREW, HEX FLANGE HEAD, M10X1.5X65	06509112AA	2
7	PIN, CHAMFER M10X15.00	06102388AA	2
8	SEAL, TRANSMISSION ROTATING SHAFT IN CASE ASSY	05078952AA	1
9	CUP, FINAL DRIVE PINION BEARING	05078695AB	1
10	BEARING CUP, OUTPUT SHAFT	04412234	1
11	BEARING CUP, DIFFERENTIAL	04567022	1



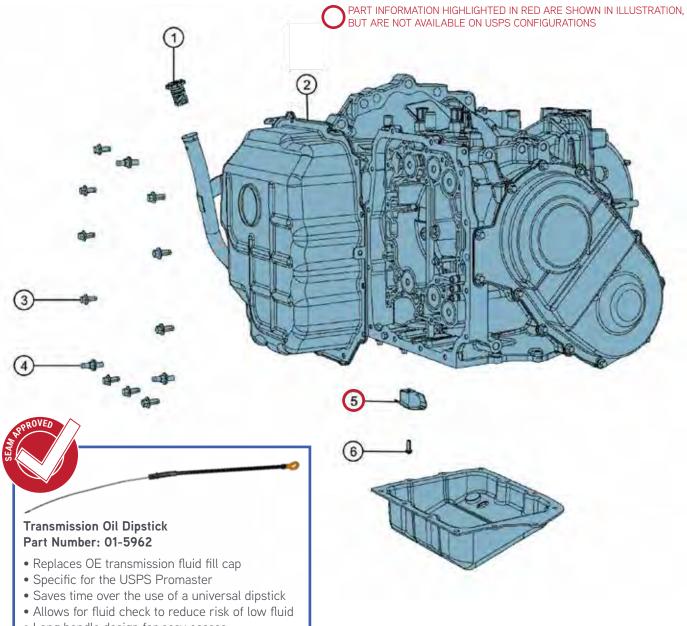
SENSORS, SWITCHES AND VENTS

ITEM #	PRODUCT DESCRIPTION	PART NUMBER	QTY NEEDED
1	SPEED SENSOR ASSY, TRANSFER	05078930AA	1
2	SPEED SENSOR ASSY, INPUT OUTPUT	05078554AA	2
3	O RING, TRANS SPEED SENSOR, INCLUDED IN ITEM #2 (SERVICED IN ASSEMBLY)		
4	CONNECTOR, OIL COOLER HOSE	04800267AA	2
5	VALVE, COOLER BYPASS	04659946AB	1
6	VENT ASSY, TRANSMISSION AIR	04505557AB	1
7	PLUG, PIPE	06036760AA	1
8	PLUG, TRANSMISSION CASE	06036758AA	1
9	SCREW, HEX FLANGE HEAD, M6X1X20	06101331	3



EXTENSIONS AND ADAPTORS

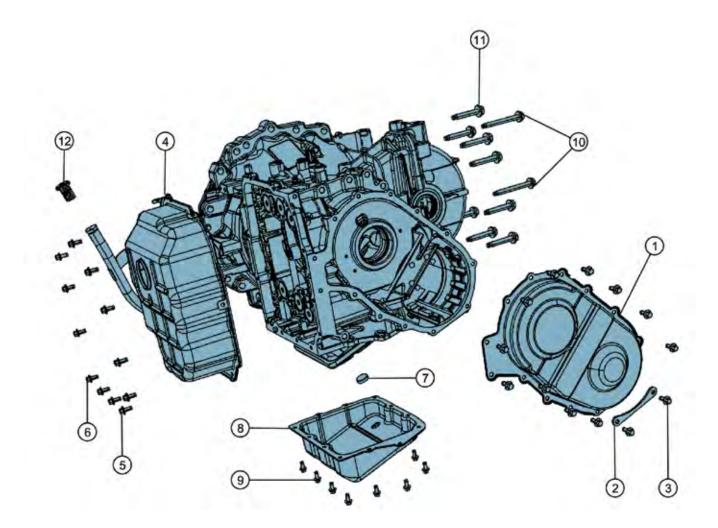
ITEM #	PRODUCT DESCRIPTION	PART NUMBER	QTY NEEDED
1	EXTENSION ASSY, TRANSMISSION	05078687AA	1
2	SEAL	04412522AC	1
3	DAM, TRANS CASE DIFFERENTIAL OIL	05078686AA	1
4	SCREW, M8X1.25X30.00	06508573AA	5
5	DAM, TRANS CASE DIFFERENTIAL OIL	05078686AA	1
6	SEAL	04412522AC	1



• Long handle design for easy access

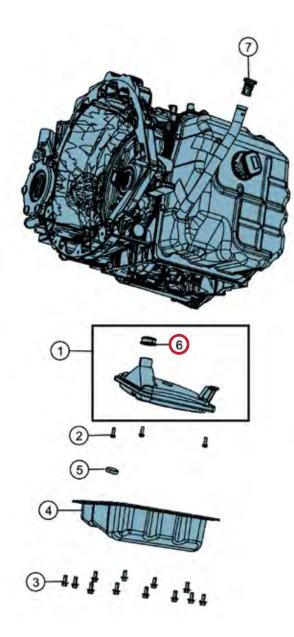
OIL FILL TUBE ASSEMBLY

ITEM #	PRODUCT DESCRIPTION	PART NUMBER	QTY NEEDED
1	EXTENSION ASSY, TRANSMISSION	05078687AA	1
2	SEAL	04412522AC	1
3	DAM, TRANS CASE DIFFERENTIAL OIL	05078686AA	1
4	SCREW, M8X1.25X30.00	06508573AA	5
5	DAM, TRANS CASE DIFFERENTIAL OIL	05078686AA	1
6	SEAL	04412522AC	1



OIL PAN, COVER AND COMPONENTS

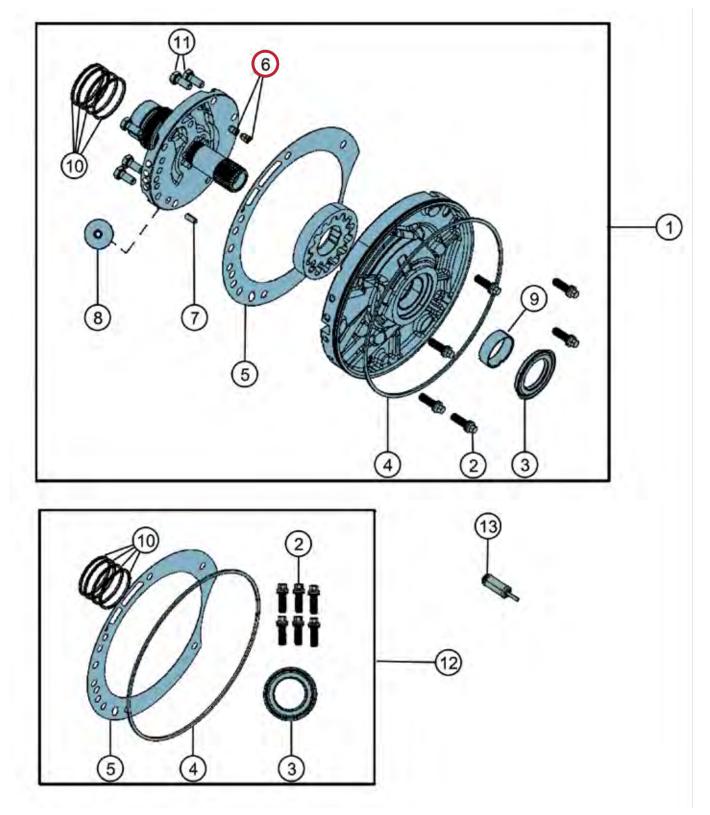
ITEM #	PRODUCT DESCRIPTION	PART NUMBER	QTY NEEDED
1	COVER, TRANSMISSION END	05078570AB	1
2	STRAP, LOWER END TRANSMISSION COVER	05078868AA	1
3	BOLT, HEX FLANGE HEAD, M6X1.00X14.00, END COVER TO CASE	06102403AA	10
4	COVER, VALVE BODY	68145886AC	1
5	BOLT, HEX FLANGE HEAD, M6X1.00X14.00, VALVE BODY PAN TO CASE	06102403AA	10
6	STUD, DOUBLE ENDED	06509255AA	3
7	MAGNET, TRANSMISSION	68207789AA	1
8	PAN, TRANSMISSION OIL	05078556AA	1
9	BOLT, HEX FLANGE HEAD, M6X1.00X14.00, OIL PAN TO CASE	06102403AA	11
10	SCREW, HEX FLANGE HEAD, M10X1.5X65	06509112AA	2
11	SCREW AND WASHER, HEX HEAD, M10X1.50X65.00	06508543AA	8
12	CAP, OIL FILLER	04591959AA	1



TRANSMISSION FILTERS

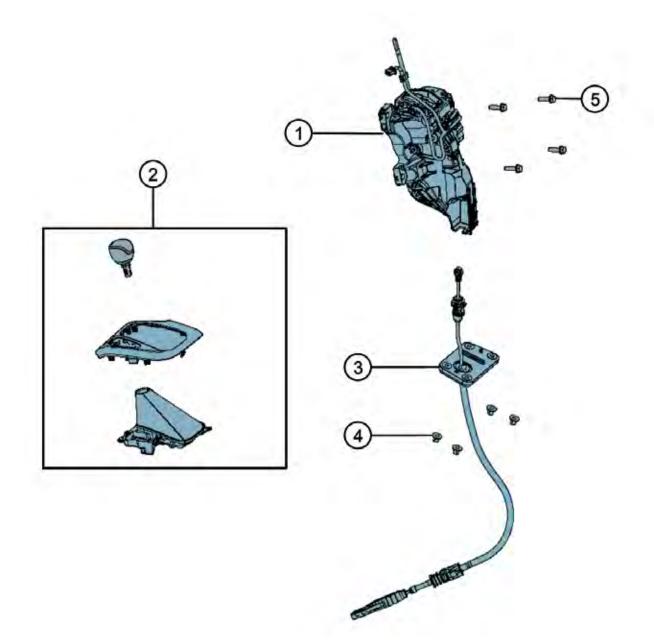
ITEM #	PRODUCT DESCRIPTION	PART NUMBER	QTY NEEDED
1	FILTER PACKAGE, TRANSMISSION OIL	68018555AA	1
2	BOLT	06509582AA	3
3	BOLT, HEX FLANGE HEAD, M6X1.00X14.00	06102403AA	12
4	PAN, TRANSMISSION OIL	05078556AA	1
5	MAGNET, TRANSMISSION	68207789AA	1
6	SEAL (SERVICED IN ASSEMBLY)		
7	CAP, OIL FILLER	04591959AA	1

PART INFORMATION HIGHLIGHTED IN RED ARE SHOWN IN ILLUSTRATION, BUT ARE NOT AVAILABLE ON USPS CONFIGURATIONS



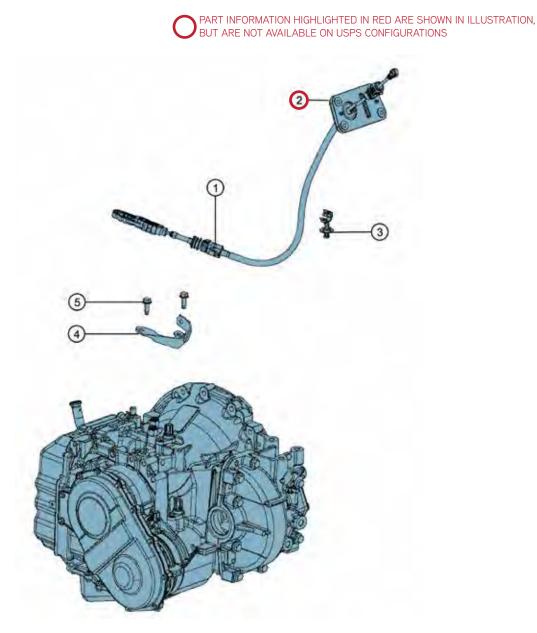
OIL PUMP ASSEMBLY

ITEM #	PRODUCT DESCRIPTION	PART NUMBER	QTY NEEDED
1	PUMP KIT, TRANSMISSION OIL, REMANUFACTURED	R8052759AB	1
2	SCREW AND WASHER, HEX FLANGE HEAD, M8X1.25X25	06506408AA	6
3	SEAL, IMPELLER	05078684AA	1
4	SEAL, OIL PUMP	04659945	1
5	GASKET, TRANSMISSION OIL PUMP	05078568AA	1
6	BALL, CHECK (REFERENCE ONLY)		
7	DOWEL PIN	06100902	1
8	BALL, TRANSMISSION OIL PUMP	00152127	1
9	BUSHING, FRONT PUMP (NO LONGER SERVICED, AVAILABLE IN OIL PUMP KIT ONLY)	04800379AA	1
10	SEAL, RING, REACTION SUPPORT	04471874	4
11	BOLT, HEX HEAD, M8X1.25X19	06500211	6
12	SEAL AND GASKET PACKAGE, TRANSMISSION OIL PUMP	68014103AA	1
13	VALVE, COOLER BYPASS	04659946AB	1



GEARSHIFT CONTROLS

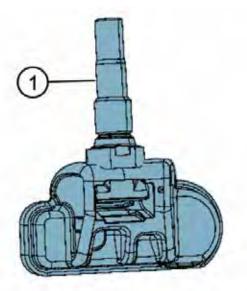
ITEM #	PRODUCT DESCRIPTION	PART NUMBER	QTY NEEDED
1	SHIFTER, TRANSMISSION	05154965AE	1
2	KNOB KIT, SHIFTER	5NH52LXHAD	1
3	CABLE, GEARSHIFT CONTROL	68166623AC	1
4	NUT, M6X1	06106154AA	4
5	SCREW, HEX FLANGE HEAD, M10X1.50X30.00	06105063AA	1

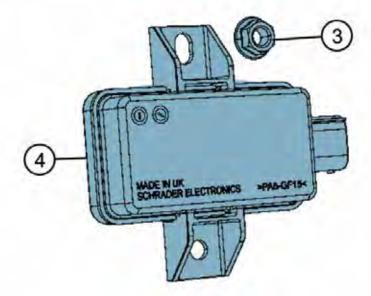


GEARSHIFT LEVER, CABLE AND BRACKET

ITEM #	PRODUCT DESCRIPTION	PART NUMBER	QTY NEEDED
1	CABLE, GEARSHIFT CONTROL	68166623AC	1
2	GROMMET, SERVICED WITH THE CABLE (SERVICED IN ASSEMBLY)		
3	CLIP, BRAKE BOOSTER VACUUM	68073514AA	1
4	BRACKET, TRANSMISSION CONTROL CABLE (USE CLIP P/N 04877053AA FOR ATTACHING SHIFTER CABLE AT CABLE BRACKET)	05310005AC	1
5	SCREW, HEX FLANGE HEAD, M10X1.50X30.00	06105063AA	1

WHEEL COMPONENTS





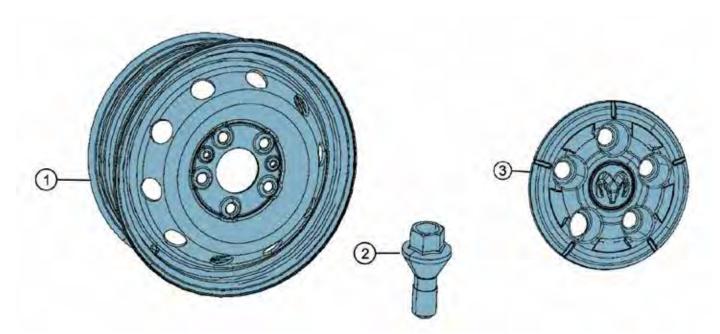
TIRE MONITORING SYSTEM

ITEM #	PRODUCT DESCRIPTION	PART NUMBER	QTY NEEDED
1	SENSOR, TIRE PRESSURE, VALVE STEM	68510378AA	4
2	NUT, TIRE PRESSURE SENSOR (NOT SHOWN ON DIAGRAM)	05154877AA	4
3	NUT, HEX FLANGE	06106158AA	2
4	MODULE, TIRE PRESSURE MONITORING	68158118AC	1
5	STEM, WHEEL VALVE [X88], [XGM] (NOT SHOWN ON DIAGRAM)	52057949AC	1

[XGM] = TIRE PRESSURE MONITORING DISPLAY

[X88] = TIRE & WHEEL PARTS MODULE

WHEEL COMPONENTS



WHEELS, WHEEL COVERS AND HARDWARE

ITEM #	PRODUCT DESCRIPTION	PART NUMBER	QTY NEEDED
1	WHEEL, STEEL [X88], [WCS]	68417596AA	2
2	STUD, WHEEL	68095788AA	20
3	COVER, WHEEL [WMN], [MZZ]	68417597AA	4

[WCS] = 16X6.0 STEEL WHEELS

[WMN] = WHEEL CENTER CAP

[MZZ] = BRANDED WHEEL/COVER CENTER CAP

[X88] = TIRE & WHEEL PARTS MODULE

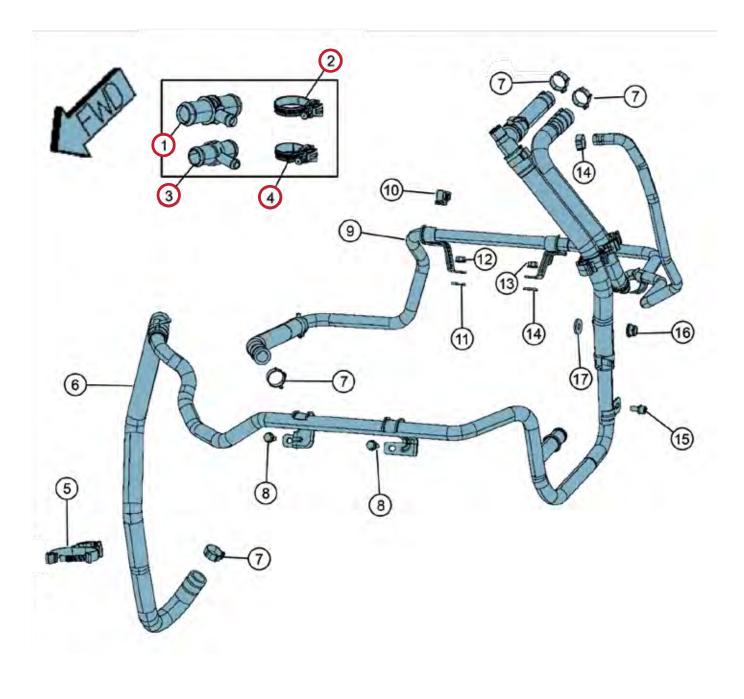
PART INFORMATION HIGHLIGHTED IN RED ARE SHOWN IN ILLUSTRATION, BUT ARE NOT AVAILABLE ON USPS CONFIGURATIONS 3 (1)5 4 10 11 8 6 ٩ (14) -0 13 15 16 20) (19)

HVAC ASSEMBLY

ITEM #	PRODUCT DESCRIPTION	PART NUMBER	QTY NEEDED
1	VALVE KIT, A/C EXPANSION, INCLUDES: BOLTS, O-RINGS	68153947AA	1
2	SEAL KIT, SLIM LINE	68153949AA	1
3	EVAPORATOR, AIR CONDITIONING	68153946AA	1
4	CORE, HEATER	68232364AA	1
5	SEAL KIT, A/C AND HEATER UNIT	68232365AA	1
6	DUCT, A/C AND HEATER	05191353AB	1
7	ACTUATOR, A/C AND HEATER	68018109AA	1
8	HOUSING, DISTRIBUTION	68232362AA	1
9	DUCT, FLOOR	68038529AA	1
10	HEATER, CAB (NOT SERVICED)		
11	BAFFLE, HEATER UNIT	68018839AA	1
12	RELAY, ELECTRICAL	06106093AA	2
13	NUT, HEX FLANGE	06106158AA	2
14	SCREW AND WASHER, HEX FLANGE HEAD	06106404AA	4
15	HOUSING, A/C AND HEATER (INCLUDES EVAPORATOR TEMPERATURE SENSOR, NOT SERVICED SEPARATELY.)	68232363AA	1
16	CLAMP, HOSE	06106358AA	1
17	DRAIN, HEATER AND A/C	68232370AA	1
18	SCREW	04720533	1
19	MODULE, POWER, BLOWER MOTOR	68018105AA	1
20	MOTOR, BLOWER WITH WHEEL	68250220AC	1
21	SCREW, TAPPING	06107079AA	1
22	FILTER, CABIN AIR	68169308AA	1

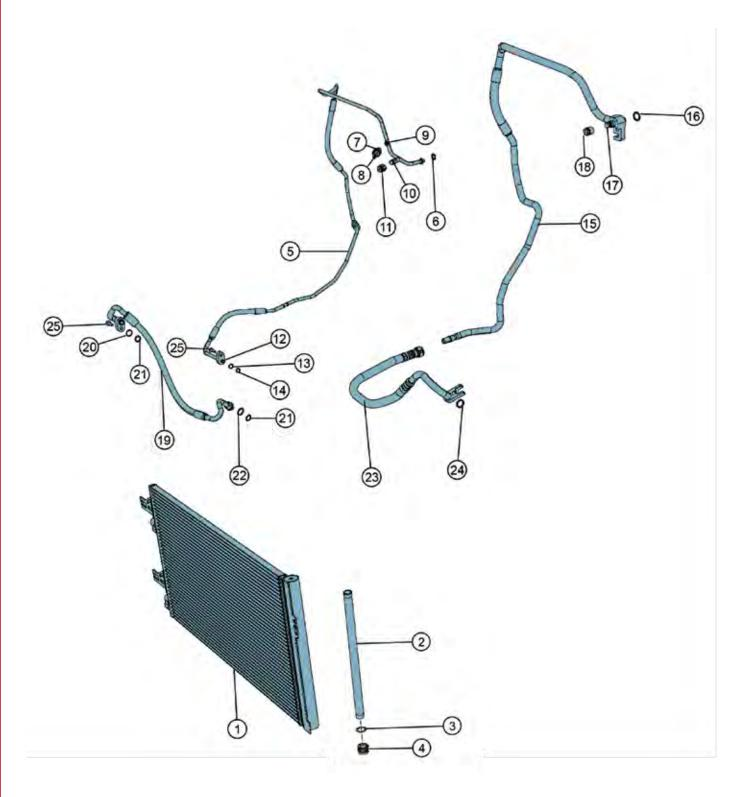


PART INFORMATION HIGHLIGHTED IN RED ARE SHOWN IN ILLUSTRATION, BUT ARE NOT AVAILABLE ON USPS CONFIGURATIONS



HEATER PLUMBING

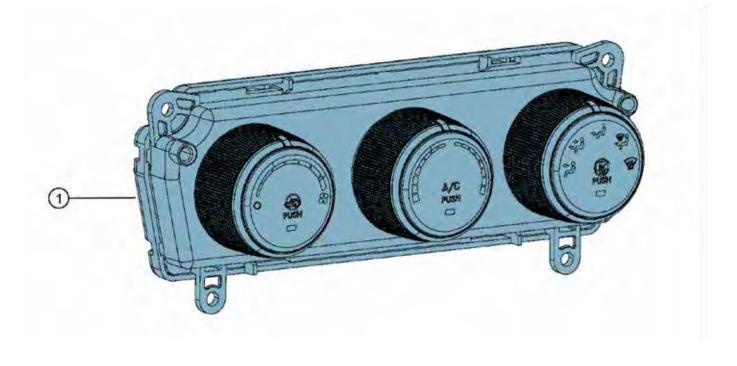
ITEM #	PRODUCT DESCRIPTION	PART NUMBER	QTY NEEDED
1	CONNECTOR, HEATER HOSE (FOR REAR HEAT/AC PREP PACKAGE ONLY)		
2	CLAMP, HOSE (FOR REAR HEAT/AC PREP PACKAGE ONLY)		
3	CONNECTOR, 3 WAY (FOR REAR HEAT/AC PREP PACKAGE ONLY)		
4	CLAMP, HOSE, FOR REAR HEAT/AC PREP PACKAGE ONLY		
5	CLIP, TUBE (HEATER HOSE TO RADIATOR HOSE)	68217625AB	1
6	HOSE, HEATER RETURN	52014856AE	1
7	CLAMP, HOSE, M21.50	06106291AA	1
8	BOLT	68111560AA	4
9	HOSE, HEATER SUPPLY	52014853AC	1
10	CLIP, TUBE (HEATER HOSE TO RADIATOR HOSE)	68217625AB	1
11	WASHER, FLAT, M6	06107092AA	2
12	NUT, HEX, M8X1.25	06107086AA	1
13	NUT, HEX, M6	06107085AA	2
14	CLAMP, HOSE, HEATER INLET HOSE TO COOLANT BOTTLE	06106139AA	1
15	BOLT AND WASHER, HEX HEAD, M6X1.00X14.00	06106288AA	1
16	NUT, HEX, M6	06107085AA	2
17	WASHER, FLAT, M8	06107093AA	1



A/C PLUMBING

ITEM #	PRODUCT DESCRIPTION	PART NUMBER	QTY NEEDED
1	CONDENSER, AIR CONDITIONING	57008243AB	1
2	FILTER	68240019AA	1
3	RETAINER	68240026AA	1
4	PLUG	68240020AA	1
5	LINE, A/C LIQUID, [HAA]	68157080AE	1
6	O RING, A/C LINE	05183358AA	1
7	VALVE CORE, A/C LINE, [HAA]	05003862AA	1
8	VALVE, A/C PRESSURE TRANSDUCER, [HAA]	68308727AA	1
9	O RING, A/C LINE	05183358AA	1
10	VALVE CORE, A/C LINE	05003862AA	1
11	CAP, A/C CHARGE VALVE, [HAA]	05161786AA	1
12	SEAL, SLIM LINE, 1/2	68100681AA	1
13	O RING, A/C, YELLOW	68232799AA	1
14	O RING, A/C, GREEN	68232802AA	1
15	LINE, A/C SUCTION	68157071AE	1
16	SEAL, SLIM LINE, 3/4	68100682AA	1
17	VALVE CORE, A/C LINE	05003862AA	1
18	CAP, A/C CHARGE VALVE	05161786AA	1
19	LINE, A/C DISCHARGE	68157074AE	1
20	SEAL, SLIM LINE, 1/2	68100681AA	1
21	O RING, A/C, YELLOW	68232795AA	1
22	O RING, A/C, GREEN	68232796AA	1
23	LINE, A/C SUCTION	68157071AE	1
24	SEAL, SLIM LINE, 3/4	68100682AA	1
25	SCREW, M6X1X25	06106156AA	1
26	CLIP, TUBE (NOT SHOWN IN DIAGRAM)	68134316AA	1
27	CLIP, TUBE (NOT SHOWN IN DIAGRAM)	68134596AA	1

[HAA] = AIR CONDITIONING



A/C AND HEATER CONTROLS

ITEM #	PRODUCT DESCRIPTION	PART NUMBER	QTY NEEDED
1	CONTROL, A/C AND HEATER [GFA], [GTB], [GTL], [GTR], [HAA],	6RK11DX9AB	1

[GFA] = REAR WINDOW DEFROSTER

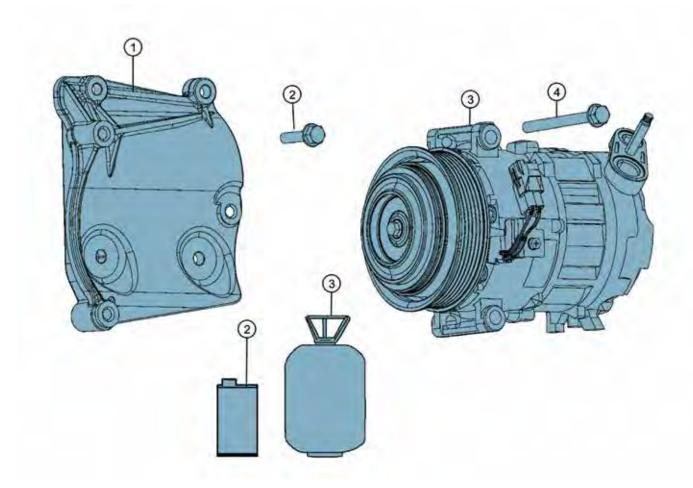
[GTB] = WIDE POWER HEATED MIRRORS

[GTL] = POWER HEATED FOLD-AWAY MIRRORS

[GTR] = POWER FOLDING/HEATED MIRRORS

[HAA] = AIR CONDITIONING

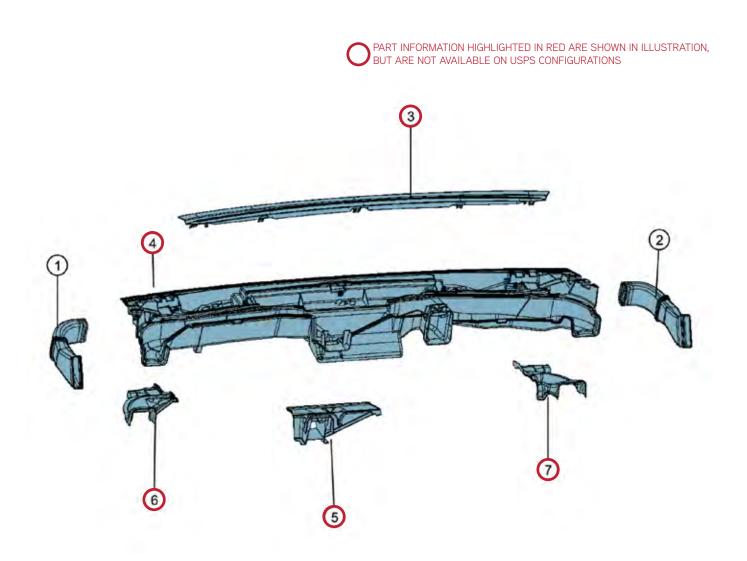
AIR CONDITIONERS AND HEATERS



A/C COMPRESSOR AND MOUNTING

ITEM #	PRODUCT DESCRIPTION	PART NUMBER	QTY NEEDED
1	COMPRESSOR, AIR CONDITIONING	68149886AB	1
2	BRACKET, AIR CONDITIONING	04627822AA	1
3	SCREW, HEX FLANGE HEAD, M8X1.25X35	05096986AA	1
4	BOLT, HEX HEAD, M8X1.25X90	06104035AA	3
5	LUBRICANT, COMPRESSOR	68224150AB	1
6	REFRIGERANT, R134A, 1 POUND (REFERENCE ONLY)		

AIR CONDITIONERS AND HEATERS



FRONT AIR DUCT ASSEMBLY

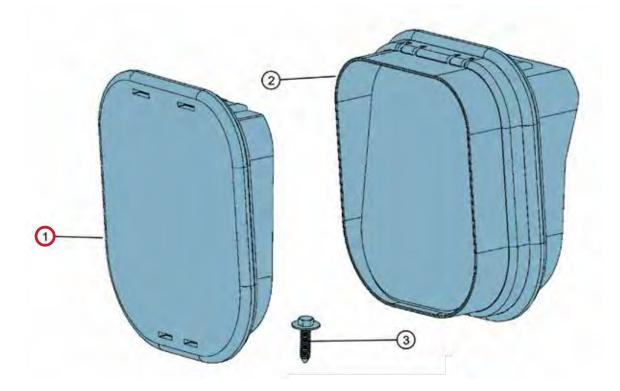
ITEM #	PRODUCT DESCRIPTION	PART NUMBER	QTY NEEDED
1	DUCT, DEMISTER, [X81]	68169357AA	1
2	DUCT, DEMISTER, [X81]	68169358AA	1
3	GRILLE, DEFROSTER	1YB22JXWAA	1
4	DUCT, INSTRUMENT PANEL, SERVICED IN INSTRUMENT PANEL (SERVICED IN ASSEMBLY)		
5	DUCT, INSTRUMENT PANEL, CENTER, SERVICED IN INSTRUMENT PANEL (SERVICED IN ASSEMBLY)		
6	DUCT, AIR OUTLET, LEFT, SERVICED IN INSTRUMENT PANEL (SERVICED IN ASSEMBLY)		
7	DUCT, AIR OUTLET, RIGHT, SERVICED IN INSTRUMENT PANEL (SERVICED IN ASSEMBLY)		

[X81] = INSTRUMENT PANEL PARTS MODULE

AIR CONDITIONERS AND HEATERS



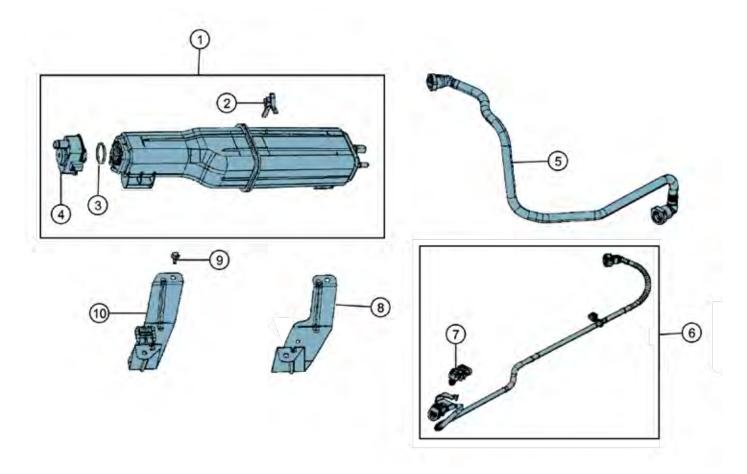
PART INFORMATION HIGHLIGHTED IN RED ARE SHOWN IN ILLUSTRATION, BUT ARE NOT AVAILABLE ON USPS CONFIGURATIONS



EXHAUSTER ASSEMBLY

ITEM #	PRODUCT DESCRIPTION	PART NUMBER	QTY NEEDED
1	CAP, EXHAUSTER		
	BEZEL, EXHAUSTER		
2	SIDE	68134923AC	2
	REAR	68223622AA	2
5	SCREW, M4X2.5X16	06106212AA	4

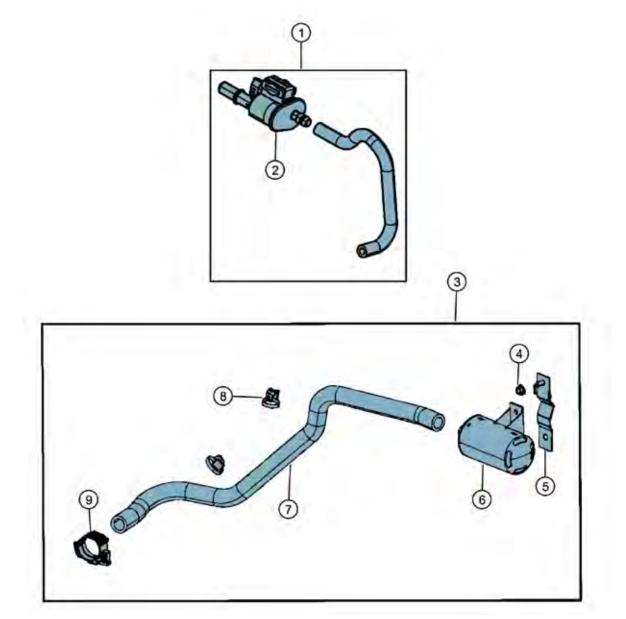
EMISSION CONTROLS



VACUUM CANISTER AND LEAK DETECTION PUMP

ITEM #	PRODUCT DESCRIPTION	PART NUMBER	QTY NEEDED
1	CANISTER, VAPOR	52029887AD	1
2	CLIP, FUEL TUBE	52122565AA	1
3	SEAL, VAPOR CANISTER, SEAL	68321481AA	1
4	DETECTOR, EVAPORATIVE SYSTEM INTEGRITY MODULE	04861959AD	1
5	HOSE, FUEL TANK VENT	52029491AB	1
6	TUBE, VAPOR	57008424AC	1
7	SENSOR, FUEL VAPOR (ALSO REFERRED AS A FUEL TANK PRESSURE SENSOR)	68525698AA	1
8	BRACKET, VAPOR CANISTER	52029517AB	1
9	SCREW, HEX FLANGE HEAD, M8X1.25X30.0	06509797AA	7
10	BRACKET, VAPOR CANISTER	52029518AB	1

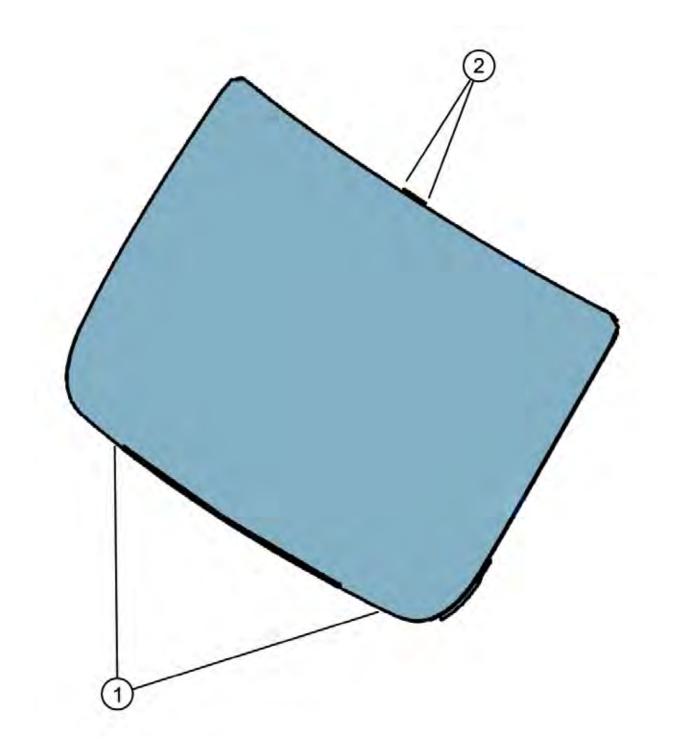
EMISSION CONTROLS



EMISSION CONTROL VACUUM HARNESS

ITEM #	PRODUCT DESCRIPTION	PART NUMBER	QTY NEEDED
1	VALVE, PURGE CONTROL	04627832AB	1
2	VALVE, PURGE CONTROL	04627694AB	1
3	FILTER, FUEL VAPOR VENT	68233217AA	1
4	NUT, HEX FLANGE	06106158AA	1
5	BRACKET, FUEL FILTER	68233646AA	1
6	FILTER, FUEL FILLER VENT	68080298AA	1
7	HOSE, FUEL VAPOR	68233349AA	1
8	CLIP	04793468	1
9	CLIP	68162799AA	1



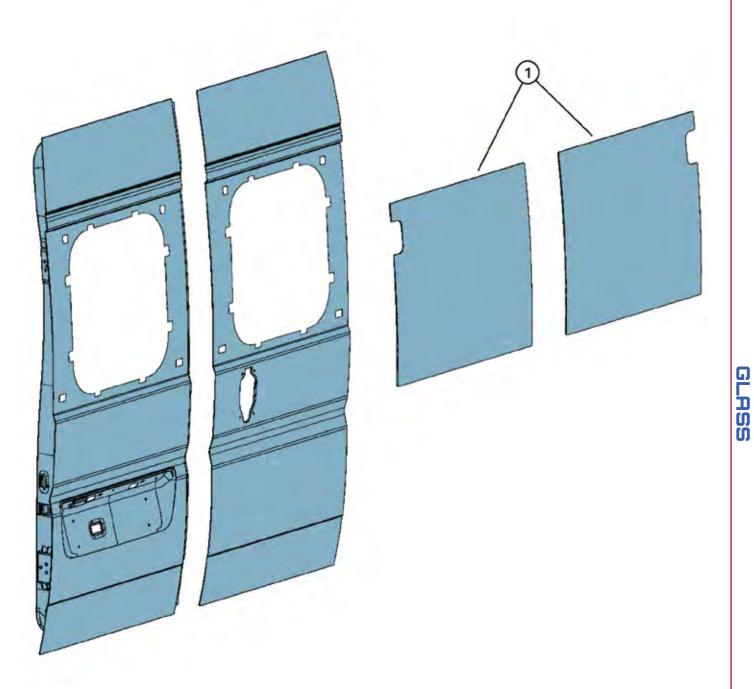


FRONT WINDSHIELD GLASS

ITEM #	PRODUCT DESCRIPTION	PART NUMBER	QTY NEEDED
1	WINDSHIELD, SHIPPING ASSEMBLY - 30 LITE GLASS [GBB]	68209698AA	1
2	SPACER, GLASS ATTACH	68095235AA	2

[GBB] = TINTED WINDSHIELD GLASS



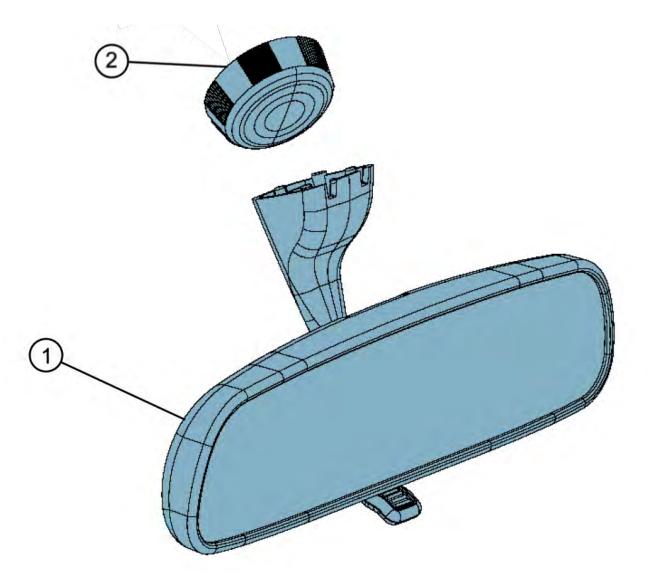


REAR WINDSHIELD GLASS

ITEM #	PRODUCT DESCRIPTION	PART NUMBER	QTY NEEDED
	GLASS,REAR DOOR		
1	LEFT [GLF]	68166390AA	1
	RIGHT [GLF]	68166391AA	1

[GLF] = 260 DEG OPENING REAR HINGED DOORS



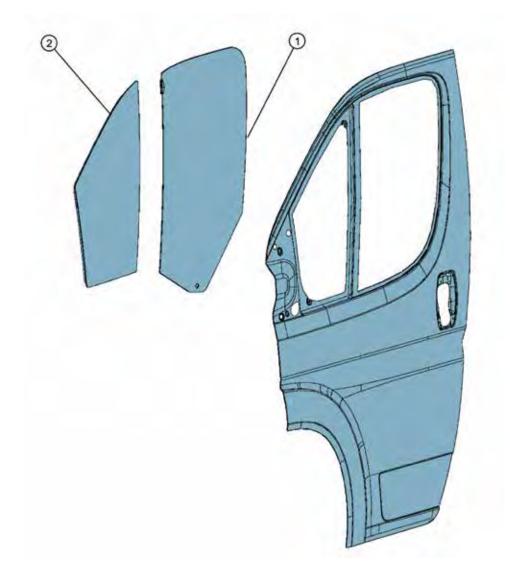


INSIDE REARVIEW MIRROR

ITEM #	PRODUCT DESCRIPTION	PART NUMBER	QTY NEEDED
1	MIRROR, INSIDE REAR VIEW [GNA]	57010393AC	1
2	COVER, INSIDE MIRROR PLUG		

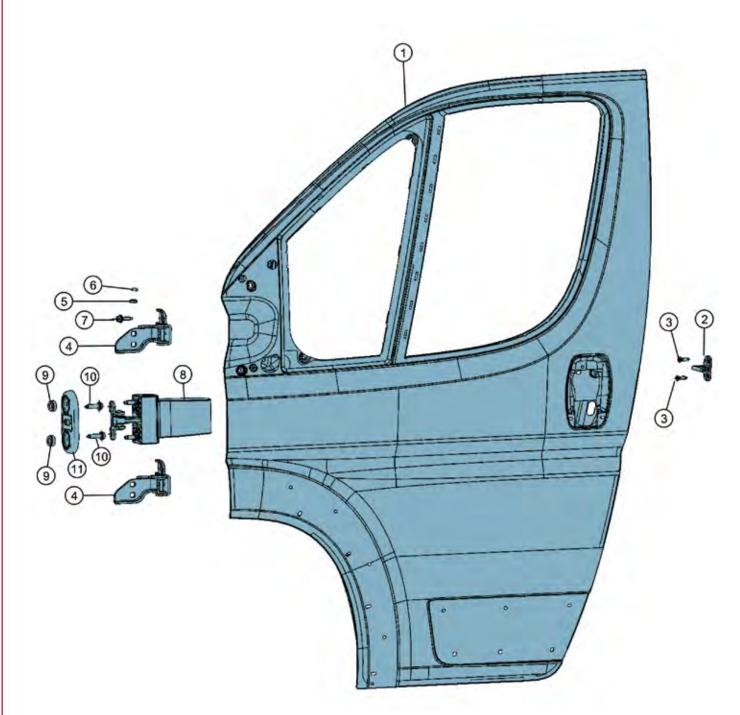
[GNA] = REAR VIEW DAY/NIGHT MIRROR





FRONT DOOR GLASS

ITEM #	PRODUCT DESCRIPTION	PART NUMBER	QTY NEEDED
	GLASS, FRONT DOOR		
1	RIGHT	68166158AA	1
	LEFT	68166159AA	1
	GLASS, QUARTER WINDOW, FRONT FIXED		
2	RIGHT	68166160AA	1
	LEFT	68166161AA	1
3	PANEL, FILLER (NOT SHOWN IN DIAGRAM)	68169373AA	2
4	BUSHING (NOT SHOWN IN DIAGRAM)	68094625AA	4

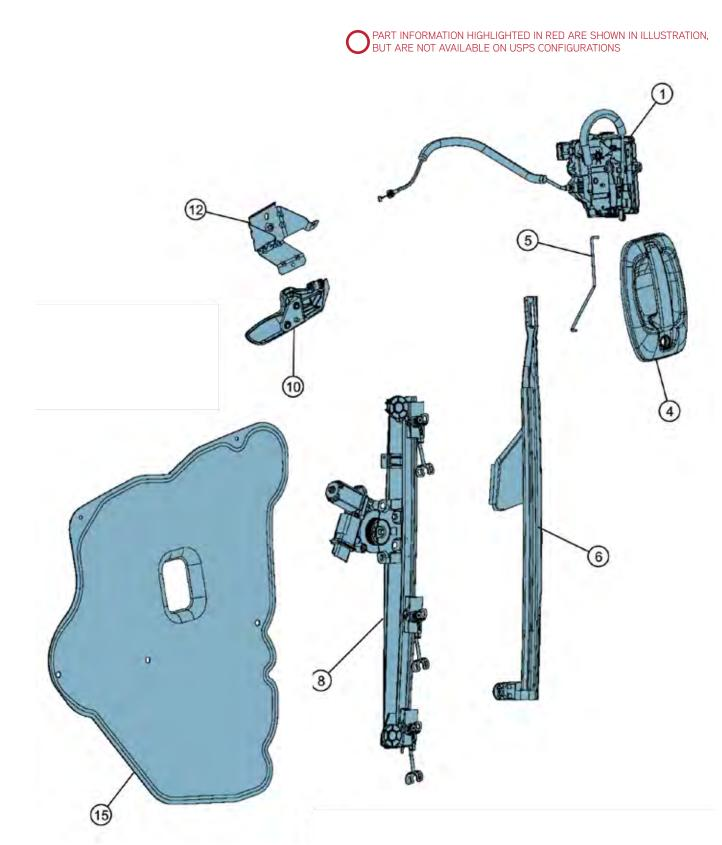


FRONT DOOR SHELL AND HINGES

ITEM #	PRODUCT DESCRIPTION	PART NUMBER	QTY NEEDED
	DOOR, FRONT		
1	RIGHT	68465073AC	1
	LEFT	68465081AC	1
2	STRIKER, DOOR LATCH	68232446AC	1
3	SCREW, TORX, M8X1.25X23, STRIKER TO BODY	68201888AA	2
	HINGE, FRONT DOOR		
4	RIGHT	68135088AB	2
	LEFT	68135089AB	2
5	BUSHING, HINGE	68445193AA	2
6	NUT, PUSH	68445606AA	2
7	SCREW, HINGE TO BODY & DOOR	68134471AA	4
8	CHECK, FRONT DOOR	68169379AE	2
9	NUT, HEX	06107173AA	3
10	SCREW, PAN HEAD LOCKING, DOOR CHECK STRAP TO BODY	68490136AA	2
11	SEAL, DOOR CHECK	68134403AA	2
12	TAPE, ANTI-SQUEAK (NOT SHOWN IN DIAGRAM)	68185697AA	3



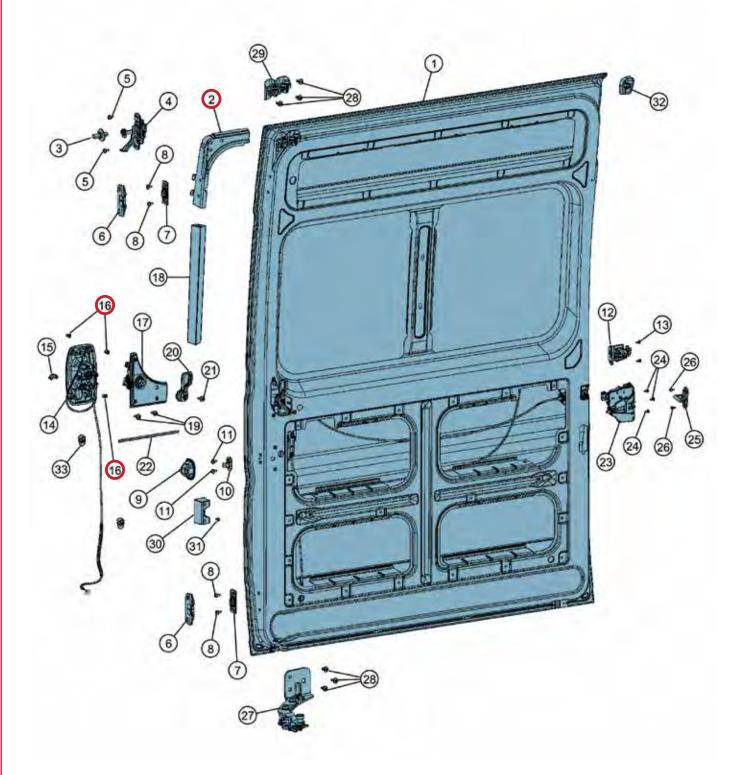
WHEN SERVICING THE CHECK STRAP OR HINGE AN UPDATED PIN BUSHING - 68445193 AS AND PUSH NUT - 68445606 AS NEED TO BE INSTALLED.



FRONT DOOR AND HARDWARE

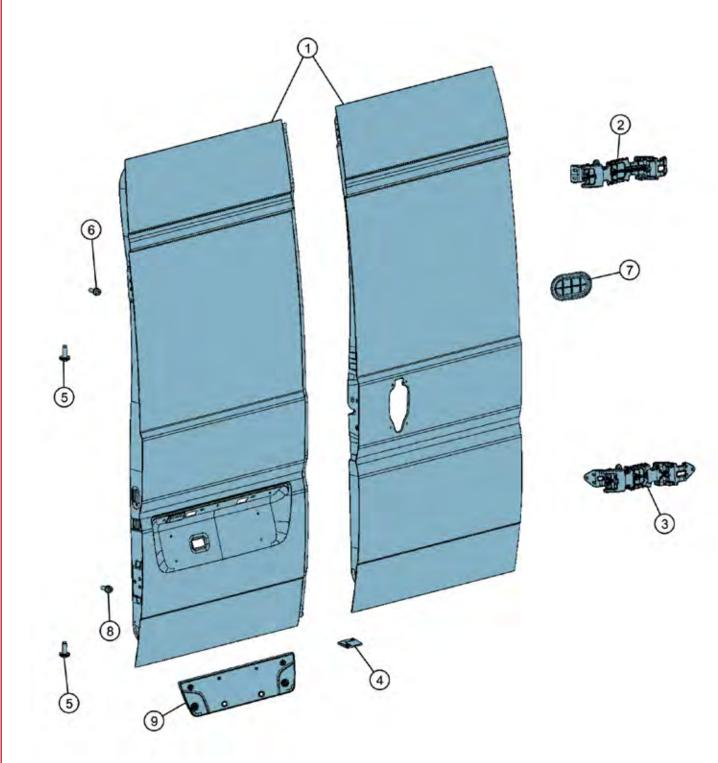
ITEM #	PRODUCT DESCRIPTION	PART NUMBER	QTY NEEDED
	LATCH, FRONT DOOR		
1	LEFT	68232439AC	1
	RIGHT	68232440AC	1
2	NUT, HEX FLANGE, OUTSIDE HANDLE TO DOOR (NOT SHOWN IN DIAGRAM)	06106158AA	2
3	BOLT AND WASHER, HEX HEAD, LATCH TO DOOR ATTACHING (NOT SHOWN IN DIAGRAM)	06510957AA	3
	HANDLE, EXTERIOR DOOR		
4	RIGHT	5RJ91JXWAB	1
	LEFT	5RK15JXWAD	1
5	LINK, LATCH ACTUATING	68134162AA	1
	CHANNEL, FRONT DOOR GLASS LOWER		
6	RIGHT	68169376AA	1
	LEFT	68169388AA	1
7	BOLT AND WASHER, HEX HEAD, CHANNEL TO DOOR (NOT SHOWN IN DIAGRAM)	06510957AA	1
	REGULATOR, FRONT DOOR WINDOW		
8	RIGHT	68401985AB	1
	LEFT	68401986AB	1
9	NUT, HEX FLANGE, REGULATOR TO DOOR (NOT SHOWN IN DIAGRAM)	06106158AA	2
	HANDLE, DOOR INTERIOR		
10	RIGHT	1ZA10JXWAE	1
	LEFT	1ZA11JXWAE	1
11	SCREW, M6X1X25, REMOTE TO DOOR ATTACHING (NOT SHOWN IN DIAGRAM)	68134817AA	4
12	BRACKET, DOOR INSIDE		
13	SCREW AND WASHER, HEX FLANGE HEAD, REMOTE BRACKET ATTACHING (NOT SHOWN IN DIAGRAM)	06510274AA	6
14	NUT/RIVET (NOT SHOWN IN DIAGRAM)	06106217AA	1
	WATERSHIELD, FRONT DOOR		
15	RIGHT	68154620AC	1
	LEFT	68154621AC	1
16	BRACKET, DOOR INSIDE, DOOR PANEL INNER (NOT SHOWN IN DIAGRAM)	68172363AA	1
18	PLUG (NOT SHOWN IN DIAGRAM)	68133283AA	1

O PART INFORMATION HIGHLIGHTED IN RED ARE SHOWN IN ILLUSTRATION, BUT ARE NOT AVAILABLE ON USPS CONFIGURATIONS



SLIDING DOOR SHELL AND HINGES

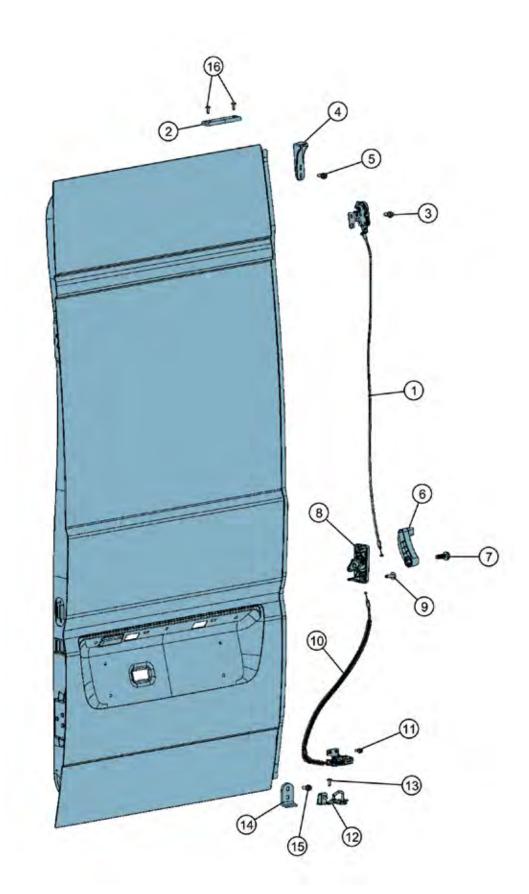
ITEM #	PRODUCT DESCRIPTION	PART NUMBER	QTY NEEDED
1	DOOR, SLIDING, RIGHT	68249805AB	1
2	REINFORCEMENT		
3	STUD, DOUBLE ENDED, M8X1.25X36.5	06512173AA	1
4	LATCH, SLIDING DOOR, RIGHT	68229629AA	1
5	SCREW, M6X1X18	06511271AA	2
6	STABILIZER, SLIDING DOOR	68195822AA	2
7	PIN, LOCATOR	68195823AB	2
8	SCREW, M6X1X18	06511273AA	4
9	STABILIZER, SLIDING DOOR	68214654AA	1
10	CATCH, SLIDING DOOR, SECONDARY, HOOK, SLIDING DOOR	68169423AB	1
11	SCREW	06511122AA	2
12	ROLLER, SLIDING DOOR, RIGHT	68271843AA	1
13	SCREW, M8X1.25X25	06511275AA	2
14	HANDLE, SLIDING DOOR, LEFT AND RIGHT WITH CABLE, [-00]	5RK14JXWAC	1
15	CLIP, DOOR HANDLE	68525946AA	2
16	NUT, HEX FLANGE		
17	BEZEL, REMOTE HANDLE	1ZQ05JXWAA	1
18	SEAL, DOOR, SLIDING DOOR LATCH INSULATOR	68293204AB	1
19	SCREW	06107025AA	2
20	HANDLE, SLIDING DOOR, INSIDE	1ZQ02JXWAA	1
21	SCREW, PILOT POINT	06106952AA	3
22	GASKET	68238544AB	1
23	LATCH, SLIDING DOOR, WITH CABLES, RIGHT	68226180AE	1
24	SCREW, M6X1X12	06509994AA	2
25	STRIKER, DOOR LATCH	68232446AC	1
26	SCREW, TORX, M8X1.25X23	68201888AA	2
27	ROLLER, SLIDING DOOR	68271845AA	1
28	SCREW, M8X1.25X25	06511275AA	2
29	ROLLER, SLIDING DOOR, RIGHT	68226100AA	1
30	BUMPER, SLIDING DOOR	68226091AA	1
31	SCREW, M8X1.25X20	06511274AA	3
32	BUMPER, SLIDING DOOR, RIGHT & LEFT	68169425AC	1
33	CLIP, LATCH, CABLE GUIDE, EXTERIOR HANDLE	06106950AA	3



REAR CARGO DOOR SHELL AND HINGES

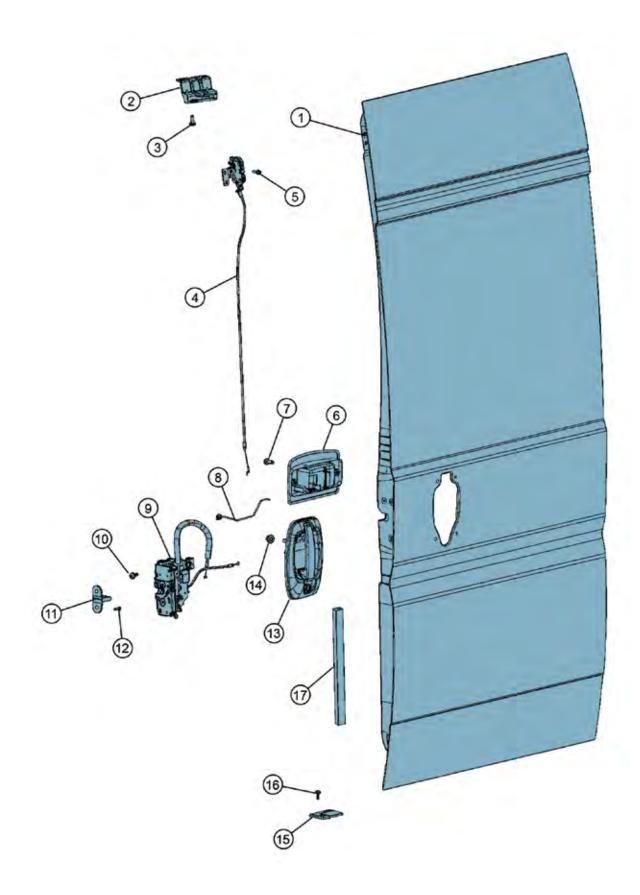
ITEM #	PRODUCT DESCRIPTION	PART NUMBER	QTY NEEDED
	DOOR, REAR CARGO		
1	RIGHT, [GLA]	68135029AF	1
	LEFT, [GLA]	68172509AE	1
2	HINGE, REAR DOOR, UPPER	68195668AC	2
3	HINGE, REAR DOOR LOWER	68195669AC	1
4	PLATE, ON BODY	68095765AA	2
5	SCREW, TORX, M8X1.25X30, UPPER AND LOWER HINGE TO DOOR	68095855AA	4
6	SCREW, HEX FLANGE HEAD, M8X1.25X30, HINGE TO BODY	06106258AA	4
7	PLUG	1ZP89JXWAA	2
8	BOLT, HEX FLANGE HEAD, M8X1.25X14.00, HINGE TO BODY LOWER	06106317AA	3
9	BRACKET KIT, LICENSE PLATE	68223757AB	1
10	CAP, SCREW COVER (NOT SHOWN IN DIAGRAM)	68223755AA	4
11	BUMPER, LICENSE PLATE (NOT SHOWN IN DIAGRAM)	68073904AA	2
12	SCREW, ROUND WASHER HEAD TAPPING (NOT SHOWN IN DIAGRAM)	06107169AA	4
13	RETAINER (NOT SHOWN IN DIAGRAM)	06510552AA	4

[GLA] = REAR HINGED DOORS W/NO GLASS



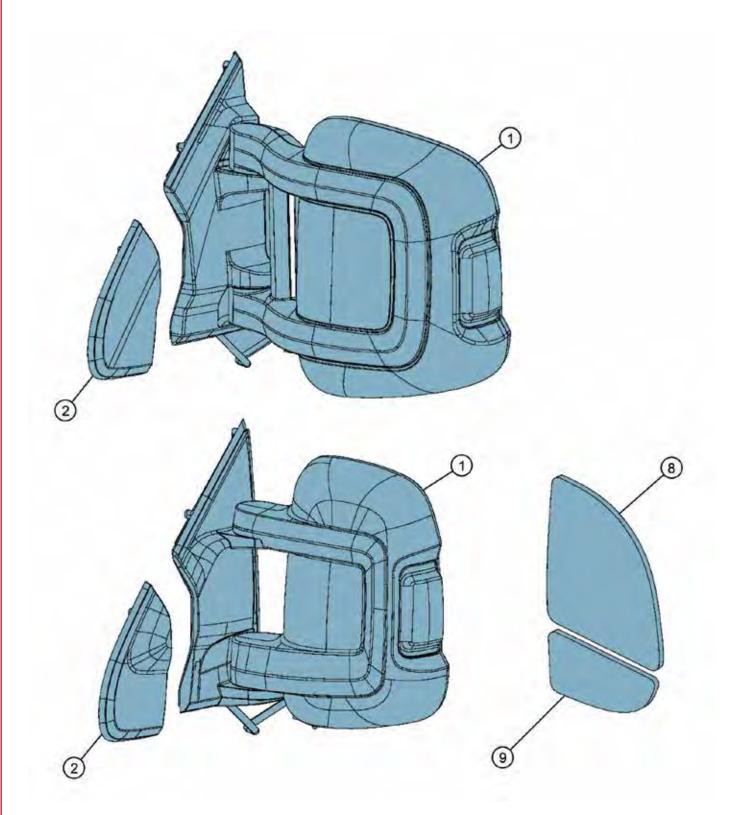
REAR LEFT CARGO DOOR AND HARDWARE

ITEM #	PRODUCT DESCRIPTION	PART NUMBER	QTY NEEDED
1	LATCH, CARGO DOOR	68226087AB	1
2	PLATE, DOOR STABILIZER	68134292AA	1
3	SCREW, TORX HEAD, M6X1X18	06510589AA	8
4	STABILIZER, DOOR	68385054AA	2
5	SCREW	06510661AA	8
6	HANDLE, INSIDE RELEASE	1ZP90JXWAB	1
7	SCREW	06511203AA	2
8	LOCK, DOOR	68095820AA	1
9	SCREW, M6X1X12	06511295AA	3
10	LATCH, CARGO DOOR, LEFT	68226089AC	1
11	SCREW, M6X1X12	06511295AA	3
12	STRIKER, DOOR LATCH	68169415AC	1
13	SCREW, TORX HEAD, M6X1X18	06510589AA	8
14	STABILIZER, DOOR	68385055AA	1
15	SCREW	06106680AA	2
16	SCREW	06510661AA	8
17	STRIKER, DOOR LATCH, UPPER (NOT SHOWN IN DIAGRAM)	68375886AA	1
18	WASHER, FLAT, M8 (NOT SHOWN IN DIAGRAM)	06106948AA	1



REAR RIGHT CARGO DOOR AND HARDWARE

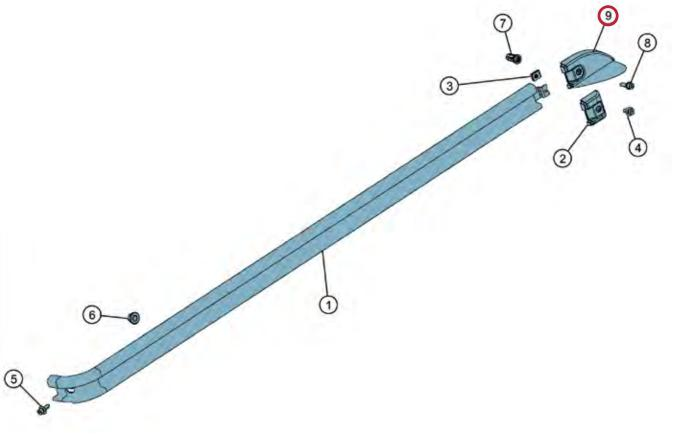
ITEM #	PRODUCT DESCRIPTION	PART NUMBER	QTY NEEDED
1	STABILIZER, DOOR, UPPER STABILIZER BUMPER	68385054AA	2
2	STRIKER, DOOR LATCH	68169398AB	1
3	SCREW, M6X1X18, STRIKER ATTACHING	06511273AA	4
4	LATCH, CARGO DOOR	68226088AB	1
5	SCREW	06107025AA	2
6	HANDLE, INSIDE REMOTE CONTROL	1ZP86JXWAB	1
7	SCREW, TORX HEAD, M6X1X12	06511276AA	3
8	ROD, INSIDE LOCK TO LATCH	68134553AA	1
9	LATCH, CARGO DOOR	68226175AD	1
10	SCREW, M6X1X12	06511295AA	3
11	STRIKER, DOOR LATCH	68232446AC	1
12	SCREW, TORX, M8X1.25X23	68201888AA	2
13	HANDLE, EXTERIOR DOOR	5RJ95JXWAD	1
14	NUT, HEX FLANGE	68095097AA	4
15	PLATE	68095765AA	2
16	SCREW, TORX HEAD, M6X1X18	06510589AA	8
	FOAM, INSULATOR		
17	FOAM, INSULATOR	68109711AA	1
	FOAM, INSULATOR	68109712AA	1
18	WASHER (NOT SHOWN IN DIAGRAM)	68223494AA	1



SIDE DOOR MIRROR ASSEMBLY

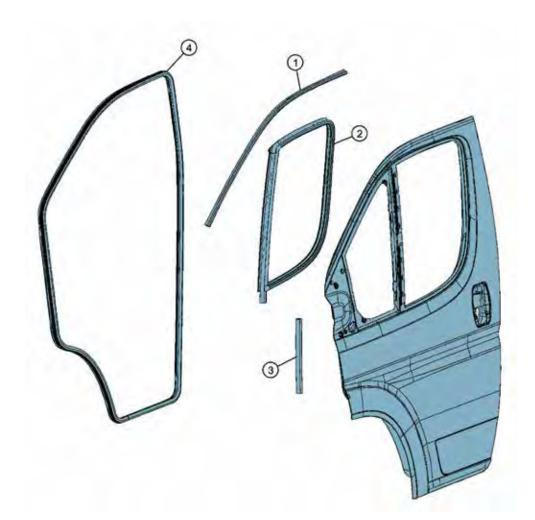
ITEM #	PRODUCT DESCRIPTION	PART NUMBER	QTY NEEDED
	MIRROR, OUTSIDE REARVIEW, INCLUDES MIRROR GLASS		
1	RIGHT [GTR]	5VF00JXWAI	1
	LEFT [GTR]	5VF01JXWAI	1
	BEZEL, MIRROR		
2	RIGHT	1ZP63JXWAA	1
	LEFT	1ZP68JXWAA	1
3	SCREW, PAN HEAD LOCKING, MIRROR ATTACHING (NOT SHOWN IN DIAGRAM)	06512018AA	4
4	SCREW, LARGE ROUND WASHER HEAD (NOT SHOWN IN DIAGRAM)	06107013AA	8
5	BUSHING (NOT SHOWN IN DIAGRAM)	68094674AA	1
6	STUD (NOT SHOWN IN DIAGRAM)	68315273AA	5
7	LAMP, SIDE MARKER (NOT SHOWN IN DIAGRAM)	68374916AA	1
	GLASS, MIRROR REPLACEMENT, UPPER		
8	RIGHT [GTR]	68465079AA	1
	LEFT [GTR]	68465087AA	1
	GLASS, MIRROR REPLACEMENT, LOWER		
9	RIGHT [GTR]	68095310AA	1
	LEFT [GTR]	68095311AA	1
10	SCREW, [GTR] (NOT SHOWN IN DIAGRAM)	68154062AA	4

PART INFORMATION HIGHLIGHTED IN RED ARE SHOWN IN ILLUSTRATION, BUT ARE NOT AVAILABLE ON USPS CONFIGURATIONS



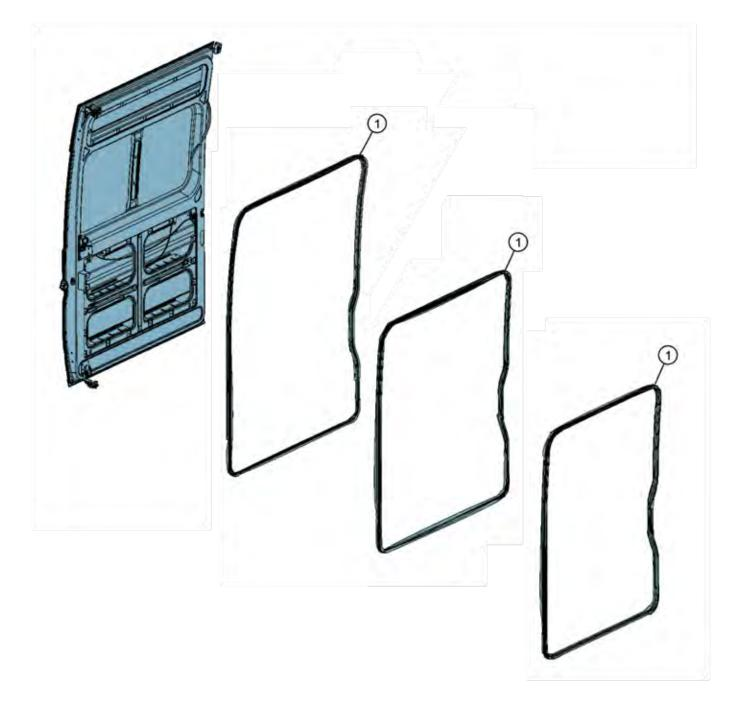
SLIDING DOOR AND HARDWARE COMPONENTS

ITEM #	PRODUCT DESCRIPTION	PART NUMBER	QTY NEEDED
1	TRACK, SLIDING DOOR, CENTER	68229648AB	1
2	COVER	5SD68JXWAA	1
3	CLIP, ATTACHING		
4	RIVET	06510658AA	1
5	SCREW, M6X1X18	06511272AA	1
6	NUT, HEX		
7	RIVNUT, INSTALLATION	06106206AA	1
8	SCREW, M6X1X18	06511272AA	1
9	COVER, RIGHT	1ZQ00JXWAA	1
10	SEAL, DOOR, ROUND WASHERS BEHIND GUIDE (NOT SHOWN IN DIAGRAM)	68169430AA	6



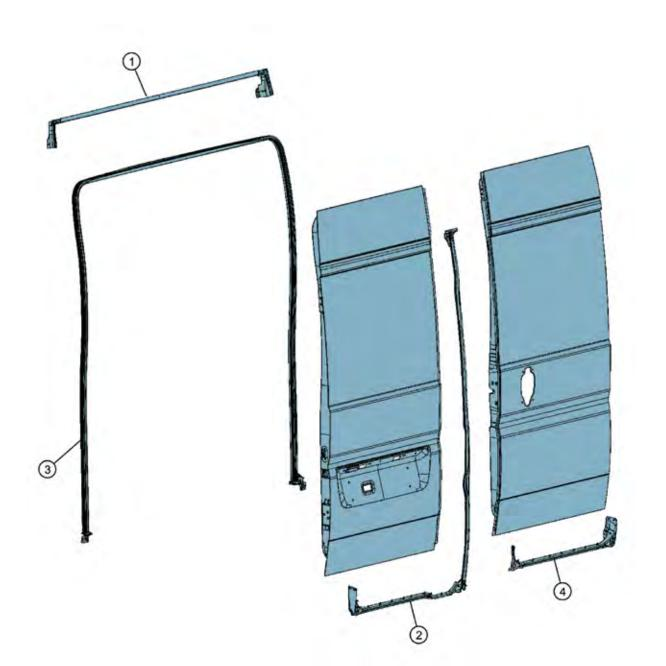
FRONT DOOR WEATHERSTRIPS

ITEM #	PRODUCT DESCRIPTION	PART NUMBER	QTY NEEDED
1	WEATHERSTRIP, FRONT DOOR BODY MOUNTED	68241488AA	1
	WEATHERSTRIP, FRONT DOOR GLASS RUN		
2	RIGHT	68134039AA	1
	LEFT	68134040AA	1
3	WEATHERSTRIP, FRONT DOOR GLASS RUN, LOWER	68134397AA	2
	WEATHERSTRIP, FRONT DOOR OPENING		
4	RIGHT	68233254AA	1
	LEFT	68465082AA	1
	MOLDING, ROOF, DITCH		
5	RIGHT (NOT SHOWN IN DIAGRAM)	68109576AA	1
	LEFT (NOT SHOWN IN DIAGRAM)	68109587AA	1



SLIDING DOOR WEATHERSTRIPS

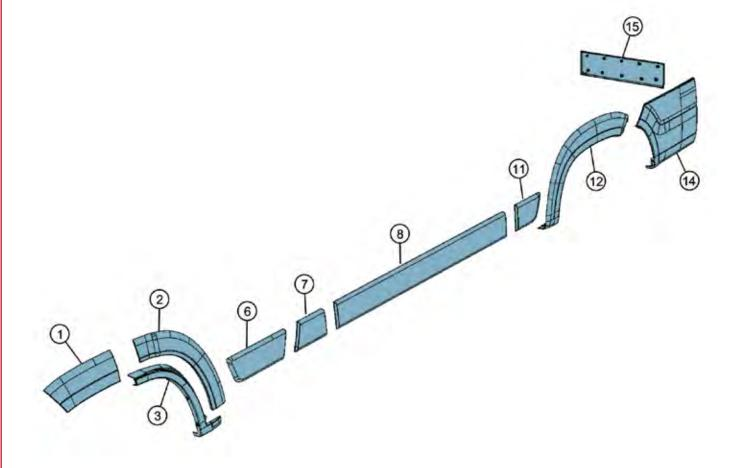
ITEM #	PRODUCT DESCRIPTION	PART NUMBER	QTY NEEDED
1	WEATHERSTRIP, SLIDING DOOR	68226113AB	1
2	SEAL. DOOR, SLIDING DOOR LATCH INSULATOR (NOT SHOWN IN DIAGRAM)	68293206AB	1



REAR DOOR WEATHERSTRIPS

ITEM #	PRODUCT DESCRIPTION	PART NUMBER	QTY NEEDED
1	WEATHERSTRIP, CARGO DOOR, UPPER	68472321AA	1
2	WEATHERSTRIP, CARGO DOOR, MOUNTED	68229641AD	1
3	WEATHERSTRIP, CARGO DOOR	68229637AD	1
4	WEATHERSTRIP, CARGO DOOR, LOWER	68229640AC	1
5	PLUG	68095715AA	2

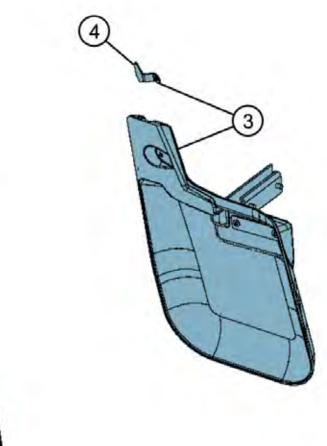
EXTERIOR MOLDINGS

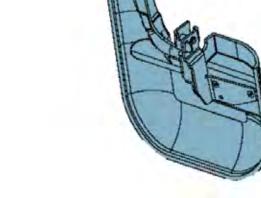


SIDE BODY MOLDING ASSEMBLY

ITEM #	PRODUCT DESCRIPTION	PART NUMBER	QTY NEEDED
	MOLDING, WHEEL OPENING FLARE, FRONT		
1	RIGHT	5NP38JXWAB	1
	LEFT	5NP39JXWAB	1
	MOLDING, DOOR OUTSIDE		
2	LEFT	5LP21JXWAC	1
	RIGHT	5LP22JXWAC	1
	SCUFF PLATE, DOOR, FRONT		
3	RIGHT	1ZT53JXWAB	1
	LEFT	1ZT54JXWAB	1
4	SCREW AND WASHER, HEX HEAD TAPPING, M4.8X1.6X19.0, MOLDING & FLARE ATTACHING (NOT SHOWN IN DIAGRAM)	06104599AA	4
5	NUT, SNAP IN, MOLDING & FLARE ATTACHING (NOT SHOWN IN DIAGRAM)	06510625AA	2
	MOLDING, DOOR OUTSIDE		
6	LEFT	1ZT55JXWAB	1
	RIGHT	1ZT58JXWAB	1
	PLATE, SCUFF		
7	RIGHT	1ZT47JXWAB	1
	LEFT	1ZT50JXWAB	1
	MOLDING, BODY SIDE		
8	LEFT	1ZT43JXWAB	1
	RIGHT	1ZT46JXWAB	1
9	SCREW, LARGE ROUND WASHER HEAD, BODY SIDE MOLDING ATTACHING (NOT SHOWN IN DIAGRAM)	06107024AA	1
10	NUT, SNAP IN, BODY SIDE MOLDING ATTACHING (NOT SHOWN IN DIAGRAM)	68094455AA	3
	MOLDING, DOOR OUTSIDE		
11	RIGHT	1ZT28JXWAB	1
	LEFT	1ZT32JXWAB	1
	MOLDING, QUARTER WHEEL OPENING		
12	LEFT	5LP19JXWAB	1
	RIGHT	5LP20JXWAB	1
13	NUT, QUARTER WHEEL MOLDING ATTACHING (NOT SHOWN IN DIAGRAM)	68095711AA	1
	MOLDING, SIDE SILL		
14	RIGHT	1ZT37JXWAB	1
	LEFT	1ZT40JXWAB	1
	PLATE, SCUFF, REAR DOOR		
15	RIGHT	1ZT56JXWAB	1
	LEFT	1ZT57JXWAB	1
16	CLIP, TRIM, MOLDING ATTACHING, SQUARE HEAD (NOT SHOWN IN DIAGRAM)	68093998AA	50
17	RETAINER, TRIM PANEL, BODY TO REAR WHEEL FLARE (NOT SHOWN IN DIAGRAM)	06106747AA	5

EXTERIOR MOLDINGS

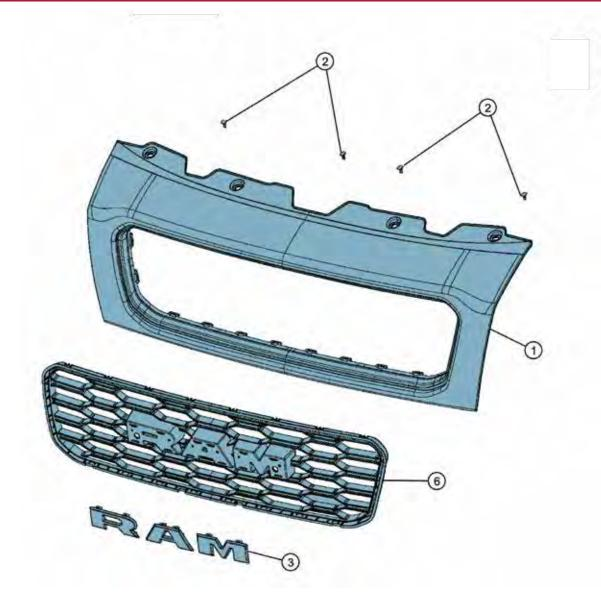






ITEM #	PRODUCT DESCRIPTION	PART NUMBER	QTY NEEDED
	SPAT, FRONT FENDER		
1	LEFT (INCLUDES BRACKET)	1ZP03JXWAA	1
	RIGHT (INCLUDES BRACKET)	1ZP06JXWAA	1
	BRACKET, WHEEL HOUSE		
2	RIGHT	68134782AA	1
	LEFT	68134783AA	1
	SPAT, REAR WHEEL OPENING		
3	LEFT (INCLUDES BRACKET, MUD FLAP)	1ZP09JXWAA	1
	RIGHT (INCLUDES BRACKET, MUD FLAP)	1ZP12JXWAA	1
4	BRACKET, TRIM	68134781AA	2
5	WASHER, FLAT M6XM12	68094394AA	2

EXTERIOR MOLDINGS



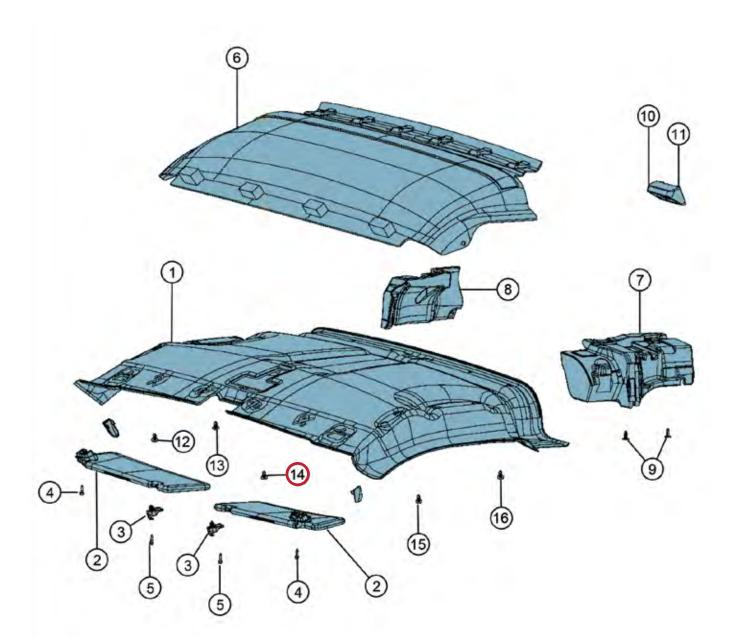
GRILLE ASSEMBLY

ITEM #	PRODUCT DESCRIPTION	PART NUMBER	QTY NEEDED
1	SURROUND, Grille, Chrome [MFD]	6RD02TZZAA	1
2	SCREW	68163460AA	4
3	MEDALLION, RADIATOR GRILLE [MFD]	68395015AA	1
6	SURROUND, Grille, Chrome [MFD]	68396715AA	1
7	NUT, Spring Push On, M3.2, Grille To Fascia, [MFD] (NOT SHOWN IN DIAGRAM)	06510521AA	6

[MFD] = SILVER GRILLE



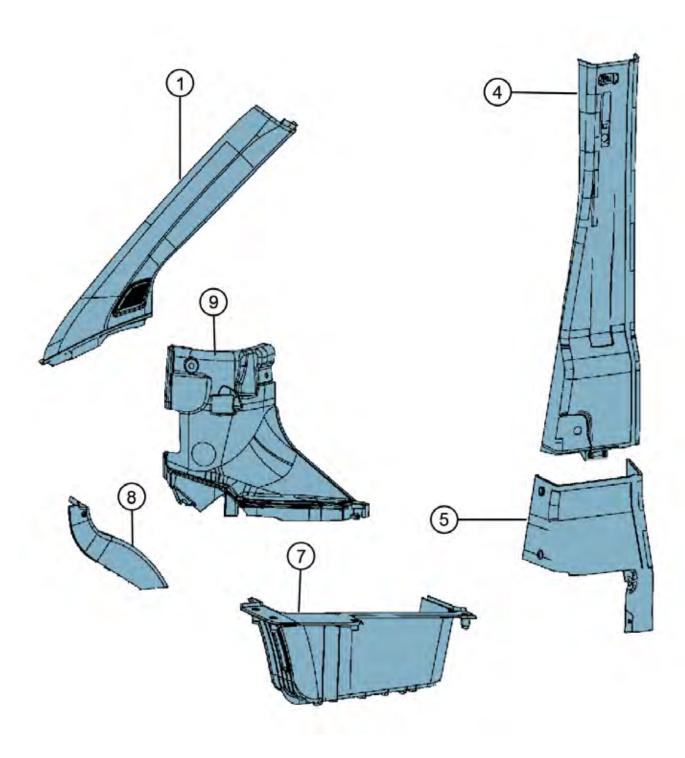
PART INFORMATION HIGHLIGHTED IN RED ARE SHOWN IN ILLUSTRATION, BUT ARE NOT AVAILABLE ON USPS CONFIGURATIONS



HEADLINERS AND VISORS

ITEM #	PRODUCT DESCRIPTION	PART NUMBER	QTY NEEDED
1	HEADLINER [CTP]	1XD72LWRAI	1
	VISOR		
2	RIGHT	1YA60LD7AH	1
	LEFT	1YA61LD7AH	1
3	SUPPORT, VISOR	5RM30LA6AA	2
4	SCREW, M6X1X25, VISOR TO ROOF	06106104AA	2
5	SCREW, M6X1X25, VISOR CENTER SUPPORT	06106104AA	2
6	TRIM COVER, HEADLINER	5QY70LWRAC	1
	BRACKET, ROOF, ABSORBER LEFT		
7	BOW 2 [CTP]	68185150AA	1
	BOW 3 [CTP]	68185156AA	1
8	BRACKET, ROOF, ABSORBER RIGHT, [CTP]	68185159AA	1
9	PUSH PIN, ABSORBER ATTACH	06107027AA	3
10	BEZEL, DOME LAMP	1ZR48LA6AA	1
11	HOUSING, LAMP, DOME LAMP	5YU66LA6AA	1
12	PUSH PIN, HEADLINER ATTACH	1ZR35LA6AA	6
13	PUSH PIN	1ZR35LA6AA	6
14	FASTENER, M4.8X1.6X16.0		
15	SCREW AND WASHER, HEX HEAD, ROOF SHELF TO BODY	06510571AA	4
16	SCREW, HEADLINER, REAR BRACKET	06106680AA	2
17	HANDLE, GRAB, LEFT OR RIGHT (NOT SHOWN IN DIAGRAM)	1ZR39LA6AA	1
18	BRACKET, HEADLINER (NOT SHOWN IN DIAGRAM)	68169507AA	1

[CTP] = NO CARGO PARTITION

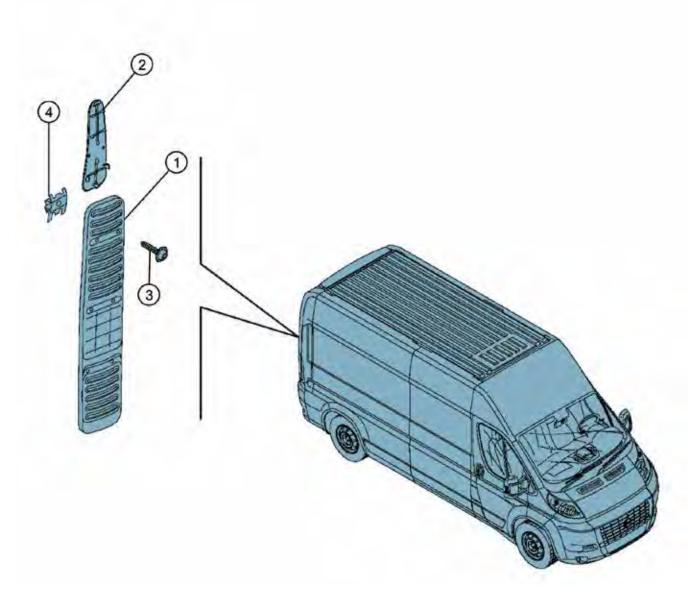


INTERIOR MOLDING AND PILLARS

ITEM #	PRODUCT DESCRIPTION	PART NUMBER	QTY NEEDED
	MOLDING, A PILLAR		
1	RIGHT	6DA64LA6AD	1
	LEFT	6DA65LA6AD	1
2	BRACKET, A-PILLAR, FOR GRAB HANDLE (NOT SHOWN IN DIAGRAM)	68343508AB	4
3	PLUG, SEAT BELT OPENING, SEAT BELT DELETE COVER PASSENGER SIDE ONLY [CD9] (NOT SHOWN IN DIAGRAM)	1ZS18LA6AA	1
4	MOLDING, B PILLAR, UPPER		
	RIGHT [CTP]	1YA74LA6AD	1
	LEFT [CTP]	1YA75LA6AD	1
5	MOLDING, B PILLAR, LOWER		
	RIGHT [CTP]	5LL64JXWAB	1
	LEFT [CTP]	5LL89JXWAB	1
6	CAP, SCREW COVER, UPPER B PILLAR SCREW COVER (NOT SHOWN IN DIAGRAM)	5MJ86LA6AA	2
	MOLDING, SILL		
7	RIGHT	1ZQ97JXWAB	1
	LEFT	1ZQ98JXWAB	1
	MOLDING, SIDE SILL		
8	LEFT	1ZQ95JXWAA	1
	RIGHT	1ZQ96JXWAA	1
9	COVER	1ZQ90LAHAB	1
10	PANEL, ACCESS, PASSENGER FLOOR ELECTRONIC UNIT COVER (NOT SHOWN IN DIAGRAM)	1ZQ87LAHAB	1
11	RETAINER, PUSH ON, ROUND, PUSH ON, 5X30. SECURES ITEM 6 ACCESS PANEL (NOT SHOWN IN DIAGRAM)	68073375AA	3
12	COVER, BATTERY (NOT SHOWN IN DIAGRAM)	6JV49LAHAB	1
13	PLUG (NOT SHOWN IN DIAGRAM)	1ZQ99JXWAA	1
14	PLUG, SEAT BELT OPENING, COVERS ADJUSTABLE RETRACTOR TRACK [CTP] (NOT SHOWN IN DIAGRAM)	1ZR80LA6AA	2
15	PLUG, SEAT BELT OPENING, COVERS BOLT HOLE [CTP] (NOT SHOWN IN DIAGRAM)	1ZR71LA6AA	2
16	MOLDING, C PILLAR		
17	HANDLE, GRAB, A PILLAR GRAB HANDLE (NOT SHOWN IN DIAGRAM)	1ZS17LA6AA	1
18	CAP, SCREW COVER, B-PILLAR UPR TO BODY (NOT SHOWN IN DIAGRAM)		
19	SUPPORT, REAR SHELF PANEL, FOAM BLOCK (NOT SHOWN IN DIAGRAM)	68249629AA	1
20	PUSH PIN, A PILLAR CABIN HARNESS (NOT SHOWN IN DIAGRAM)	68195751AA	2
21	NUT, SNAP IN [CTP] (NOT SHOWN IN DIAGRAM)	68163294AA	1

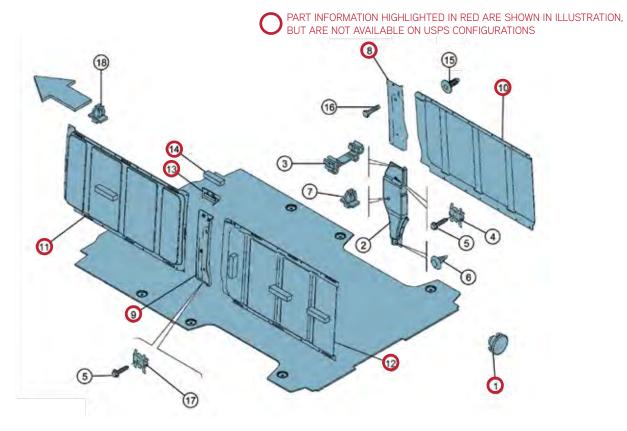
[CTP] = NO CARGO PARTITION

INTERIOR TRIM



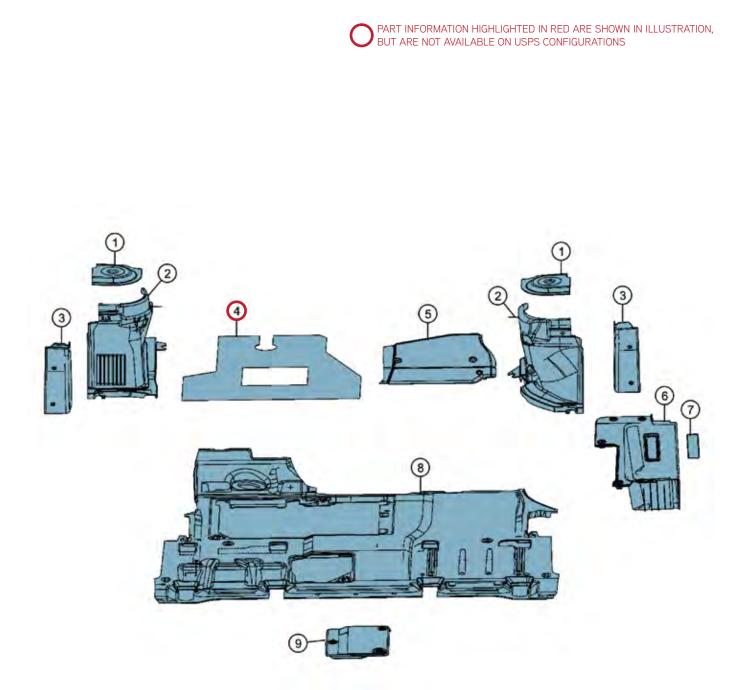
D PILLAR TRIM

ITEM #	PRODUCT DESCRIPTION	PART NUMBER	QTY NEEDED
1	PANEL, QUARTER TRIM, LEFT	1ZR78JXWAA	1
2	COVER, CARGO COMPARTMENT	1ZR79JXWAA	4
	LEFT	68395015AA	1
	RIGHT	1ZR83JXWAA	1
3	SCREW, TRIM	06106929AA	7
4	NUT, SNAP IN	06509809AA	1



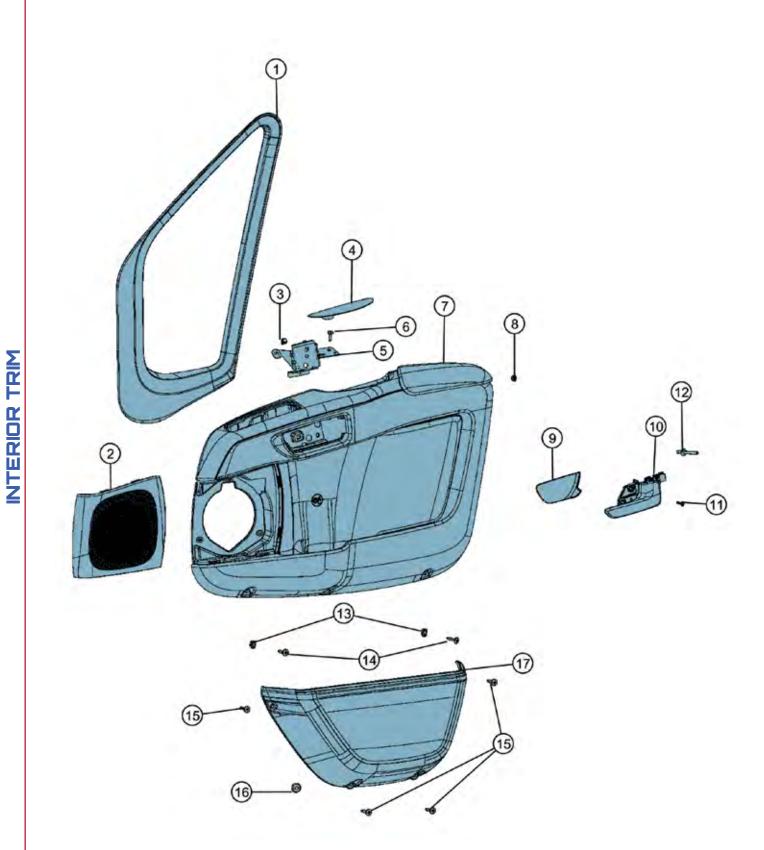
SLIDING DOOR AND HARDWARE

ITEM #	PRODUCT DESCRIPTION	PART NUMBER	QTY NEEDED
1	PLUG, BODY		
	MOLDING, C PILLAR		
2	RIGHT	5MH22LAHAA	1
	LEFT	5MH23LAHAA	1
3	CLIP		
4	NUT, SNAP IN		
5	SCREW, PAN HEAD	68094522AA	7
6	BUSHING	68095702AA	7
7	FASTENER	68095226AA	4
8	MOLDING, C PILLAR, RIGHT		
9	MOLDING, C PILLAR, LEFT		
10	PANEL, CARGO COMPARTMENT, RIGHT REAR		
11	PANEL, CARGO COMPARTMENT, LEFT FRONT		
12	PANEL, CARGO COMPARTMENT, LEFT REAR		
13	PANEL, CARGO COMPARTMENT		
14	ABSORBER		
15	BUTTON, TRIM		
16	BUSHING	68095702AA	7
18	FASTENER	68095226AA	4



CARPET ASSEMBLY

ITEM #	PRODUCT DESCRIPTION	PART NUMBER	QTY NEEDED
1	PANEL, SIDE TRIM		
	RIGHT	68134653AA	1
	LEFT	68134654AA	1
	COVER		
2	RIGHT	1ZQ88LAHAC	1
	LEFT	1ZQ90LAHAB	1
	MOLDING, SIDE SILL		
3	LEFT	1ZQ95JXWAA	1
	RIGHT	1ZQ96JXWAA	1
4	CARPET, FRONT FLOOR (REFERENCE ONLY)		
5	PANEL, ACCESS	1ZQ87LAHAB	1
	MOLDING, SILL		
6	MOLDING, SILL, RIGHT	1ZQ97JXWAB	1
	MOLDING, SILL, LEFT	1ZQ98JXWAB	1
7	PLUG	1ZQ99JXWAA	1
8	CARPET, FRONT FLOOR	7HJ82LDUAA	1
9	COVER	5MU56LAHAA	1
10	BUSHING, LOCKING TAB FOR BATTERY COVER UPPER (NOT SHOWN IN DIAGRAM)	68133122AA	1
11	BUSHING, LOCKING TAB FOR BATTERY COVER LOWER (NOT SHOWN IN DIAGRAM)	68133120AA	1

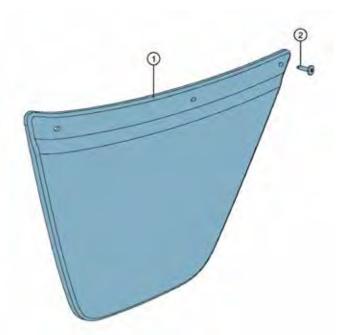


UPPER FRONT DOOR TRIM PANELS

ITEM #	PRODUCT DESCRIPTION	PART NUMBER	QTY NEEDED
	MOLDING, DAY LIGHT OPENING, FRONT DOOR		
1	RIGHT	1YA68LA6AA	1
	LEFT	1YA69LA6AA	1
	BEZEL, SPEAKER		
2	RIGHT [RA9] AND/OR [RCD]	1YA62JXWAB	1
	LEFT [RA9] AND/OR [RCD]	1YA63JXWAB	1
3	RIVET	68202065AA	2
	PLUG, COVER, PULL CUP		
4	RIGHT	5RB58JXWAB	1
	LEFT	5RB59JXWAB	1
	BRACKET, DOOR INSIDE		
5	RIGHT	68172359AB	1
	LEFT	68172361AB	1
6	SCREW, M6X1X25	68134817AA	2
	PANEL ASSEMBLY, FRONT DOOR TRIM		
7	RIGHT	7JR70JXWAA	1
	LEFT	7JR71JXWAA	1
8	COVER, SCREW. REAR SIDE OF DOOR PANEL	5LX50JXWAA	1
	BEZEL, REMOTE HANDLE		
9	RIGHT	1ZA36JXWAA	1
	LEFT	1ZA37JXWAA	1
	HANDLE, DOOR INTERIOR		
10	RIGHT	1ZA10JXWAE	1
	LEFT	1ZA11JXWAE	1
11	SCREW, M4X2.50X25, DOOR TRIM PANEL TO BRACKET	06106303AA	1
12	RIVET	68202065AA	2
13	INSERT	68073412AA	1
14	SCREW, M6X1X25, DOOR TRIM PANEL TO BODY	68134817AA	4
15	SCREW, M6X1X25, MAP POCKET TO DOOR	68134817AA	4
16	PLUG, ACCESS HOLE, DOOR FRAME [-00]	5LX52JXWAA	1
	MAP POCKET, DOOR TRIM PANEL		
17	RIGHT	5LE26JXWAA	1
	LEFT	5LE27JXWAA	1
18	BUSHING (NOT SHOWN IN DIAGRAM)	68094454AA	3

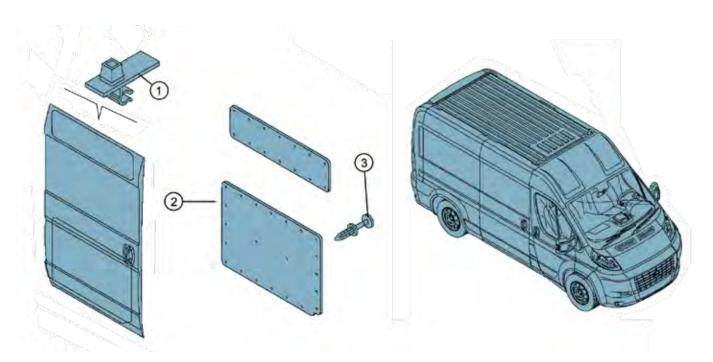
[RA9] = RADIO WIRING PREP

[RCD] = 4 SPEAKERS



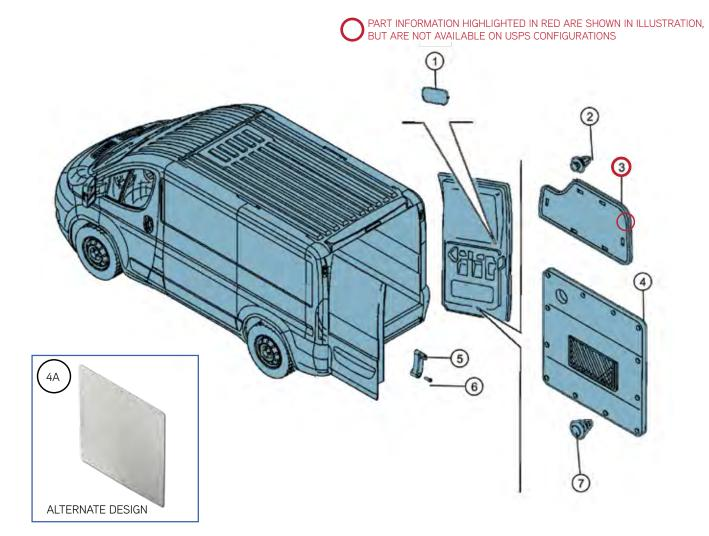
LOWER FRONT DOOR TRIM PANELS

ITEM #	PRODUCT DESCRIPTION	PART NUMBER	QTY NEEDED
	PANEL ASSEMBLY, FRONT DOOR TRIM		
1	RIGHT	1YA58JXWAB	1
	LEFT	1YA59JXWAB	1
2	SCREW, M6X1X25	68134817AA	4



SLIDING DOOR TRIM PANELS

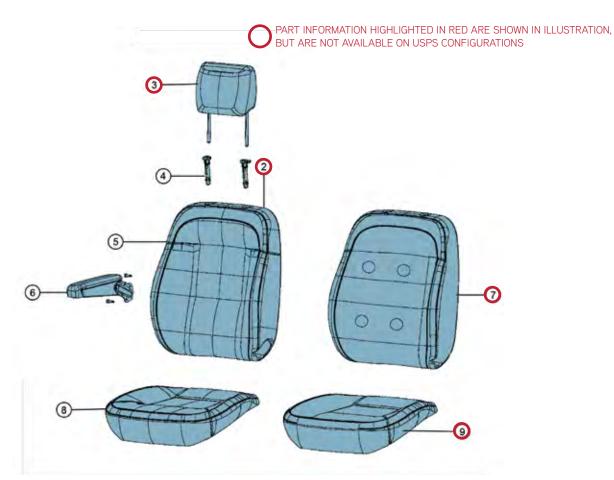
ITEM #	PRODUCT DESCRIPTION	PART NUMBER	QTY NEEDED
1	CLIP, TRIM PANEL		
2	PANEL, SLIDING DOOR TRIM	1ZP98LAHAB	1
3	PUSH PIN	6SC00LA6AA	20



REAR CARGO DOOR TRIM PANELS

ITEM #	PRODUCT DESCRIPTION	PART NUMBER	QTY NEEDED
1	PLUG	1ZP88LAHAA	1
2	PUSH PIN	68094743AA	4
3	PANEL, REAR DOOR TRIM		
	PANEL, REAR DOOR		
4	RIGHT [GLF]	1ZP82LAHAB	1
	LEFT [GLF]	1ZP92LAHAA	1
()	RIGHT (OPTIONAL HEAVY DUTY ALUMINIUM DESIGN)	1558-0006	1
4A	LEFT (OPTIONAL HEAVY DUTY ALUMINIUM DESIGN)	1558-0005	2
5	HANDLE, INSIDE RELEASE	1ZP90JXWAB	1
6	SCREW	06107025AA	2
7	PUSH PIN	6SC00LAHAA	12

[GLF] = 260 DEG OPENING REAR HINGED DOORS



DRIVERS BUCKET SEAT ASSEMBLY

ITEM #	PRODUCT DESCRIPTION	PART NUMBER	QTY NEEDED
1	SEAT SET, COMPLETE, DOES NOT INCLUDE HEADRESTS & SLEEVES (NOT SHOWN IN DIAGRAM)		
2	SEAT COMPLETE, FRONT		
3	HEADREST, FRONT		
4	SLEEVE, HEADREST, CONTAINS LOCKING AND NON-LOCKING SLEEVES [X8Z], [CDN], [CJ1]	5SE77LXBAA	1
5	COVER, FRONT SEAT BACK [X8Z], [CDN], [CJ1]	5SE73LXBAA	1
6	ARMREST, FRONT SEAT [X8Z], [CDN], [CJ1]	5SF69LXBAB	1
7	FOAM, FRONT SEAT BACK		
8	COVER, FRONT SEAT CUSHION [X8Z], [CDN], [CJ1]	5SE75LXBAA	1
9	FOAM, SEAT CUSHION, FRONT		

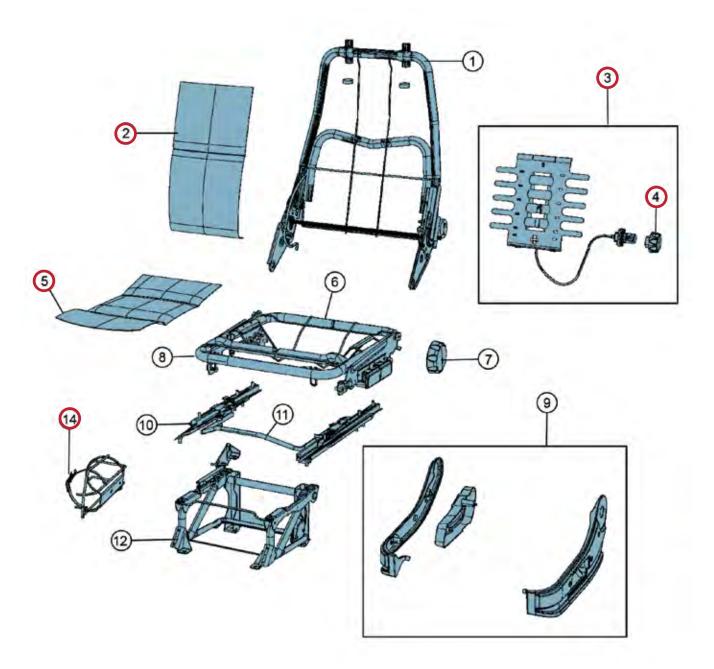
[CDN] = 4 WAY ADJUSTABLE DRIVER SEAT

[CJ1] = SUPPLEMENTAL FRT SEAT SIDE AIR BAGS

[X8Z] = SEAT PARTS MODULE



PART INFORMATION HIGHLIGHTED IN RED ARE SHOWN IN ILLUSTRATION, BUT ARE NOT AVAILABLE ON USPS CONFIGURATIONS



ADJUSTERS, RECLINERS, SHIELDS AND RISERS

ITEM #	PRODUCT DESCRIPTION	PART NUMBER	QTY NEEDED
1	FRAME, FRONT SEAT BACK, [X8Z], [CDN], [CJ1]	68263797AA	1
2	ELEMENT, HEATED SEAT, SEAT BACK (SERVICED WITH SEAT BACK FOAM ONLY)		
3	LUMBAR, SUPPORT, INCLUDES HAND WHEEL		
4	KNOB, LUMBAR		
5	ELEMENT, HEATED SEAT, SEAT CUSHION (SERVICED WITH SEAT CUSHION FOAM ONLY)		
6	PAN, SEAT CUSHION, [X8Z], [CDN], [CJ1]	68240182AA	1
7	KNOB, SEAT RECLINER [X8Z], [CDN], [CJ1]	5SF70LXBAA	1
8	FRAME, FRONT SEAT CUSHION, [X8Z], [CDN], [CJ1]	68263795AA	1
9	SHIELD, SEAT CUSHION [X8Z], [CDN], [CJ1]	5VG17LXBAA	1
10	ADJUSTER, MANUAL SEAT [X8Z], [CDN], [CJ1]	5SF63LXBAA	1
11	TOWEL BAR, SEAT ADJUSTER HANDLE [X8Z], [CDN], [CJ1]	5SF68JXWAA	1
12	RISER, SEAT [X8Z], [CDN], [CJ1]	68240429AA	1
13	SCREW, DRIVER SEAT TO FLOOR (NOT SHOWN IN DIAGRAM)	68134067AA	2
14	BRACKET, EXTINGUISHER (NOT SHOWN IN DIAGRAM)		
15	EXTINGUISHER, FIRE (NOT SHOWN IN DIAGRAM)		
16	BOLT, PAN HEAD, M6X1.00X19.00, EXTINGUISHER TO SEAT (NOT SHOWN IN DIAGRAM)		
17	HANDLE, SEAT ADJUSTER (NOT SHOWN IN DIAGRAM)		
18	SCREW, PAN HEAD, RISER TO FLOOR, REAR (NOT SHOWN IN DIAGRAM)		
19	SHIELD, FRONT SEAT [CDN] OR [CDL] OR [CDU], [X8Z] (NOT SHOWN IN DIAGRAM)	1ZU37JXWAA	1
20	SHIELD, FRONT SEAT [CDN] OR [CDL] OR [CDU], [X8Z] (NOT SHOWN IN DIAGRAM)	1ZU38JXWAA	1
21	SHIELD, FRONT SEAT (NOT SHOWN IN DIAGRAM)		
22	SCREW, TAPPING, M4.8X1.6X19.0, COVER TO SEAT BASE, [CDN] OR [CDL] OR [CDU] OR [CMB] (NOT SHOWN IN DIAGRAM)	68171979AA	2

[CDL] = DRIVER 6-WAY ADJ. LUMBAR SEAT

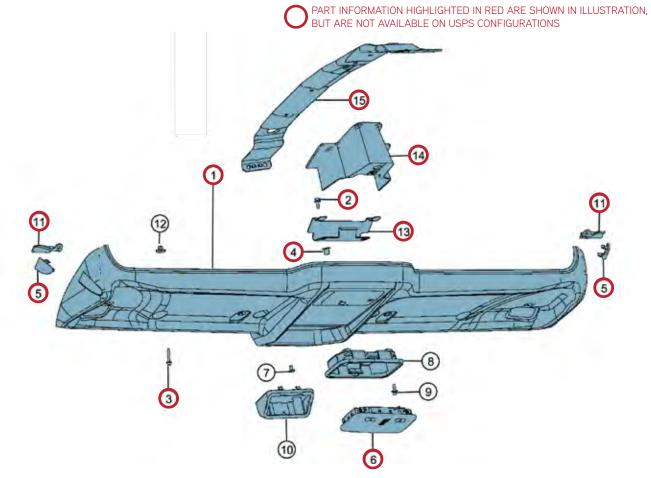
[CDN] = 4 WAY ADJUSTABLE DRIVER SEAT

[CDU] = DRIVER/PASS. 6-WAY ADJ LUMBAR SEATS

[CJ1] = SUPPLEMENTAL FRT SEAT SIDE AIR BAGS

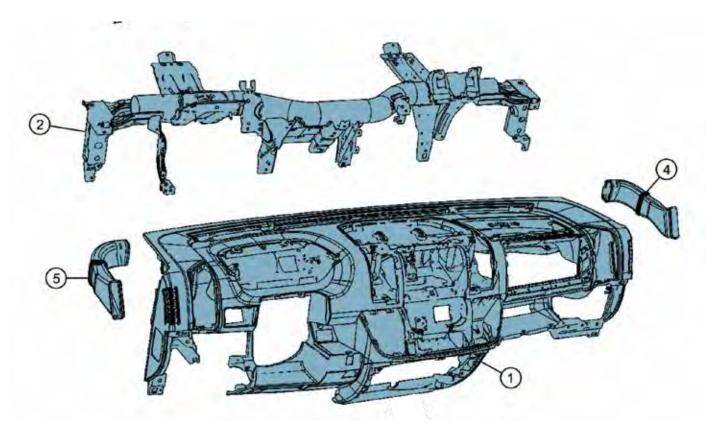
[CMB] = HEATED DRIVER SEAT

[X8Z] = SEAT PARTS MODULE



OVERHEAD CONSOLE

ITEM #	PRODUCT DESCRIPTION	PART NUMBER	QTY NEEDED
1	BEZEL, OVERHEAD CONSOLE		
2	SCREW, M6X1X20, BRACKET TO OVERHEAD SHELF		
3	SCREW, HEX, M6X1X35, CONSOLE TO OVERHEAD SHELF (NOT SERVICED)		
4	RIVET		
5	CAP, COVER		
6	LAMP, DOME, SEE GROUP 008 (REFERENCE ONLY)		
7	GROMMET	68163421AA	2
8	BEZEL, DOME LAMP	1ZR48LA6AA	1
9	SCREW, REAR BRACKET HEADLINER CENTER TO BODY	06106680AA	2
10	BEZEL, DOME LAMP	1ZR48LA6AA	1
11	BRACKET		
12	NUT, OVERHEAD SHELF TO BODY	06509688AA	3
13	BRACKET		
14	BRACKET, CONSOLE		
15	BRACKET		
16	FOAM, AIR BLOCK (NOT SHOWN IN DIAGRAM)	68230502AA	1
	ABSORBER, FRONT ENERGY		
17	RIGHT (NOT SHOWN IN DIAGRAM)	5MH18LDMAA	1
	LEFT (NOT SHOWN IN DIAGRAM)	5MH19LDMAA	1
18	BRACKET, GAUGE, EXPORT ONLY (NOT SHOWN IN DIAGRAM)		



INSTRUMENT PANEL STRUCTURE

ITEM #	PRODUCT DESCRIPTION	PART NUMBER	QTY NEEDED
1	PANEL, INSTRUMENT PANEL [X81]	1XC07JXWAF	1
2	REINFORCEMENT, INSTRUMENT PANEL, [CGE] OR [CGW], [X81]	68528065AA	1
4	DUCT, DEMISTER, RIGHT, [X81]	68169357AA	1
5	DUCT, DEMISTER, LEFT	68169358AA	1
6	GRILLE, DEFROSTER	1YB22JXWAA	1
	BRACE, INSTRUMENT PANEL TO FLOOR		
7	RIGHT (NOT SHOWN IN DIAGRAM)	68158694AA	1
	LEFT (NOT SHOWN IN DIAGRAM)	68158695AA	1
8	BRACKET, INSTRUMENT PANEL, CENTER STACK OPENING (NOT SHOWN IN DIAGRAM)	68158693AB	1
9	BRACKET, INSTRUMENT PANEL, HVAC ATTACHING (NOT SHOWN IN DIAGRAM)	68158697AA	1
10	BRACKET, A/C LINE, [CGE] OR [CGW], [X81] (NOT SHOWN IN DIAGRAM)	68189482AA	1
12	BRACKET, DASH, RIGHT (NOT SHOWN IN DIAGRAM)	68194412AF	1
13	BRACKET, SENSOR MOUNTING, LEFT (NOT SHOWN IN DIAGRAM)	68194413AC	1
15	CLIP, SPRING, [X81] (NOT SHOWN IN DIAGRAM)	68169355AA	2
16	NUT (NOT SHOWN IN DIAGRAM)	06107041AA	1
17	SCREW (NOT SHOWN IN DIAGRAM)	06510576AA	1
18	STUD, DOUBLE ENDED (NOT SHOWN IN DIAGRAM)	06510583AA	2
19	STUD, DOUBLE ENDED, BRACKET TO CCB (NOT SHOWN IN DIAGRAM)	06511648AA	2
20	STUD, WELD, M6X1X25, GEAR SHIFT TO DASH COVER (NOT SHOWN IN DIAGRAM)	06106020AA	4

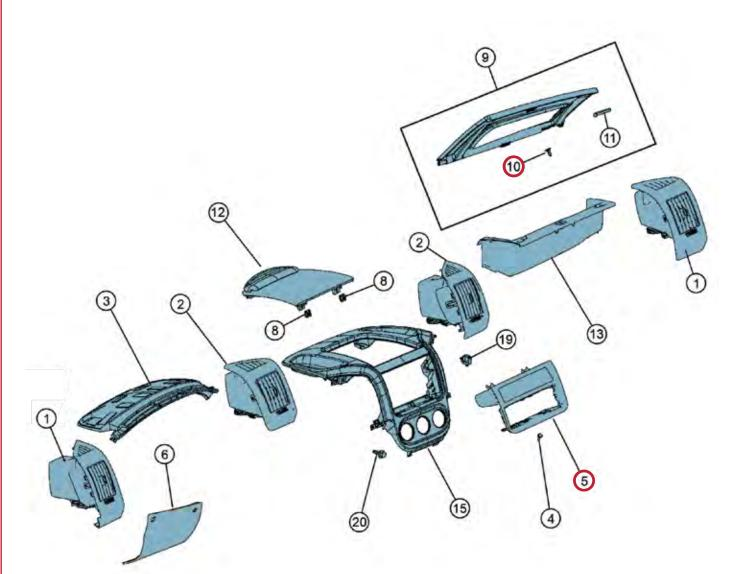
[CGE] = PASSENGER AIR BAG

[CGW] = DRIVER & FRONT PASSENGER AIR BAGS

[X81] = INSTRUMENT PANEL PARTS MODULE

224

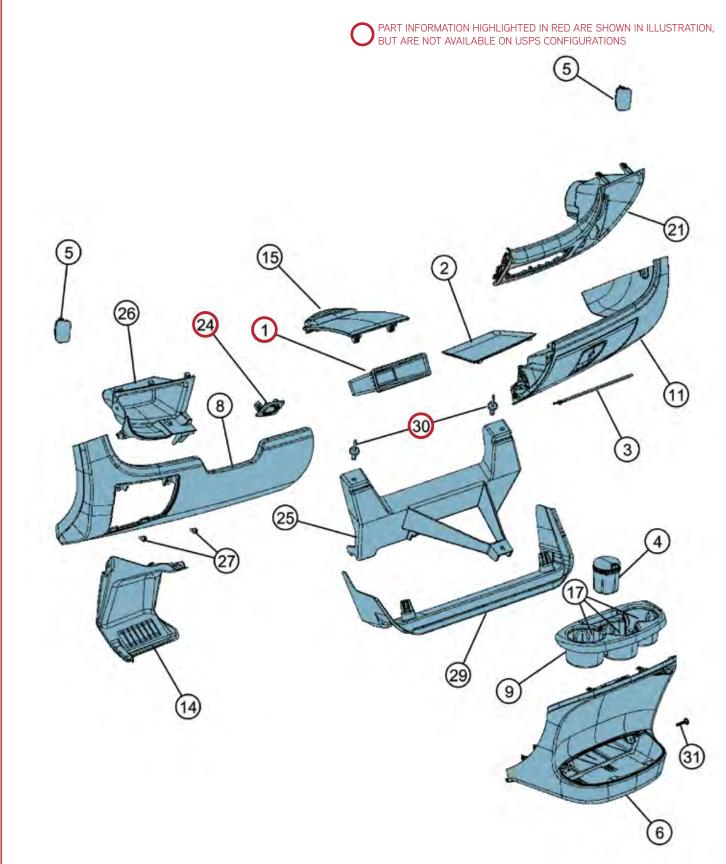
PART INFORMATION HIGHLIGHTED IN RED ARE SHOWN IN ILLUSTRATION, BUT ARE NOT AVAILABLE ON USPS CONFIGURATIONS



UPPER INSTRUMENT PANEL

ITEM #	PRODUCT DESCRIPTION	PART NUMBER	QTY NEEDED
	OUTLET, AIR CONDITIONING & HEATER		
1	LEFT [X81]	1YB11JXWAB	1
	RIGHT	1YB12JXWAB	1
	OUTLET, AIR CONDITIONING & HEATER		
2	LEFT [X81]	1YB09JXWAB	1
	RIGHT	1YB10JXWAB	1
3	BEZEL, HOOD	1YB39JXWAB	1
4	SCREW	06509682AA	6
5	BIN, INSTRUMENT PANEL, STORAGE		
6	COVER, FUSE ACCESS	1YB30JXWAA	1
7	SCREW (NOT SHOWN IN DIAGRAM)	6QA68JXWAA	2
8	CLIP, SPRING [X81]	68073307AA	24
9	LID, STORAGE BIN	1ZP54JXWAA	1
10	LATCH, STORAGE BIN LID		
11	PIN, DOOR HINGE, UPPER LID	68169359AA	1
12	COVER, INSTRUMENT PANEL, TOP	1YB26JXWAA	1
13	BIN, INSTRUMENT PANEL, BOTTLE HOLDER	1YB33JXWAA	1
14	BUMPER, BIN (NOT SHOWN IN DIAGRAM)	06106944AA	2
15	BEZEL, INSTRUMENT PANEL, CENTER	1YB13JXWAC	1
16	SCREW AND WASHER, HEX FLANGE HEAD (NOT SHOWN IN DIAGRAM)	06106404AA	8
17	BRACKET, INSTRUMENT PANEL (NOT SHOWN IN DIAGRAM)	68134219AA	1
18	NUT, SPRING U TYPE, CENTER BEZEL (NOT SHOWN IN DIAGRAM)	06509756AA	4
19	CLIP, RETAINING, IP CENTER TO IP BEZEL	06106644AA	1
20	SCREW, HEX FLANGE HEAD, M8X1.25X30.0, IP TO DASH PANEL	06509797AA	7
21	SCREW, LARGE ROUND WASHER HEAD, M4.8X1.59X16 (NOT SHOWN IN DIAGRAM)	06106224AA	4
22	CLIP, U TYPE, OUTLET ATTACHING (NOT SHOWN IN DIAGRAM)	68134535AA	1

[X81] = INSTRUMENT PANEL PARTS MODULE



LOWER INSTRUMENT PANEL

ITEM #	PRODUCT DESCRIPTION	PART NUMBER	QTY NEEDED
1	BIN, INSTRUMENT PANEL, STORAGE BIN		
2	MAT, INSTRUMENT PANEL, PASSENGER BIN	5LT62JXWAA	1
3	PIN, GLOVE BOX DOOR [JKH]	68196956AA	1
4	ASH RECEIVER, INSTRUMENT PANEL	1RY38JXWAA	1
5	CAP, SCREW COVER, CUP HOLDER		
5	CAP, SCREW COVER, CUP HOLDER, RIGHT	5MT92JXWAB	1
5	CAP, SCREW COVER, CUP HOLDER, LEFT	5MT93JXWAB	1
6	CUPHOLDER, INSTRUMENT PANEL, OPEN BIN	1ZS65JXWAE	1
7	USB, CHARGING PORT, [RS3] (NOT SHOWN IN DIAGRAM)	68212468AA	1
8	COVER, STEERING COLUMN OPENING	1YB23JXWAA	1
9	BEZEL, CUP HOLDER, 3 CUP	1ZS67JXWAC	1
10	SCREW, TAPPING (NOT SHOWN IN DIAGRAM)	06107044AA	6
11	GLOVE BOX, INSTRUMENT PANEL [JKH]	5RA45JXWAC	1
12	SCREW, SELF-TAPPING [JKH] (NOT SHOWN IN DIAGRAM)	68429393AA	1
13	BUMPER, DOOR [JKH] (NOT SHOWN IN DIAGRAM)	68073519AA	1
14	COVER, STEERING COLUMN	1ZS75LAHAA	1
15	COVER, INSTRUMENT PANEL, ALSO SHOWN IN 50 - 1710	1YB26JXWAA	1
16	MAT, INSTRUMENT PANEL, ASH RECEIVER (NOT SHOWN IN DIAGRAM)	68169340AA	1
17	MAT, CUP HOLDER, FITS INSIDE 3 CUP HOLDER	68169646AA	1
20	SCREW, TAPPING, M4.8X1.6X25.0, LOWER IP COVER/OPEN BOX BEZEL (NOT SHOWN IN DIAGRAM)	06107042AA	1
21	BEZEL, INSTRUMENT PANEL, LOWER	1YB19JXWAB	1
22	CLIP, CONSOLE (NOT SHOWN IN DIAGRAM)	68098401AA	3
23	SCREW, STEERING SHROUD TO COLUMN (NOT SHOWN IN DIAGRAM)	68162579AA	7
24	BEZEL, A/C OUTLET, USB PORT TRIM SUPPORT		
25	BRACKET, CUP HOLDER	68416994AA	1
26	BIN, INSTRUMENT PANEL	1YB28JXWAA	1
27	SCREW, TAPPING, SWITCH BANK TO CENTER CONSOLE	06510317AA	6
28	SCREW (NOT SHOWN IN DIAGRAM)	06510595AA	12
29	COVER, INSTRUMENT PANEL, GEAR LEVER CABLE LOWER	6GP09JXWAB	1
30	RIVET, DIESEL BRACKET TO IP SUPPORT (NOT SERVICED)		
31	SCREW, CUPHOLDER, GLOVEBOX DOOR TO IP	06509682AA	6
32	BEZEL, LED, AMBIENT LIGHT IN CUPHOLDER (NOT SHOWN IN DIAGRAM)		
33	LED, AMBIENT LIGHT (NOT SHOWN IN DIAGRAM)		
34	PLUG, LED LAMP HOLE (NOT SHOWN IN DIAGRAM)	6YU85JXWAA	1
35	BRACKET, INSTRUMENT PANEL [X81] (NOT SHOWN IN DIAGRAM)	68134462AA	1
36	NUT, HEX, GLOVE BOX ATTACHING [JKH] (NOT SHOWN IN DIAGRAM)	68429401AA	1

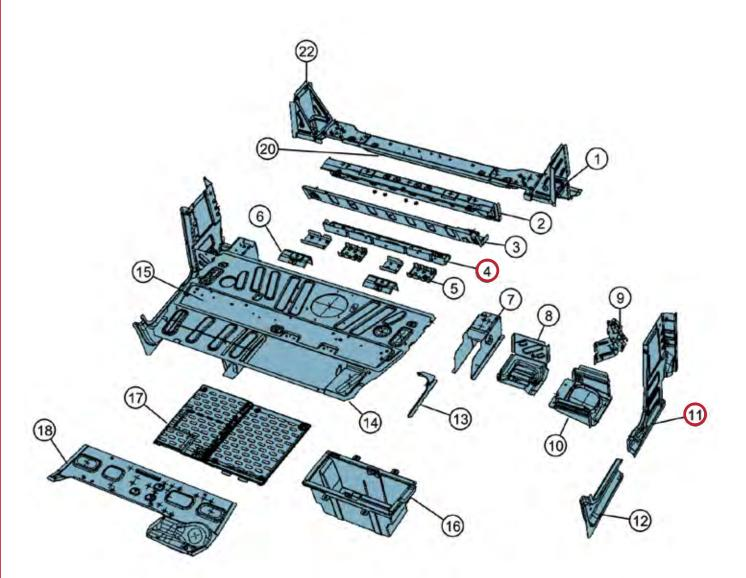
[JKH] =GLOVE BOX

[RS3] = REMOTE USB PORT - CHARGE ONLY

[X81] = INSTRUMENT PANEL PARTS MODULE

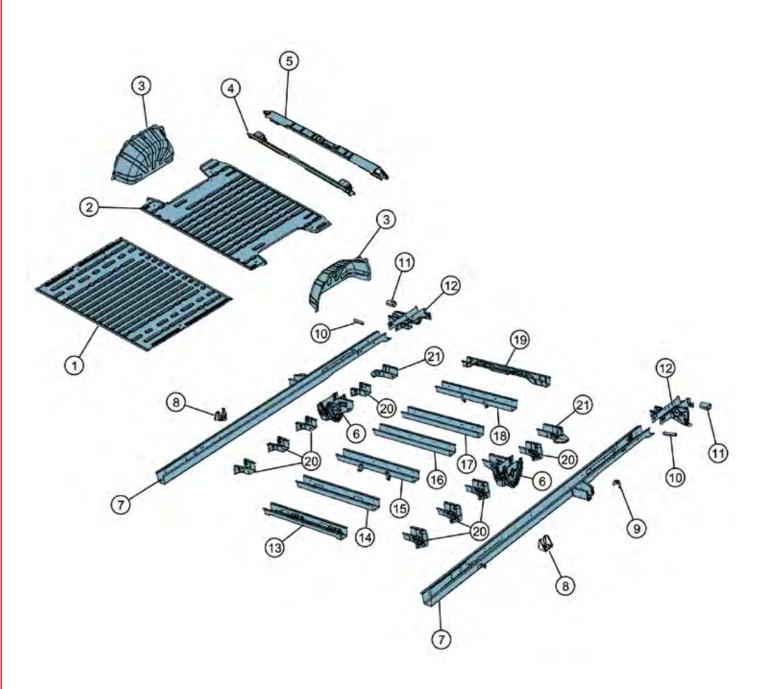


PART INFORMATION HIGHLIGHTED IN RED ARE SHOWN IN ILLUSTRATION, BUT ARE NOT AVAILABLE ON USPS CONFIGURATIONS



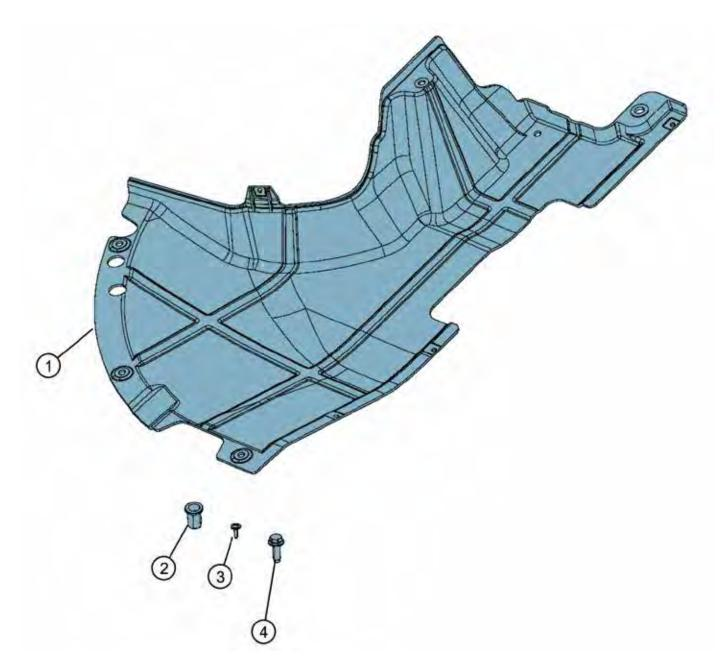
FRONT FLOOR PLAN ASSEMBLY

ITEM #		PART NUMBER	QTY NEEDED
1	PAN, REAR FLOOR	68413807AA	1
2	REINFORCEMENT, SEAT	68165220AA	1
3	CROSSMEMBER, REAR FLOOR	68167110AB	1
4	BRACKET, CROSSMEMBER (REFERENCE ONLY)		
5	BRACKET, FUEL TANK	68186091AA	2
6	REINFORCEMENT	68185132AA	2
	REINFORCEMENT, SEAT		
7	RIGHT	68171996AA	1
	LEFT	68171997AB	1
	REINFORCEMENT, B-PILLAR		
8	RIGHT	68167242AA	1
	LEFT	68167243AA	1
9	HOUSING, FUEL FILLER	68165078AA	1
	BRACKET, CROSSMEMBER		
10	RIGHT	68165222AB	1
	LEFT	68167051AB	1
11	REINFORCEMENT, B-PILLAR		
	SIDEMEMBER, FLOOR		
12	RIGHT	68166994AA	1
	LEFT	68166996AA	1
13	BRACKET, FUEL TANK	68165223AA	1
14	PAN, FRONT FLOOR	68159482AA	1
15	CROSSMEMBER, FRONT SEAT RETENTION	68159485AA	1
16	TRAY, BATTERY	68169810AB	1
17	COVER, BATTERY	6JV49LAHAB	1
18	CROSSMEMBER, DASH	68375923AA	1
	REINFORCEMENT, SILL		
19	RIGHT (NOT SHOWN IN DIAGRAM)	68166918AA	1
	LEFT (NOT SHOWN IN DIAGRAM)	68166956AA	1
20	PAN, REAR FLOOR	68185887AB	1
21	REINFORCEMENT, B-PILLAR (NOT SHOWN IN DIAGRAM)		
	REINFORCEMENT, B-PILLAR		
22	RIGHT	68158917AC	1
	LEFT	68203070AC	1



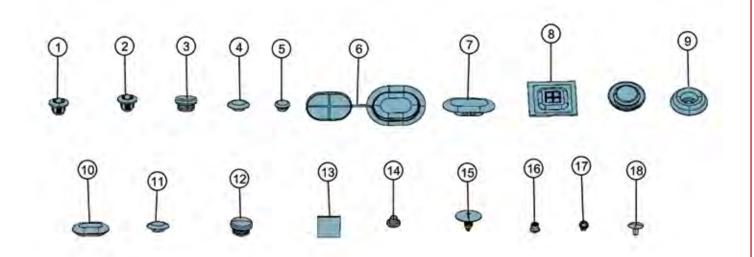
REAR FLOOR PLAN ASSEMBLY

ITEM #	PRODUCT DESCRIPTION	PART NUMBER	QTY NEEDED
1	PAN, CENTER FLOOR	68167035AA	1
2	PAN, REAR FLOOR	68167006AA	1
	WHEELHOUSE, REAR INNER		
3	LEFT	68134104AA	1
	RIGHT	68134105AA	1
4	CROSSMEMBER, REAR FLOOR	68184192AA	1
	REINFORCEMENT, WHEELHOUSE		
5	RIGHT	68190763AA	1
	LEFT	68190764AA	1
6	REINFORCEMENT, REAR FLOOR PAN	68190765AB	1
7	PANEL, REAR CLOSURE	68184193AA	1
	REINFORCEMENT, REAR SUSPENSION		
8	RIGHT	68172234AA	1
	LEFT	68172258AA	1
	RAIL, REAR		
9	RIGHT	68167179AD	1
	LEFT	68167225AB	1
10	BRACKET, FRAME	68167173AA	1
11	BRACKET, ABS SWITCH	68197401AA	1
12	MOUNT, SHOCK UPPER	68167209AC	1
13	REINFORCEMENT, REAR SUSPENSION	68200512AA	1
	REINFORCEMENT, REAR SUSPENSION		
14	RIGHT	68172235AB	1
	LEFT	68172256AB	1
15	CROSSMEMBER, FLOOR PAN	68429961AA	1
16	CROSSMEMBER, FLOOR PAN	68134227AB	1
17	CROSSMEMBER, FLOOR PAN	68134228AB	1
18	CROSSMEMBER, FLOOR PAN	68134229AB	2
19	CROSSMEMBER, FLOOR PAN	68292654AA	1
20	CROSSMEMBER, FLOOR PAN	68134231AB	1
21	CROSSMEMBER, FLOOR PAN	68134053AA	1
22	REINFORCEMENT, CROSSMEMBER	68159489AB	1
23	BRACKET, FRAME RAIL	68167273AA	1
24	LOOP, CARGO TIE DOWN (NOT SHOWN IN DIAGRAM)	68095849AA	8
	RAIL, FRAME SIDE		
25	RIGHT	68184206AB	1
	LEFT	68184207AB	1
	REINFORCEMENT, SIDE RAIL		
26	RIGHT	68167064AA	1
	LEFT	68190165AA	1
27	REINFORCEMENT, REAR FLOOR PAN	68184109AA	1
28	BRACKET, BRAKE SENSOR WIRE	68166919AA	1



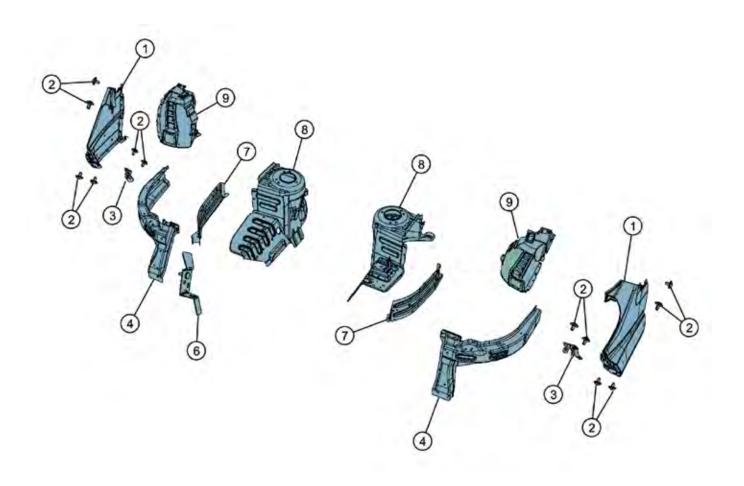
UNDERBODY SHIELDS AND SKID PLATES

ITEM #	PRODUCT DESCRIPTION	PART NUMBER	QTY NEEDED
1	BELLY PAN, EXTENSION FRONT	68163987AB	1
2	NUT, RIVET	06107016AA	1
3	SCREW AND WASHER, HEX HEAD TAPPING, M4.8X1.6X19.0	06104599AA	4
4	SCREW, HEX FLANGE HEAD, M10X1.25X32	06106253AA	1



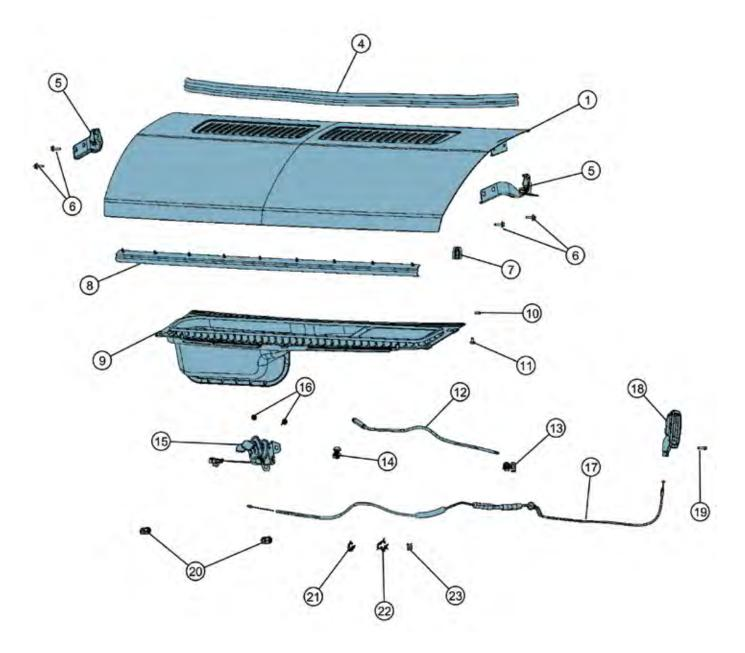
PLUGS

ITEM #	PRODUCT DESCRIPTION	PART NUMBER	QTY NEEDED
1	PLUG, BODY		
2	PLUG, BODY, RUBBER	06106634AA	3
3	PLUG, CLUTCH CABLE ROUTING	68134023AA	1
4	PLUG, FRONT FASCIA (NOT SERVICED)		
5	PLUG, DRAIN	68125952AA	1
6	PLUG, BODY	68134024AA	2
7	PLUG, BODY	68114372AA	2
8	PLUG, FRONT SIDE RAIL	68134565AA	1
9	PLUG, BRAKE CABLE ROUTING PLUG	68134602AA	1
10	PLUG	68073528AA	6
11	PLUG, FRONT FASCIA (NOT SERVICED)		
12	PLUG, CLUTCH CABLE ROUTING (REFERENCE ONLY)		
13	PLUG, ACCESS HOLE	68073525AA	5
14	PLUG, FLOOR		
15	PLUG, BODY	68169455AA	1
16	PLUG, FLOOR	68169460AA	2
17	PLUG, BODY (NOT SERVICED)		
18	BUTTON, LIFTGATE TRIM (REFERENCE ONLY)		
19	PLUG, BODY (NOT SHOWN IN DIAGRAM)	68169456AA	1
20	PLUG, BODY, TRIANGULAR ON REAR LEFT TRIM (NOT SHOWN IN DIAGRAM)		
21	PLUG, ROUND REAR DOOR HOLE (NOT SHOWN IN DIAGRAM)	68163329AA	6
22	RETAINER (NOT SHOWN IN DIAGRAM)		
23	TAPE, SEALING, FOIL BACK, C PILLAR LOWER PLUG, [GKA] OR [GKB] OR [GKS] (NOT SHOWN IN DIAGRAM)	04860940AB	1
24	TAPE, SEALING, FOIL BACK, BODY SIDE OUTER RECTANGLE (NOT SHOWN IN DIAGRAM)	05160290AB	3
25	TAPE, SEALING, 38MM SQUARE, SHOCK TOWER HOLES (NOT SHOWN IN DIAGRAM)	55364097AB	4



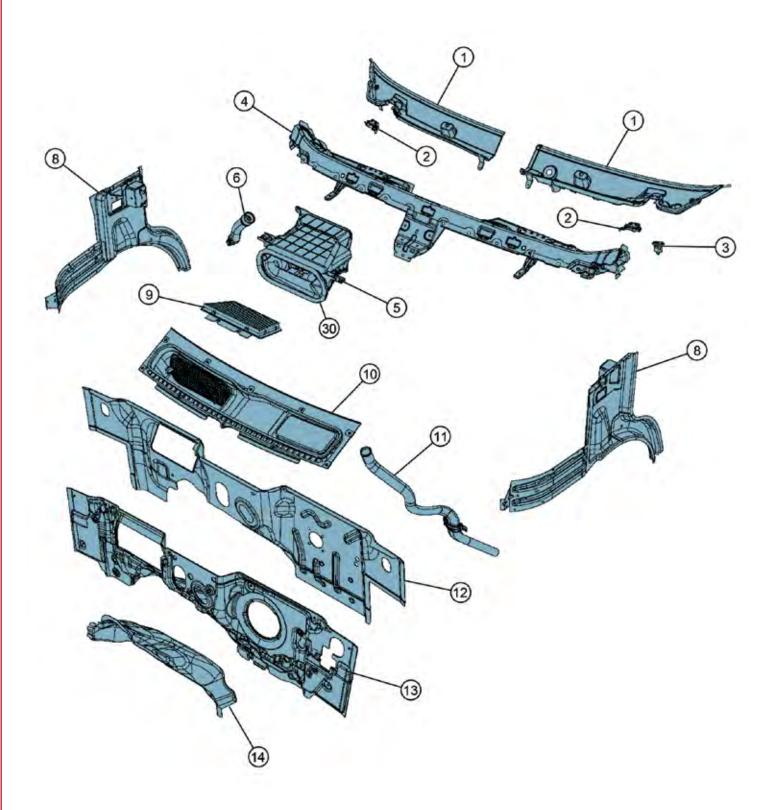
FRONT FENDER ASSEMBLY

ITEM #	PRODUCT DESCRIPTION	PART NUMBER	QTY NEEDED
	PANEL, FENDER		
1	RIGHT	68213477AB	1
	LEFT	68213478AB	1
2	SCREW, M6X1X14	06106326AA	1
	BRACKET, FENDER MOUNTING		
3	RIGHT	68095784AA	1
	LEFT	68134448AA	1
4	BEAM, UPPER LOAD PATH, LEFT	68159487AB	1
5	NUT/RIVET (NOT SHOWN IN DIAGRAM)	06509731AA	3
6	BRACKET, SENSOR MOUNTING	68194414AB	2
	BEAM, UPPER LOAD PATH		
7	RIGHT	68134094AA	1
	LEFT	68134095AA	1
	TOWER, FRONT SUSPENSION		
8	RIGHT	68166881AA	1
	LEFT	68166925AD	1
	SHIELD, WHEELHOUSE, FRONT		
9	RIGHT	68193712AC	1
	LEFT	68193713AC	1
10	STUD, M6X1.00X17.00 (NOT SHOWN IN DIAGRAM)	06510601AA	1



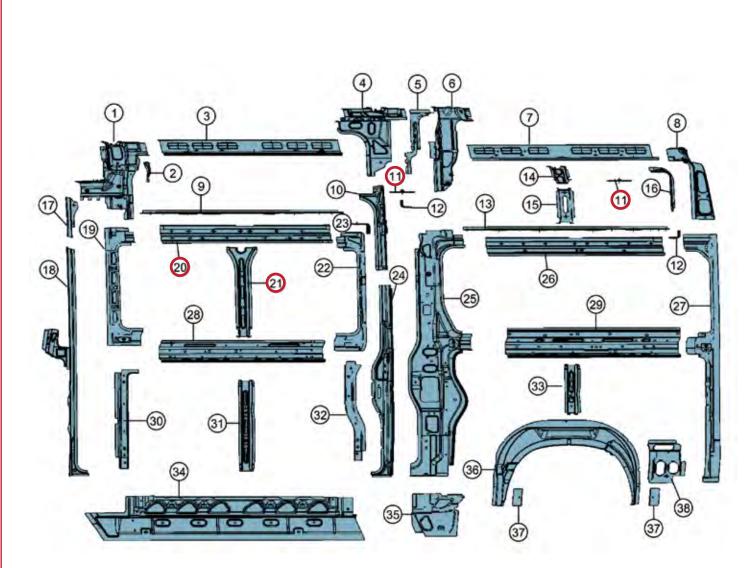
HOOD ASSEMBLY

ITEM #	PRODUCT DESCRIPTION	PART NUMBER	QTY NEEDED
1	HOOD	68095724AA	1
3	CLIP, SILENCER (NOT SHOWN IN DIAGRAM)	1ZQ10JXWAA	8
4	WEATHERSTRIP, HOOD TO COWL	68134688AB	1
	HINGE, HOOD		
5	HINGE, HOOD, RIGHT	68095734AA	1
	HINGE, HOOD, LEFT	68095735AA	1
6	SCREW, M6X1X22, HINGE TO HOOD	06106255AA	4
7	ISOLATOR, HOOD PROP ROD	68162954AA	1
8	WEATHERSTRIP, HOOD	68109574AC	1
9	BEZEL	1ZQ12JXWAA	1
10	NUT, M6X1.00	06106203AA	9
11	SCREW	06511203AA	9
12	ROD, HOOD PROP	68226021AC	1
13	BUSHING, HOOD PROP ROD PIVOT	68099819AA	1
14	CLIP, CABLE ROUTING	68134573AA	1
15	LATCH, HOOD	68223640AA	1
16	NUT, HEX FLANGE	06106158AA	2
17	CABLE, HOOD RELEASE	68226090AA	1
18	HANDLE, LATCH RELEASE	1ZQ11JXWAA	1
19	SCREW	06107025AA	3
20	BUMPER, OVERSLAM	68073366AA	2
21	CLIP, HOOD LATCH RELEASE	68134598AA	1
22	CLIP, HOOD LATCH RELEASE	68103656AA	1
23	CLIP, HOOD PROP ROD	68132630AA	1



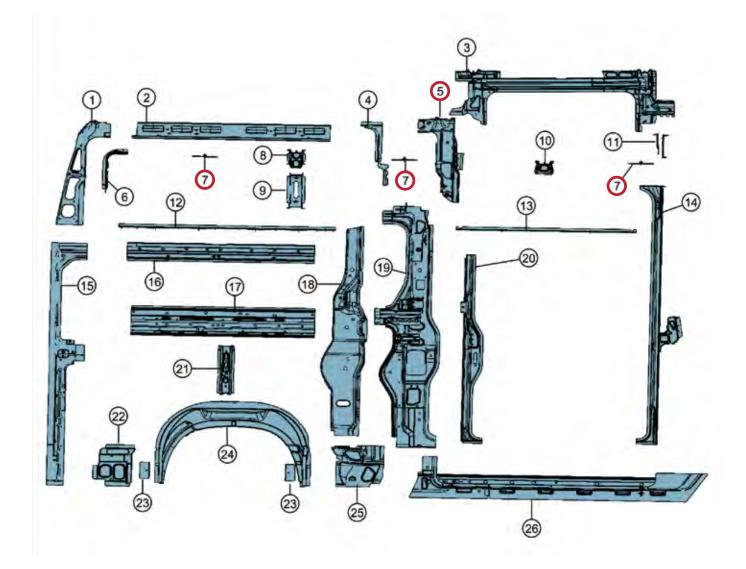
COWL AND DASH PANEL ASSEMBLY

ITEM #		PART NUMBER	QTY NEEDED
	BEZEL, AIR INLET		
1	BEZEL, AIR INLET, LEFT	1ZS88JXWAD	1
	BEZEL, AIR INLET, RIGHT	1ZS89JXWAD	1
	COVER, COWL GRILLE		
2	COVER, COWL GRILLE, LEFT	68134625AA	1
	COVER, COWL GRILLE, RIGHT	68134626AA	1
3	RETAINER	68132493AA	2
4	CROSSMEMBER, DASH	68159483AC	1
5	DUCT, AIR INLET	68169309AE	1
6	TUBE, DRAIN	68185151AB	1
7	BRACKET, COWL, BRACKET FOR DRAIN TUBE (NOT SHOWN IN DIAGRAM)	68134773AA	1
	REINFORCEMENT, FENDER		
8	REINFORCEMENT, FENDER, RIGHT	68134092AA	1
	REINFORCEMENT, FENDER, LEFT	68134093AA	1
9	FILTER, CABIN AIR	68169308AA	1
10	BEZEL	1ZQ12JXWAA	1
11	TUBE, DRAIN	68445329AA	1
12	PANEL, DASH	68157034AC	1
13	INSULATION, DASH PANEL	68163837AF	1
14	PANEL, DASH	68157035AC	1
15	STUD, WELD (NOT SHOWN IN DIAGRAM)	68135012AA	3
16	BRACKET (NOT SHOWN IN DIAGRAM)	68186854AA	1
17	BRACKET, PEDAL (NOT SHOWN IN DIAGRAM)	68189192AA	1
18	INSULATION, DASH PANEL (NOT SHOWN IN DIAGRAM)	68164217AD	1
19	INSULATION, DASH PANEL (NOT SHOWN IN DIAGRAM)	68164224AE	1
	BRACKET, TRIM, COWL LEFT		
21	LEFT (NOT SHOWN IN DIAGRAM)	68134536AA	1
	RIGHT (NOT SHOWN IN DIAGRAM)	68293699AA	1
22	BUSHING (NOT SHOWN IN DIAGRAM)	68095276AA	10
23	BUSHING, COWL TOP COVER TO BODY ATTACH (NOT SHOWN IN DIAGRAM)	68109662AA	4
24	CLIP, COWL SCREEN (NOT SHOWN IN DIAGRAM)	06510551AA	2
25	CLIP, COWL DRAIN HOSE ATTACHING (NOT SHOWN IN DIAGRAM)	68134995AA	2
26	CLIP (NOT SHOWN IN DIAGRAM)	68169647AA	1
27	PLUG (NOT SHOWN IN DIAGRAM)	68134498AA	1
28	WASHER, FLAT, ENGINE SIDE LOWER DASH SILENCER ATTACHING (NOT SHOWN IN DIAGRAM)	68101366AA	3
29	SCREW, TORX, COWL GRILLE TO BODY (NOT SHOWN IN DIAGRAM)	06510591AA	1
30	SEAL, COWL	68236967AB	1



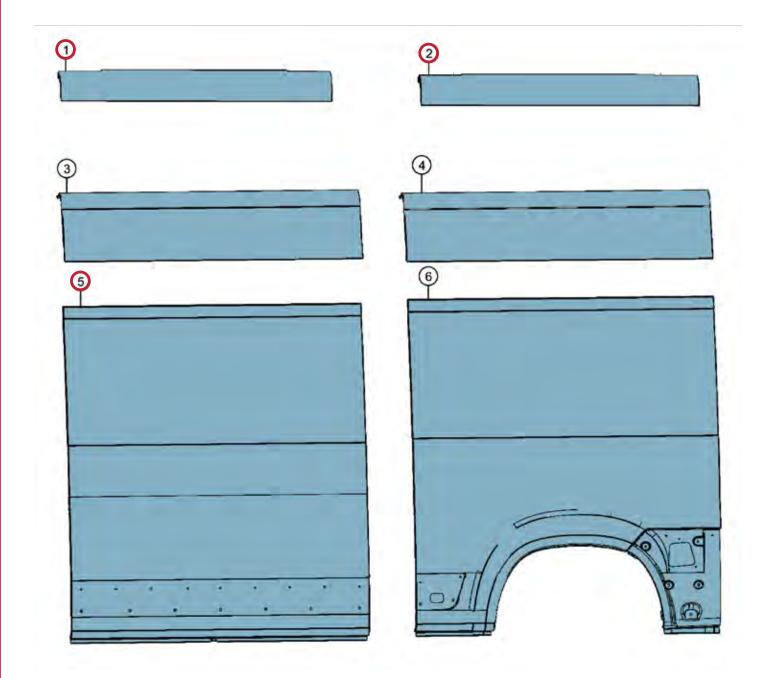
LEFT SIDE COMPLETE APERTURE PANEL STRUCTURE

ITEM #	PRODUCT DESCRIPTION	PART NUMBER	QTY NEEDED
1	REINFORCEMENT, A-PILLAR	68167587AB	1
2	REINFORCEMENT, ROOF RAIL	68167484AA	1
3	REINFORCEMENT, ROOF RAIL	68223538AA	1
4	REINFORCEMENT, C-PILLAR	68167617AA	1
5	REINFORCEMENT, C-PILLAR	68167468AA	1
6	REINFORCEMENT, C-PILLAR	68167471AB	1
7	REINFORCEMENT, ROOF RAIL	68167465AA	1
8	REINFORCEMENT, D PILLAR UPPER	68134183AA	1
9	REINFORCEMENT, ROOF RAIL	68167482AA	1
10	REINFORCEMENT, C-PILLAR	68167470AC	1
11	REINFORCEMENT, ROOF RAIL		
12	BRACKET, FRAME RAIL	68167273AA	2
13	REINFORCEMENT, ROOF RAIL	68167261AA	1
14	EXTENSION, ROOF BOW	68167258AA	1
15	REINFORCEMENT, ROOF PANEL	68167256AA	1
16	REINFORCEMENT, D PILLAR	68167475AA	1
17	REINFORCEMENT, B-PILLAR	68167480AA	1
18	REINFORCEMENT, B-PILLAR	68196144AA	1
19	REINFORCEMENT, SIDE PANEL	68109663AA	1
20	REINFORCEMENT, SIDE PANEL		
21	REINFORCEMENT, CENTER PILLAR		
22	REINFORCEMENT, BODY SIDE APERTURE	68109686AA	1
23	REINFORCEMENT, CENTER PILLAR	68167483AA	1
24	REINFORCEMENT, C-PILLAR	68109577AA	1
25	REINFORCEMENT, C-PILLAR	68207338AD	1
26	REINFORCEMENT, SIDE PANEL	68109624AA	1
27	REINFORCEMENT, BODY SIDE APERTURE REAR	68134338AA	1
28	REINFORCEMENT, SIDE PANEL	68134043AA	1
29	REINFORCEMENT, SIDE PANEL	68109623AA	1
30	PANEL, B PILLAR OUTER	68109615AA	1
31	REINFORCEMENT, CENTER PILLAR	68109595AB	1
32	REINFORCEMENT, BODY SIDE APERTURE	68109613AA	1
33	REINFORCEMENT, WHEELHOUSE	68109591AA	1
34	REINFORCEMENT, SILL	68167523AA	1
35	REINFORCEMENT, C-PILLAR	68167624AA	1
36	PANEL, WHEELHOUSE OUTER	68134057AA	1
37	REINFORCEMENT, WHEELHOUSE	68134266AA	2
38	REINFORCEMENT, D PILLAR LOWER	68134261AA	1



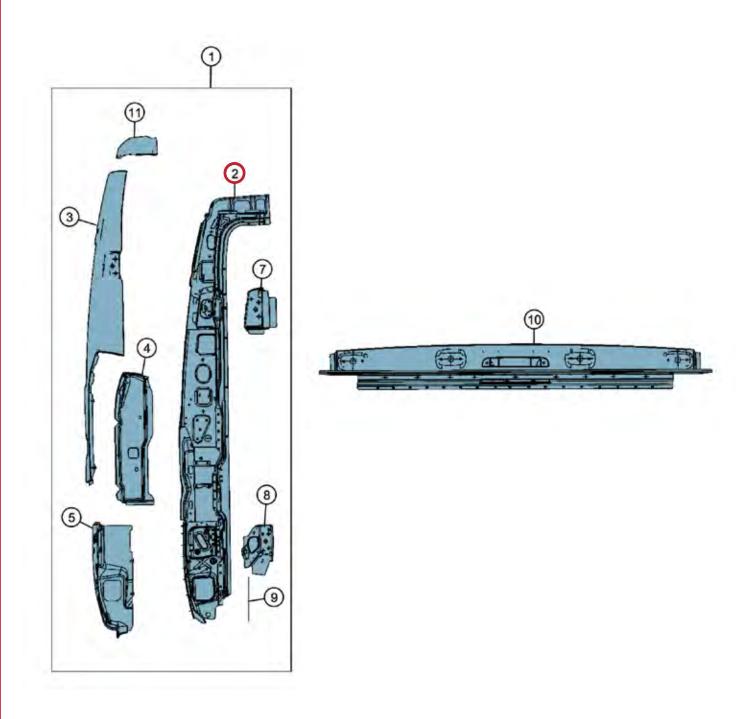
RIGHT SIDE COMPLETE APERTURE PANEL STRUCTURE

ITEM #	PRODUCT DESCRIPTION	PART NUMBER	QTY NEEDED
1	REINFORCEMENT, D PILLAR UPPER	68134365AA	1
2	REINFORCEMENT, ROOF RAIL	68167253AA	1
3	TRACK, SLIDING DOOR	68212656AF	1
4	REINFORCEMENT, C-PILLAR	68167257AA	1
5	REINFORCEMENT, C-PILLAR (REFERENCE ONLY)		
6	REINFORCEMENT, D PILLAR	68167274AA	1
7	REINFORCEMENT, ROOF RAIL		
8	EXTENSION, ROOF BOW	68167258AA	1
9	REINFORCEMENT, ROOF PANEL	68167256AA	1
10	EXTENSION, ROOF BOW	68167287AA	1
11	REINFORCEMENT, ROOF RAIL	68167288AA	1
12	REINFORCEMENT, ROOF RAIL	68167261AA	1
13	REINFORCEMENT, ROOF RAIL	68167488AA	1
14	REINFORCEMENT, B-PILLAR	68189495AA	1
15	REINFORCEMENT, BODY SIDE APERTURE REAR	68134328AA	1
16	REINFORCEMENT, SIDE PANEL	68134263AA	1
17	REINFORCEMENT, SIDE PANEL	68109623AA	1
18	REINFORCEMENT, C-PILLAR	68223987AA	1
19	REINFORCEMENT, C-PILLAR	68248936AB	1
20	REINFORCEMENT, C-PILLAR	68109611AB	1
21	REINFORCEMENT, WHEELHOUSE	68109591AA	1
22	REINFORCEMENT, D PILLAR LOWER	68134082AA	1
23	REINFORCEMENT, WHEELHOUSE	68134266AA	2
24	PANEL, WHEELHOUSE OUTER	68134056AA	1
25	REINFORCEMENT, C-PILLAR	68167428AA	1
26	TRACK, SLIDING DOOR	68167406AD	1



RIGHT SIDE HIGH ROOF STRUCTURE AND REINFORCEMENT

ITEM #	PRODUCT DESCRIPTION	PART NUMBER	QTY NEEDED
1	PANEL, BODY SIDE APERTURE OUTER, UPPER, RIGHT AND LEFT		
2	PANEL, BODY SIDE APERTURE OUTER, UPPER, RIGHT AND LEFT		
	PANEL, BODY SIDE APERTURE OUTER, UPPER		
3	RIGHT	68167279AA	1
	LEFT	68167478AA	1
4	PANEL, BODY SIDE APERTURE OUTER, UPPER, RIGHT AND LEFT	68167462AA	1
5	PANEL, BODY SIDE APERTURE OUTER, MIDDLE		
	PANEL, BODY SIDE APERTURE OUTER, REAR		
6	RIGHT	68095840AB	1
	LEFT	68134822AB	1



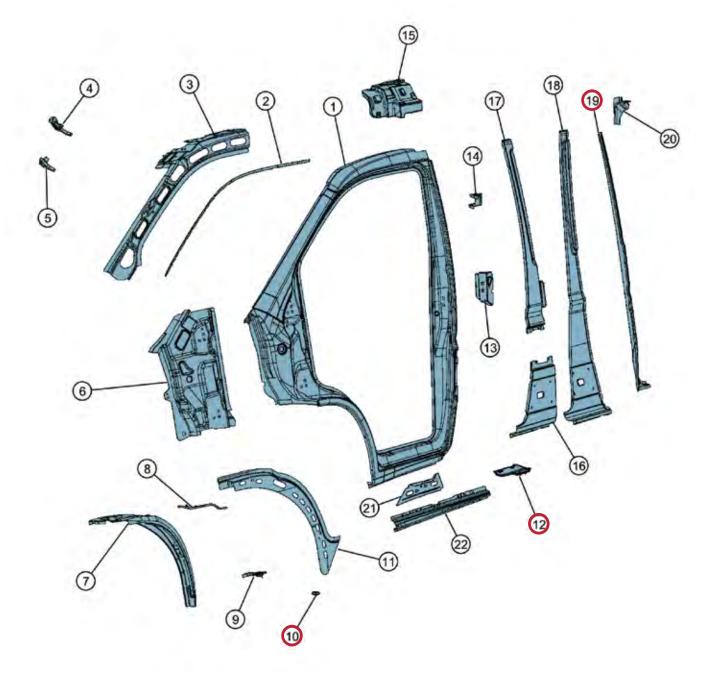
BODY SHEET METAL

REAR CARGO OPENING

ITEM #	PRODUCT DESCRIPTION	PART NUMBER	QTY NEEDED
	PANEL, REAR CORNER		
1	LEFT	68565014AB	1
	RIGHT	68565024AB	1
2	PANEL, REAR CORNER (SERVICED IN ASSEMBLY)		
	PANEL, REAR CORNER		
3	RIGHT	68134180AA	1
	LEFT	68134181AA	1
	PANEL, TAIL LAMP MOUNTING		
4	LEFT	68134390AA	1
	RIGHT	68134391AA	1
	PANEL, QUARTER CORNER		
5	LEFT	68134252AB	1
	RIGHT	68134253AB	1
	TROUGH, DRIP		
6	RIGHT (NOT SHOWN IN DIAGRAM)	68109617AA	1
	LEFT (NOT SHOWN IN DIAGRAM)	68109618AA	1
	REINFORCEMENT, REAR CLOSURE PANEL		
7	RIGHT	68134077AA	1
	LEFT	68134127AA	1
	REINFORCEMENT, REAR CLOSURE PANEL		
8	RIGHT	68134356AA	1
	LEFT	68134360AA	1
9	BRACKET, HINGE REINFORCEMENT	68134357AA	1
10	HEADER, ROOF UPPER REAR, [XAC]	68167656AB	1
	PANEL, ROOF RAIL OUTER		
11	RIGHT	68134079AA	1
	LEFT	68134125AA	1

[XAC] = PARKVIEW REAR BACK-UP CAMERA

PART INFORMATION HIGHLIGHTED IN RED ARE SHOWN IN ILLUSTRATION, BUT ARE NOT AVAILABLE ON USPS CONFIGURATIONS

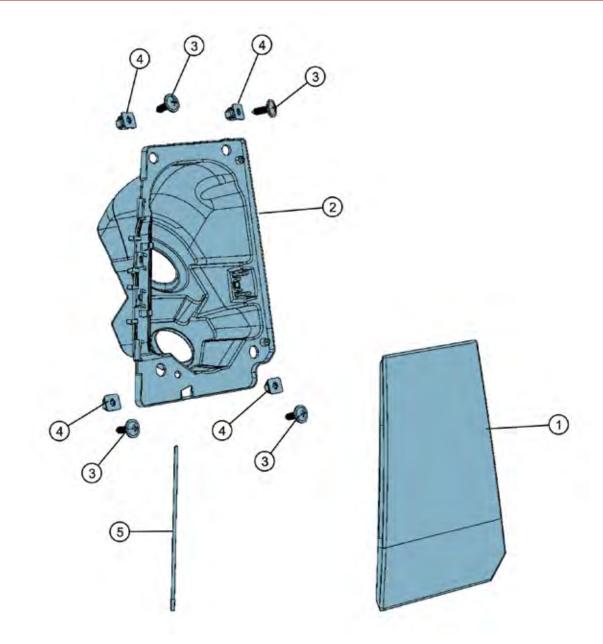


FRONT APERTURE PANEL

ITEM #	PRODUCT DESCRIPTION	PART NUMBER	QTY NEEDED
	PANEL, BODY SIDE APERTURE OUTER, FRONT		
1	RIGHT	68167373AA	1
	LEFT	68167535AA	1
2	MOLDING, ROOF		
	RIGHT	68109576AA	1
	LEFT	68109587AA	1
	REINFORCEMENT, A-PILLAR		
3	RIGHT	68134168AC	1
	LEFT	68134171AC	1

FRONT APERTURE PANEL

ITEM #	PRODUCT DESCRIPTION	PART NUMBER	QTY NEEDED
4	BAFFLE, A PILLAR	68109643AA	2
5	BAFFLE, A PILLAR	68109645AA	2
	PANEL, COWL SIDE		
6	RIGHT	68134299AB	1
	LEFT	68134300AB	1
	WHEELHOUSE, FRONT INNER		
7	LEFT	68109571AA	1
	RIGHT	68109572AA	1
	BAFFLE, WHEELHOUSE		
8	RIGHT	68109660AA	1
	LEFT	68109661AA	1
9	BAFFLE, WHEELHOUSE	68109646AA	2
10	PLUG (NOT SERVICED)		
	REINFORCEMENT, WHEELHOUSE TO SILL		
11	RIGHT	68134274AA	1
	LEFT	68134275AA	1
12	BAFFLE, B PILLAR		
	REINFORCEMENT, DOOR STRIKER		
13	RIGHT	68134188AA	1
	LEFT	68134189AA	1
14	BRACKET, DOOR SURROUND	68197397AA	1
15	BRACKET, ROOF, [CTP]	68185155AA	1
16	PANEL, B PILLAR OUTER, LEFT LOWER	68214161AB	1
17	PANEL, B PILLAR OUTER, LEFT UPPER	68167532AB	1
18	PANEL, B PILLAR OUTER, RIGHT	68100631AB	1
19	REINFORCEMENT, B-PILLAR		
	REINFORCEMENT, D PILLAR		
20	RIGHT	68167274AA	1
	LEFT	68167475AA	1
	REINFORCEMENT, SILL		
21	RIGHT	68134187AA	1
	LEFT	68134190AA	1
	REINFORCEMENT, SILL		
22	REINFORCEMENT, SILL, RIGHT	68166044AA	1
	REINFORCEMENT, SILL, LEFT, [GK8]	68166045AA	1
	REINFORCEMENT, C-PILLAR		
23	RIGHT (NOT SHOWN IN DIAGRAM)	68167257AA	1
	LEFT (NOT SHOWN IN DIAGRAM)	68167468AA	1
25	REINFORCEMENT, A-PILLAR, RIGHT (NOT SHOWN IN DIAGRAM)	68312582AA	1
25	REINFORCEMENT, A-PILLAR, LEFT (NOT SHOWN IN DIAGRAM)	68312583AA	1
	BRACKET, GRAB HANDLE, A PILLAR REINFORCEMENT		
26	RIGHT (NOT SHOWN IN DIAGRAM)	68171038AA	1
	LEFT (NOT SHOWN IN DIAGRAM)	68171039AA	1
27	BRACKET, CROSSMEMBER (NOT SHOWN IN DIAGRAM)	68194827AA	1
28	MOLDING, A PILLAR, A PILLAR FOAM (NOT SHOWN IN DIAGRAM)	68101506AA	2
32	REINFORCEMENT, A-PILLAR, RIGHT (NOT SHOWN IN DIAGRAM)	68171046AA	1
33	TAPPING PLATE, GRAB HANDLE BRACKET ATTACHMENT (NOT SHOWN IN DIAGRAM)	68310892AA	2

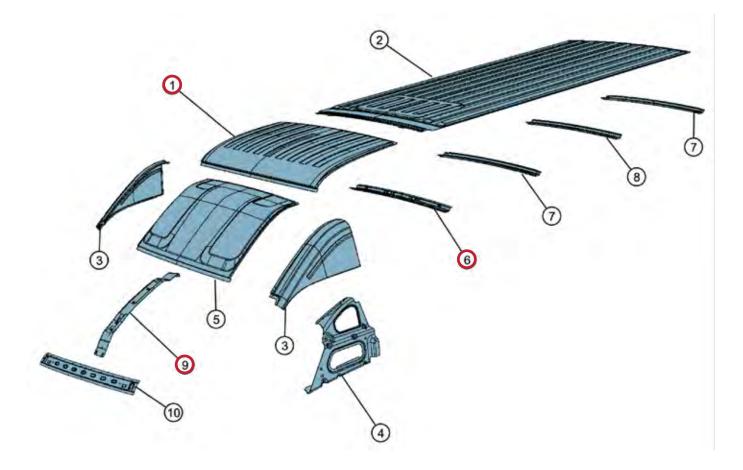


FUEL FILLER HOUSING AND DOOR ASSEMBLY

ITEM #	PRODUCT DESCRIPTION	PART NUMBER	QTY NEEDED
	DOOR, FUEL FILL		
1	DOOR, FUEL FILL, [-W7]	5XP08GW7AC	1
	DOOR, FUEL FILL, PRIMER	68452514AA	1
2	HOUSING, FUEL FILLER	68199800AC	1
3	SCREW, PAN HEAD	06511742AA	4
4	NUT, PLASTIC	68094751AA	4
5	PIN, DOOR HINGE	68210899AC	1

[-W7] = Global Black/Wicker Beige

O PART INFORMATION HIGHLIGHTED IN RED ARE SHOWN IN ILLUSTRATION, BUT ARE NOT AVAILABLE ON USPS CONFIGURATIONS



ROOF PANEL ASSEMBLY

ITEM #	PRODUCT DESCRIPTION	PART NUMBER	QTY NEEDED
1	PANEL, ROOF		
2	PANEL, ROOF	68134120AA	1
	PANEL, ROOF SIDE		
3	PANEL, ROOF SIDE, RIGHT	68134791AA	1
	PANEL, ROOF SIDE, LEFT	68134792AA	1
	REINFORCEMENT, A-PILLAR		
4	REINFORCEMENT, A-PILLAR, RIGHT	68172460AB	1
	REINFORCEMENT, A-PILLAR, LEFT	68172461AB	1
5	PANEL, ROOF	68134114AB	1
6	BOW, ROOF		
7	BOW, ROOF	68134200AB	4
8	BOW, ROOF, CENTER	68134047AB	1
9	BOW, ROOF, CENTER		
10	HEADER, ROOF FRONT	68134204AA	1

ACCESSORIES





ACCESSIBILITY OPTIONS

ITEM NUMBER	PRODUCT DESCRIPTION	PART NUMBER	QTY NEEDED	ADDITIONAL INFORMATION	REFERENCE NUMBER
1	REAR BUMPER STEP KIT	82214498AC	1	- LOWER STEP IMPROVES ACCESSIBILITY, REDUCING SLIPS, TRIPS, OR FALLS - ADDITIONAL REAR DOOR PROTECTION BY PROVIDING A BUFFER BETWEEN THE DOCK AND THE VEHICLE	82214498, 82214498AB
2	RUNNING BOARD STEP	410088	1	88 (CURB SIDE), USES 401472 MOUNT KIT (NOT SHOWN IN ILLUSTRATION)	
2	RUNNING BOARD STEP	415098	1	98 (CURB SIDE), USES 401472 MOUNT KIT	
3	RUNNING BOARD STEP BRACKET MOUNTING KIT	401472	1		

ACCESSORIES





BACK-UP CAMERA SYSTEM

ITEM NUMBER	PRODUCT DESCRIPTION	PART NUMBER	QTY NEEDED	ADDITIONAL INFORMATION
1	BACK-UP CAMERA		1	COLOR, CMOS, IR - 9-LED 140-DEGREE VIEWING ANGLE
2	REARVIEW MIRROR	VOM73MM	1	W/ BACK-UP CAMERA MONITOR, INCLUDES CABLE AND BRACKET, ADAPTER 32000017 NOT INCLUDED
3	REARVIEW MIRROR MOUNT KIT	PSVCVOM73MM	1	INCLUDES STALK , WIRING HARNESS FOR MONITOR, AND MOUNTING HARDWARE
4	MIRROR MOUNT BRACKET	32000017	1	ADAPTER BRACKET TO ACCEPT VOM73MM
5	CAMERA TO MONITOR CABLE	16516300CX034	1	34' LENGTH



